# **UNITED STATES SECURITIES AND EXCHANGE COMMISSION**

Washington, D.C. 20549

# **FORM 10-0**

QUARTERLY REPORT PURSUANT TO SECTION 13 OR 15(d) OF THE SECURITIES EXCHANGE ACT OF 1934

For the quarterly period ended June 30, 2020

#### OR

□ TRANSITION REPORT PURSUANT TO SECTION 13 OR 15(d) OF THE SECURITIES EXCHANGE ACT OF 1934

For the transition period from \_\_\_\_\_\_ to \_

Commission file number: 001-38855

# Nasdaq, Inc.

(Exact name of registrant as specified in its charter)

Delaware

(State or Other Jurisdiction of Incorporation or Organization)

(I.R.S. Employer Identification No.)

151 W. 42nd Street, New York, New York 10036

(Address of Principal Executive Offices) (Zip Code)

Registrant's telephone number, including area code: +1 212 401 8700

**No Changes** 

#### (Former name, former address and former fiscal year, if changed since last report)

Securities registered pursuant to Section 12(b) of the Act:

Title of each class	Title of each class Trading Symbol(s)				
Common Stock, \$0.01 par value per share	NDAQ	The Nasdaq Stock Market			
0.875% Senior Notes due 2030	NDAQ30	The Nasdaq Stock Market			
1.75% Senior Notes due 2029	NDAQ29	The Nasdaq Stock Market			
1.75% Senior Notes due 2023	NDAQ23	The Nasdaq Stock Market			

Indicate by check mark whether the registrant (1) has filed all reports required to be filed by Section 13 or 15(d) of the Securities Exchange Act of 1934 during the preceding 12 months (or for such shorter period that the registrant was required to file such reports), and (2) has been subject to such filing requirements for the past 90 days. Yes 🗵 No 🗆

Indicate by check mark whether the registrant has submitted electronically every Interactive Data File required to be submitted pursuant to Rule 405 of Regulation S-T (§232.405 of this chapter) during the preceding 12 months (or for such shorter period that the registrant was required to submit such files). Yes 🗷 No 🗆

Indicate by check mark whether the registrant is a large accelerated filer, an accelerated filer, a non-accelerated filer, a smaller reporting company, or an emerging growth company. See the definitions of "large accelerated filer," "accelerated filer," "smaller reporting company" and "emerging growth company" in Rule 12b-2 of the Exchange Act.

Large accelerated filer	X	Accelerated filer	
Non-accelerated filer		Smaller reporting company	
Emerging growth company			

If an emerging growth company, indicate by check mark if the registrant has elected not to use the extended transition period for complying with any new or revised financial accounting standards provided pursuant to Section 13(a) of the Exchange Act.  $\Box$ 

Indicate by check mark whether the registrant is a shell company (as defined in Rule 12b-2 of the Exchange Act). Yes  $\Box$  No 🗷

Indicate the number of shares outstanding of each of the issuer's classes of common stock, as of the latest practicable date.

Class

Outstanding at July 28, 2020 164,258,414 shares

Common Stock, \$0.01 par value per share

52-1165937

Part I. F	INANCIAL INFORMATION	Page
Item 1.	Financial Statements	<u>2</u>
	Condensed Consolidated Balance Sheets - June 30, 2020 (unaudited) and December 31, 2019	<u>2</u>
	Condensed Consolidated Statements of Income - Three and Six Months Ended June 30, 2020 and 2019 (unaudited)	<u>3</u>
	Condensed Consolidated Statements of Comprehensive Income - Three and Six Months Ended June 30, 2020 and 2019 (unaudited)	<u>4</u>
	Condensed Consolidated Statements of Changes in Stockholders' Equity - Three and Six Months Ended June 30, 2020 and 2019 (unaudited)	<u>5</u>
	Condensed Consolidated Statements of Cash Flows - Six Months Ended June 30, 2020 and 2019 (unaudited)	<u>6</u>
	Notes to Condensed Consolidated Financial Statements (unaudited)	<u>7</u>
Item 2.	Management's Discussion and Analysis of Financial Condition and Results of Operations	<u>33</u>
Item 3.	Quantitative and Qualitative Disclosures About Market Risk	<u>51</u>
Item 4.	Controls and Procedures	<u>54</u>
Part II. (	OTHER INFORMATION	
Item 1.	Legal Proceedings	<u>54</u>
Item 1A.	Risk Factors	<u>54</u>
Item 2.	Unregistered Sales of Equity Securities and Use of Proceeds	<u>55</u>
Item 3.	Defaults Upon Senior Securities	<u>56</u>
Item 4.	Mine Safety Disclosures	<u>56</u>
Item 5.	Other Information	<u>56</u>
Item 6.	Exhibits	<u>56</u>
<u>SIGNAT</u>	<u>URES</u>	<u>57</u>

#### About this Form 10-Q

Throughout this Form 10-Q, unless otherwise specified:

- "Nasdaq," "we," "us" and "our" refer to Nasdaq, Inc.
- "Nasdaq Baltic" refers to collectively, Nasdaq Tallinn AS, Nasdaq Riga, AS, and AB Nasdaq Vilnius.
- "Nasdaq BX" refers to the cash equity exchange operated by Nasdaq BX, Inc.
- "Nasdaq BX Options" refers to the options exchange operated by Nasdaq BX, Inc.
- "Nasdaq Clearing" refers to the clearing operations conducted by Nasdaq Clearing AB.
- "Nasdaq CXC" and "Nasdaq CX2" refer to the Canadian cash equity trading books operated by Nasdaq CXC Limited.
- "Nasdaq First North" refers to our alternative marketplaces for smaller companies and growth companies in the Nordic and Baltic regions.
- "Nasdaq GEMX" refers to the options exchange operated by Nasdaq GEMX, LLC.
- "Nasdaq ISE" refers to the options exchange operated by Nasdaq ISE, LLC.
- "Nasdaq MRX" refers to the options exchange operated by Nasdaq MRX, LLC.
- "Nasdaq Nordic" refers to collectively, Nasdaq Clearing AB, Nasdaq Stockholm AB, Nasdaq Copenhagen A/S, Nasdaq Helsinki Ltd, and Nasdaq Iceland hf.
- "Nasdaq PHLX" refers to the options exchange operated by Nasdaq PHLX LLC.
- "Nasdaq PSX" refers to the cash equity exchange operated by Nasdaq PHLX LLC.
- "The Nasdaq Options Market" refers to the options exchange operated by The Nasdaq Stock Market LLC.
- "The Nasdaq Stock Market" refers to the cash equity exchange and listing venue operated by The Nasdaq Stock Market LLC.

\* \* \* \* \* \*

Nasdaq also provides as a tool for the reader the following list of abbreviations and acronyms that are used throughout this Quarterly Report on Form 10-Q.

401(k) Plan:	Voluntary	Defined	Contribution	Savings Plan

- 2017 Credit Facility: \$1 billion senior unsecured revolving credit facility, which matures on April 25, 2022
- 2021 Notes: €600 million aggregate principal amount of 3.875% senior unsecured notes due June 7, 2021, repaid in full and terminated in March 2020
- 2023 Notes: €600 million aggregate principal amount of 1.75% senior unsecured notes due May 19, 2023
- 2024 Notes: \$500 million aggregate principal amount of 4.25% senior unsecured notes due June 1, 2024
- 2026 Notes: \$500 million aggregate principal amount of 3.85% senior unsecured notes due June 30, 2026
- 2029 Notes: €600 million aggregate principal amount of 1.75% senior unsecured notes due March 28, 2029
- 2030 Notes: €600 million aggregate principal amount of 0.875% senior unsecured notes due February 13, 2030
- 2050 Notes: \$500 million aggregate principal amount of 3.25% senior unsecured notes due April 28, 2050
- ASU: Accounting Standards Update

ASU 2016-13: Measurement of Credit Losses on Financial Instruments

AUM: Assets Under Management

CCP: Central Counterparty

EMIR: European Market Infrastructure Regulation

Equity Plan: Nasdaq Equity Incentive Plan

ESPP: Nasdaq Employee Stock Purchase Plan

ETF: Exchange Traded Fund

ETP: Exchange Traded Product

Exchange Act: Securities Exchange Act of 1934, as amended

FASB: Financial Accounting Standards Board

FICC: Fixed Income and Commodities Trading and Clearing

FINRA: Financial Industry Regulatory Authority

IPO: Initial Public Offering

LIBOR: London Interbank Offered Rate

NFF: Nasdaq Financial Framework; Nasdaq's end-to-end technology solutions for market infrastructure operators, buy-side firms, sell-side firms and other non-financial markets

NFX: Nasdaq Futures, Inc.

NPM: The NASDAQ Private Market, LLC

NSCC: National Securities Clearing Corporation	SERP: Supplemental Executive Retirement Plan
OCC: The Options Clearing Corporation	SFSA: Swedish Financial Supervisory Authority
OTC: Over-the-Counter	S&P: Standard & Poor's
PSU: Performance Share Unit	S&P 500: S&P 500 Stock Index
SaaS: Software as a Service	TSR: Total Shareholder Return
SEC: U.S. Securities and Exchange Commission	U.S. GAAP: U.S. Generally Accepted Accounting Principles

\* \* \* \* \* \*

NASDAQ, the NASDAQ logos, and other brand, service or product names or marks referred to in this report are trademarks or service marks, registered or otherwise, of Nasdaq, Inc. and/or its subsidiaries. FINRA and TRADE REPORTING FACILITY are registered trademarks of FINRA.

\* \* \* \* \* \*

This Quarterly Report on Form 10-Q includes market share and industry data that we obtained from industry publications and surveys, reports of governmental agencies and internal company surveys. Industry publications and surveys generally state that the information they contain has been obtained from sources believed to be reliable, but we cannot assure you that this information is accurate or complete. We have not independently verified any of the data from third-party sources nor have we ascertained the underlying economic assumptions relied upon therein. Statements as to our market position are based on the most currently available market data. For market comparison purposes, The Nasdaq Stock Market data in this Quarterly Report on Form 10-Q for IPOs is based on data generated internally by us; therefore, the data may not be comparable to other publiclyavailable IPO data. Data in this Quarterly Report on Form 10-Q for new listings of equity securities on The Nasdag Stock Market is based on data generated internally by us, which includes issuers that switched from other listing venues, closed-end funds and ETPs. Data in this Quarterly Report on Form 10-Q for IPOs and new listings of equity securities on the Nasdaq Nordic and Nasdaq Baltic exchanges and Nasdaq First North also is based on data generated internally by us. IPOs and new listings data is presented as of period end. While we are not aware of any misstatements regarding industry data presented herein, our estimates involve risks and uncertainties and are subject to change based on various factors. We refer you to the "Risk Factors" section in this Quarterly Report on Form 10-Q for the quarter ended June 30, 2020, the "Risk Factors" section in our Quarterly Report on Form 10-Q for the quarter ended March 31, 2020, and the "Risk Factors" section in our most recent Form 10-K.

\* \* \* \* \* \*

Nasdaq intends to use its website, ir.nasdaq.com, as a means for disclosing material non-public information and for complying with SEC Regulation FD and other disclosure obligations.

#### **Forward-Looking Statements**

The SEC encourages companies to disclose forward-looking information so that investors can better understand a company's future prospects and make informed investment decisions. This Quarterly Report on Form 10-Q contains these types of statements. Words such as "may," "will," "could," "should," "anticipates," "envisions," "estimates," "expects," "projects," "intends," "plans," "believes" and words or terms of similar substance used in connection with any discussion of future expectations as to industry and regulatory developments or business initiatives and strategies, future operating results or financial performance, and other future developments are intended to identify forward-looking statements. These include, among others, statements relating to:

- our strategic direction;
- the integration of acquired businesses, including accounting decisions relating thereto;
- the scope, nature or impact of acquisitions, divestitures, investments, joint ventures or other transactional activities;
- the effective dates for, and expected benefits of, ongoing initiatives, including transactional activities and other strategic, restructuring, technology, de-leveraging and capital return initiatives;
- our products, order backlog and services;
- the impact of pricing changes;
- *tax matters;*
- *the cost and availability of liquidity and capital;*
- any litigation, or any regulatory or government investigation or action, to which we are or could become a party or which may affect us; and
- the potential impact of the COVID-19 pandemic and the response of governments and other third parties on our business, operations, results of operations, financial condition, workforce or the operations or decisions of our customers, suppliers or business partners.

Forward-looking statements involve risks and uncertainties. Factors that could cause actual results to differ materially from those contemplated by the forward-looking statements include, among others, the following:

- our operating results may be lower than expected;
- our ability to successfully integrate acquired businesses or divest sold businesses or assets, including the fact that any integration or transition may be more difficult, time consuming or costly than expected, and we may be unable to realize synergies from business combinations, acquisitions, divestitures or other transactional activities;
- loss of significant trading and clearing volumes or values, fees, market share, listed companies, market data customers or other customers;
- our ability to develop and grow our non-trading businesses, including our technology and analytics offerings;
- our ability to keep up with rapid technological advances and adequately address cybersecurity risks;
- economic, political and market conditions and fluctuations, including interest rate and foreign currency risk, inherent in U.S. and international operations;
- the performance and reliability of our technology and technology of third parties on which we rely;
- any significant error in our operational processes;
- our ability to continue to generate cash and manage our indebtedness; and
- adverse changes that may occur in the litigation or regulatory areas, or in the securities markets generally, or increased regulatory oversight domestically or internationally.

Most of these factors are difficult to predict accurately and are generally beyond our control. You should consider the uncertainty and any risk related to forward-looking statements that we make. These risk factors are discussed under the caption "Part II. Item 1A. Risk Factors," in this Quarterly Report on Form 10-Q for the quarter ended June 30, 2020, the "Risk Factors" section in our Quarterly Report on Form 10-Q for the quarter ended March 31, 2020, and more fully described in the "Risk Factors" section in our most recent Form 10-K. You are cautioned not to place undue reliance on these forward-looking statements, which speak only as of the date of this report. You should carefully read this entire Quarterly Report on Form 10-Q, including "Part I. Item 2. Management's Discussion and Analysis of Financial Condition and Results of Operations" and the condensed consolidated financial statements and the related notes. Except as required by the federal securities laws, we undertake no obligation to update any forward-looking statement, release publicly any revisions to any forward-looking statements or report the occurrence of unanticipated events. For any forward-looking statements contained in any document, we claim the protection of the safe harbor for forward-looking statements contained in the Private Securities Litigation Reform Act of 1995.

# PART I - FINANCIAL INFORMATION Item 1. Financial Statements. Nasdaq, Inc. Condensed Consolidated Balance Sheets (in millions, except share and par value amounts)

		une 30, 2020 unaudited)	Dece	ember 31, 2019
Assets				
Current assets:	<b>.</b>		<b>.</b>	
Cash and cash equivalents	\$	711	\$	332
Restricted cash		30		30
Financial investments		206		291
Receivables, net		523		422
Default funds and margin deposits		3,098		2,996
Other current assets		148		219
Total current assets		4,716		4,290
Property and equipment, net		396		384
Goodwill		6,488		6,366
Intangible assets, net		2,215		2,249
Operating lease assets		405		346
Other non-current assets		339	+	289
Total assets	\$	14,559	\$	13,924
Current liabilities:	¢	120	¢	140
Accounts payable and accrued expenses	\$	129	\$	148
Section 31 fees payable to SEC		318		132
Accrued personnel costs		149		188
Deferred revenue		351		211
Other current liabilities		204		161
Default funds and margin deposits Short-term debt		3,098		2,996
		4 2 4 0		391
Total current liabilities		4,249		4,227
Long-term debt		3,482 506		2,996 552
Deferred tax liabilities, net				
Operating lease liabilities Other non-current liabilities		403		331 179
Total liabilities		162		
		8,802		8,285
Commitments and contingencies Equity				
Nasdaq stockholders' equity:				
Common stock, \$0.01 par value, 300,000,000 shares authorized, shares issued: 170,521,938 at June 30, 2020 and 171,075,011 at December 31, 2019; shares outstanding: 164,248,600 at June 30, 2020 and 165,094,440 at December 31, 2019		2		2
Additional paid-in capital		2,533		2,632
Common stock in treasury, at cost: 6,273,338 shares at June 30, 2020 and 5,980,571 shares at December 31, 2019		(367)		(336
Accumulated other comprehensive loss		(1,715)		(1,686
Retained earnings		5,301		5,027
Total Nasdag stockholders' equity		5,754		5,639
Noncontrolling interests				5,057
		3		
Total equity		5,757		5,639
Total liabilities and equity	\$	14,559	\$	13,924

# Nasdaq, Inc. Condensed Consolidated Statements of Income (Unaudited) (in millions, except per share amounts)

	T	hree Months	Ended	June 30,	Si	Six Months Ended		l June 30,	
		2020		2019		2020		2019	
Revenues:									
Market Services	\$	975	\$	665	\$	1,908	\$	1,304	
Corporate Services		126		123		254		243	
Information Services		213		194		424		387	
Market Technology		84		79		165		156	
Other revenues								10	
Total revenues		1,398		1,061		2,751		2,100	
Transaction-based expenses:									
Transaction rebates		(530)		(331)		(1,009)		(661)	
Brokerage, clearance and exchange fees		(169)		(107)		(342)		(182)	
Revenues less transaction-based expenses		699		623		1,400		1,257	
Operating expenses:									
Compensation and benefits		189		169		384		344	
Professional and contract services		31		30		58		68	
Computer operations and data communications		35		33		70		65	
Occupancy		26		24		51		48	
General, administrative and other		25		40		86		56	
Marketing and advertising		4		10		14		20	
Depreciation and amortization		50		48		98		96	
Regulatory		7		8		14		15	
Merger and strategic initiatives		4		5		10		14	
Restructuring charges		13				25		_	
Total operating expenses		384		367		810		726	
Operating income		315		256		590		531	
Interest income		1		3		3		6	
Interest expense		(26)		(31)		(52)		(68)	
Net gain on divestiture of business		_						27	
Other income				1		5		1	
Net income from unconsolidated investees		26		10		43		55	
Income before income taxes		316		239		589		552	
Income tax provision		75		65		145		131	
Net income attributable to Nasdaq	\$	241	\$	174	\$	444	\$	421	
Per share information:									
Basic earnings per share	\$	1.47	\$	1.05	\$	2.70	\$	2.54	
Diluted earnings per share	\$	1.45	\$	1.04	\$	2.67	\$	2.52	
Cash dividends declared per common share	\$	0.49	\$	0.47	\$	0.96	\$	0.91	

# Nasdaq, Inc. Condensed Consolidated Statements of Comprehensive Income (Unaudited) (in millions)

	Three Months Ended June 30,					x Months E	Ended June 30,		
	2	2020		2019		020		2019	
Net income	\$	241	\$	174	\$	444	\$	421	
Other comprehensive income (loss):									
Foreign currency translation gains (losses)		184		(29)		(31)		(135)	
Income tax benefit (expense) <sup>(1)</sup>		10		8		2		(1)	
Foreign currency translation, net		194		(21)		(29)		(136)	
	-		+				-		
Comprehensive income attributable to Nasdaq	\$	435	\$	153	\$	415	\$	285	

<sup>(1)</sup> Primarily relates to the tax effect of unrealized gains and losses on Euro denominated notes.

# Nasdaq, Inc. Condensed Consolidated Statements of Changes in Stockholders' Equity (Unaudited) (in millions)

	Three Months Ended June 30,					Six Months Ended June 30,						
	202	20	2	019	20	20	2019	,				
	Shares	<u>\$</u>	Shares	<u>\$</u>	Shares	<u>\$</u>	Shares	<u>\$</u>				
Common stock	164	2	166	2	165	2	165	2				
Additional paid-in capital												
Beginning balance		2,527		2,732		2,632		2,716				
Share repurchase program	—	(30)	(1)	(50)	(2)	(152)	(1)	(50)				
Share-based compensation	—	23	_	20	1	40	1	36				
Stock option exercises, net	—	1		1	—	1	—	1				
Other issuances of common stock, net	_	12	_	10		12		10				
Ending balance		2,533		2,713		2,533		2,713				
Common stock in treasury, at cost												
Beginning balance		(364)		(327)		(336)		(297)				
Other employee stock activity		(3)	_		—	(31)		(30)				
Ending balance		(367)		(327)	_	(367)		(327)				
Accumulated other comprehensive loss												
Beginning balance		(1,909)		(1,645)		(1,686)		(1,530)				
Other comprehensive loss		194		(21)		(29)		(136)				
Ending balance		(1,715)		(1,666)	_	(1,715)		(1,666)				
Retained earnings												
Beginning balance		5,140		4,732		5,027		4,558				
Impact of adoption of ASU 2016-13						(12)		_				
Net income		241		174		444		421				
Cash dividends declared per common share		(80)		(77)		(158)		(150)				
Ending balance		5,301		4,829		5,301		4,829				
Total Nasdaq stockholders' equity		5,754		5,551		5,754		5,551				
xy / H <sup>1</sup> / /												
Noncontrolling interests												
Beginning balance		2		_				_				
Net activity related to noncontrolling interests	_	1				3						
Ending balance		3				3		_				
Total Equity	164	5 5,757	165	\$ 5,551	164 \$	5,757	165 \$	5,551				

# Nasdaq, Inc. Condensed Consolidated Statements of Cash Flows (Unaudited) (in millions)

	 Six Months E	nded J	ded June 30,		
	 2020		2019		
Cash flows from operating activities:					
Net income	\$ 444	\$	42		
Adjustments to reconcile net income to net cash provided by operating activities:					
Depreciation and amortization	98		9		
Share-based compensation	40		3		
Deferred income taxes	(3)		(		
Extinguishment of debt	36		1		
Net gain on divestiture of business	_		(2		
Net income from unconsolidated investees	(43)		(5		
Other reconciling items included in net income	13		,		
Net change in operating assets and liabilities, net of effects of divestiture and acquisitions:					
Receivables, net	(127)		(2		
Other assets	10		(18		
Accounts payable and accrued expenses	(30)		(3		
Section 31 fees payable to SEC	186		6		
Accrued personnel costs	(39)		(7		
Deferred revenue	130		11		
Other liabilities	 106		18		
Net cash provided by operating activities	821		52		
Cash flows from investing activities:					
Purchases of securities	(149)		(31		
Proceeds from sales and redemptions of securities	234		30		
Proceeds from divestiture of business	—		10		
Acquisition of businesses, net of cash and cash equivalents acquired	(157)		(19		
Purchases of property and equipment	(68)		(6		
Other investing activities	 (5)		(1		
Net cash used in investing activities	(145)		(16		
Cash flows from financing activities:	 		,		
Proceeds from (repayments of) commercial paper, net	(391)		19		
Repayments of borrowings under our credit commitment and debt obligations	(1,470)		(1,21		
Payment of debt extinguishment cost	(36)		(1		
Proceeds from issuances of long-term debt, net of issuance costs and utilization of credit commitment	1,928		68		
Repurchases of common stock	(152)		(5		
Dividends paid	(152)		(15		
Proceeds received from employee stock activity and other issuances	13		1		
	-				
Payments related to employee shares withheld for taxes	(31)		(3		
Other financing activities	 		-		
Net cash used in financing activities	 (294)		(57		
Effect of exchange rate changes on cash and cash equivalents and restricted cash	 (3)		(1		
Net increase (decrease) in cash and cash equivalents and restricted cash	379		(22		
Cash and cash equivalents and restricted cash at beginning of period	 362		58		
Cash and cash equivalents and restricted cash at end of period	\$ 741	\$	36		
Supplemental Disclosure Cash Flow Information					
Cash paid for:					
Interest	\$ 69	\$	8		
Income taxes, net of refund	\$ 80	\$	12		

#### Nasdaq, Inc.

# Notes to Condensed Consolidated Financial Statements (Unaudited)

# 1. Organization and Nature of Operations

Nasdaq is a global technology company serving the capital markets and other industries. Our diverse offerings of data, analytics, software and services enables clients to optimize and execute their business vision with confidence.

We manage, operate and provide our products and services in four business segments: Market Services, Corporate Services, Information Services and Market Technology.

# **Market Services**

Our Market Services segment includes our Equity Derivative Trading and Clearing, Cash Equity Trading, FICC and Trade Management Services businesses. We operate multiple exchanges and other marketplace facilities across several asset classes, including derivatives, commodities, cash equity, debt, structured products and ETPs. In addition, in some countries where we operate exchanges, we also provide broker services, clearing, settlement and central depository services. In November 2019, we sold NFX's futures exchange business to a third party which acquired the core assets of NFX, including the portfolio of open interest in NFX contracts. As of June 30, 2020, all open interest has been migrated to other exchanges. Also, in January 2020, management commenced an orderly wind-down of our Nordic broker services operations business. We expect this wind-down to continue through the second quarter of 2021.

Our transaction-based platforms provide market participants with the ability to access, process, display and integrate orders and quotes. The platforms allow the routing and execution of buy and sell orders as well as the reporting of transactions, providing fee-based revenues.

In the U.S., we operate six electronic options exchanges and three cash equity exchanges. The Nasdaq Stock Market, the largest of our cash equities exchanges, is the largest single venue of liquidity for trading U.S.-listed cash equities. We also operate an electronic platform for trading of U.S. Treasuries and a Canadian exchange for the trading of certain Canadian-listed securities.

In Europe, we operate exchanges in Stockholm (Sweden), Copenhagen (Denmark), Helsinki (Finland), and Reykjavik (Iceland), as well as the clearing operations of Nasdaq Clearing, as Nasdaq Nordic. We also operate exchanges in Tallinn (Estonia), Riga (Latvia) and Vilnius (Lithuania) as Nasdaq Baltic. Collectively, Nasdaq Nordic and Nasdaq Baltic offer trading in cash equities, depository receipts, warrants, convertibles, rights, fund units and ETFs, as well as trading and clearing of derivatives and clearing of resale and repurchase agreements.

Nasdaq Commodities is the brand name for Nasdaq's European commodity-related products and services. Nasdaq Commodities' offerings include derivatives in power, natural

gas and carbon emission markets, seafood, electricity certificates and clearing services. These products are listed on Nasdaq Oslo ASA, except for seafood, which is listed on Fishpool, a third party platform.

Through our Trade Management Services business, we provide market participants with a wide variety of alternatives for connecting to and accessing our markets via a number of different protocols used for quoting, order entry, trade reporting, and connectivity to various data feeds. We also provide co-location services to market participants, whereby we offer firms cabinet space and power to house their own equipment and servers within our data centers. Additionally, we offer a number of wireless connectivity routes between select data centers using millimeter wave and microwave technology. Our broker services operations business primarily offers technology and customized securities administration solutions to financial participants in the Nordic market.

# **Corporate Services**

Our Corporate Services segment includes our Listing Services and Corporate Solutions businesses. These businesses deliver critical capital market and governance solutions across the lifecycle of public and private companies.

Our Listing Services business includes our U.S. and European Listing Services businesses. We operate a variety of listing platforms around the world to provide multiple global capital raising solutions for private and public companies. Our main listing markets are The Nasdaq Stock Market and the Nasdaq Nordic and Nasdaq Baltic exchanges. Through Nasdaq First North, our Nordic and Baltic operations also offer alternative marketplaces for smaller companies and growth companies. Our Listing Services business also includes NPM, which provides liquidity solutions for private companies and private funds.

We continue to grow our U.S. Corporate Bond exchange for the listing and trading of corporate bonds. This exchange operates pursuant to The Nasdaq Stock Market exchange license and is powered by NFF. We also continue to grow the Nasdaq Sustainable Bond Network, a platform for increased transparency in the global sustainable bond markets.

As of June 30, 2020, there were 3,156 total listings on The Nasdaq Stock Market, including 410 ETPs. The combined market capitalization was approximately \$16.8 trillion. In Europe, the Nasdaq Nordic and Nasdaq Baltic exchanges, together with Nasdaq First North, were home to 1,042 listed companies with a combined market capitalization of approximately \$1.6 trillion.

Our Corporate Solutions business includes our Investor Relations Intelligence and Governance Solutions businesses, which serve both public and private companies and organizations. Our public company clients can be companies listed on our exchanges or other U.S. and global exchanges. We help organizations enhance their ability to understand and expand their global shareholder base and improve corporate governance through our suite of advanced technology, analytics, and consultative services. We provide clients with counsel on a range of governance and sustainability-related issues. Our acquisition of OneReport in February 2020 broadens our environmental, social and governance, or ESG, offerings, which also include our ESG Advisory service and our board assessment and collaboration technology.

#### **Information Services**

Our Information Services segment includes our Market Data, Index and Investment Data & Analytics businesses.

Our Market Data business sells and distributes historical and real-time market data to the sell-side, the buy-side, retail online brokers, proprietary trading shops, other venues, internet portals and data distributors. Our market data products enhance transparency of market activity within our exchanges and provide critical information to professional and non-professional investors globally.

Our Index business develops and licenses Nasdaq-branded indexes, associated derivatives, and financial products and sells and distributes historical and real-time index data. As of June 30, 2020, we had 323 ETPs licensed to Nasdaq's indexes which had \$272 billion in AUM.

Our Investment Data & Analytics business is a leading content and analytics cloud-based solutions provider used by asset managers, investment consultants and asset owners to help facilitate better investment decisions. In March 2020, we acquired Solovis, which offers multi-asset class, public and private market portfolio management, analytics, and reporting tools used by institutional investors and consultants.

# **Market Technology**

Powering over 100 market infrastructure operators in more than 50 countries, our Market Technology segment is a leading global technology solutions provider and partner to exchanges, clearing organizations, central securities depositories, regulators, banks, brokers, buy-side firms and corporate businesses. Our Market Technology business is the sales channel for our complete global offering to other marketplaces. Our solutions can handle a wide array of assets, including but not limited to cash equities, equity derivatives, currencies, various interest-bearing securities, commodities, energy products and digital currencies. Our solutions can also be used in the creation of new asset classes, and non-capital markets customers, including those in insurance liabilities securitization, cryptocurrencies and sports wagering.

Nasdaq's market technology is utilized by leading markets in the U.S., Europe and Asia as well as emerging markets in the Middle East, Latin America, and Africa. Additionally, more than 160 market participants leverage our surveillance technology globally to manage their integrity obligations and assist them in complying with market rules, regulations and internal market surveillance policies.

#### 2. Basis of Presentation and Principles of Consolidation

The condensed consolidated financial statements are prepared in accordance with U.S. GAAP and include the accounts of Nasdaq, its wholly-owned subsidiaries and other entities in which Nasdaq has a controlling financial interest. When we do not have a controlling interest in an entity but exercise significant influence over the entity's operating and financial policies, such investment is accounted for under the equity method of accounting. We recognize our share of earnings or losses of an equity method investee based on our ownership percentage. See "Equity Method Investments," of Note 6, "Investments," for further discussion of our equity method investments.

The accompanying condensed consolidated financial statements reflect all adjustments which are, in the opinion of management, necessary for a fair statement of the results. These adjustments are of a normal recurring nature. All significant intercompany accounts and transactions have been eliminated in consolidation.

As permitted under U.S. GAAP, certain footnotes or other financial information can be condensed or omitted in the interim condensed consolidated financial statements. The information included in this Quarterly Report on Form 10-Q should be read in conjunction with the consolidated financial statements and accompanying notes included in Nasdaq's Form 10-K. The year-end condensed balance sheet data was derived from the audited financial statements, but does not include all disclosures required by U.S. GAAP.

Certain prior year amounts have been reclassified to conform to the current year presentation.

# Accounting Estimates

In preparing our condensed consolidated financial statements, we make assumptions, judgments and estimates that can have a significant impact on our revenue, operating income and net income, as well as on the value of certain assets and liabilities in our condensed consolidated balance sheets. At least quarterly, we evaluate our assumptions, judgments and estimates, and make changes as deemed necessary.

Nasdaq considered the impact of COVID-19 on the assumptions and estimates used in evaluating our assets and liabilities, including but not limited to our goodwill, intangible assets, equity method investments, equity securities and allowance for losses on accounts receivable. We determined that there were no material adverse impacts on our results of operations and financial position for the three and six months ended June 30, 2020. In addition, there were no material impairment charges recorded for the three and six months ended June 30, 2020. These estimates may change as new events occur and additional information is obtained. Actual results could differ from these estimates under different assumptions or conditions.

#### Recently Adopted Accounting Standard

In June 2016, the FASB issued ASU 2016-13, "Measurement of Credit Losses on Financial Instruments." This standard changes the impairment model for certain financial instruments. The new model is a forward looking expected loss model and applies to financial assets subject to credit losses and measured at amortized cost and certain off-balance sheet credit exposures. This includes loans, held-to-maturity debt securities, loan commitments, financial guarantees and trade receivables. For available-for-sale debt securities with unrealized losses, credit losses are measured in a manner similar to previous accounting, except that the losses are recognized as allowances rather than reductions in the amortized cost of the securities.

We adopted this standard on January 1, 2020 using the modified retrospective transition method. We recorded a \$12 million non-cash cumulative effect adjustment to retained earnings on our opening Condensed Consolidated Balance Sheets as of January 1, 2020.

The comparative information has not been restated and continues to be reported under the accounting standards in effect for those periods. We expect the impact of the adoption of the new standard to be immaterial to our net income on an on-going basis.

At the date of adoption, the adjustment impacted by the standard related primarily to an adjustment to trade receivables. We took into consideration all financial instruments held at the date of adoption which were impacted by the standard, including reverse repurchase agreements and commercial paper, and estimated the risk of loss to be immaterial. Therefore, no adjustment was recorded for these instruments.

In accordance with the new standard, Nasdaq must recognize an allowance when a receivable or contract asset is established, regardless of whether there has been an incurred loss. Our receivables are concentrated with our member firms, market data distributors, listed companies and corporate solutions and market technology customers.

In order to assess the appropriate allowance as of January 1, 2020, we disaggregated our trade receivables by business unit and the aging of receivables. We concluded that historical loss information is a reasonable starting point on which to determine expected credit losses for trade receivables held at the date of adoption as the composition of our trade receivables at adoption of the standard is materially consistent with that used in developing the historical loss percentages for each business unit. In order to incorporate our expectation of credit losses over the life of our receivables, we considered corporate default rate averages over an extended period as compared to the period covered by our historical loss data and included an adjustment to historical loss percentages for current conditions and expected future conditions at the date of adoption.

The allowance for losses is reviewed monthly and adjustments may be required if economic conditions at the measurement date reflect stronger or weaker economic performance than the historical data implies. If circumstances change (i.e., higher than expected defaults or an unexpected material adverse change in a major customer's ability to pay), our estimates of recoverability could be reduced by a material amount. When we deem all or a portion of a receivable uncollectible the allowance for losses is reduced by the amount being written off. Any change in the allowance is included in general, administrative and other expense in the Condensed Consolidated Statements of Income.

Receivables are shown net of the allowance for losses. The total allowance netted against receivables in the Condensed Consolidated Balance Sheets was \$20 million as of June 30, 2020 and \$9 million as of December 31, 2019.

# Subsequent Events

There have been no subsequent events through the issuance date of this Quarterly Report on Form 10-Q that would require disclosure in, or adjustment to, the condensed consolidated financial statements.

# 3. Revenue From Contracts With Customers

# **Disaggregation of Revenue**

The following tables summarize the disaggregation of revenue by major product and service and by segment for the three and six months ended June 30, 2020 and 2019:

	Three Months Ended June 30, 2020									
	Mark	Market Services		Corporate Services		ormation ervices	Market Technology		Conso	lidated
					(in	millions)				
Transaction-based trading and clearing, net	\$	203	\$		\$		\$		\$	203
Trade management services		73								73
Listing services				74						74
Corporate solutions				52						52
Market data						101				101
Index						68				68
Investment data & analytics						44				44
Market technology								84		84
Revenues less transaction-based expenses	\$	276	\$	126	\$	213	\$	84	\$	699

	Three Months Ended June 30, 2019									
	Market Services		Corporate vices Services		Information Services	Market Technology	Co	onsolidated		
					(in millions)					
Transaction-based trading and clearing, net	\$	154	\$		\$ —	\$ -	- \$	154		
Trade management services		73					-	73		
Listing services				74	_	_	-	74		
Corporate solutions				49			-	49		
Market data					100	_	-	100		
Index					55	_	-	55		
Investment data & analytics				_	39	_	-	39		
Market technology						79	)	79		
Revenues less transaction-based expenses	\$	227	\$	123	\$ 194	\$ 79	) \$	623		

For the three months ended June 30, 2020, approximately 71.0% of Market Services revenues were recognized at a point in time and 29.0% were recognized over time. For the three months ended June 30, 2019, approximately 64.0% of Market Services revenues were recognized at a point in time and 36.0% were recognized over time. The increase in Market Services revenues recognized at a point in time for the three months ended June 30, 2020 compared with the same period in 2019 was primarily due to higher U.S. industry trading volumes in our equity derivative trading and clearing business and higher U.S. and European industry trading volumes in our cash equity trading business. Substantially all revenues from the Corporate Services, Information Services and Market Technology segments were recognized over time for the three months ended June 30, 2020 and 2019.

	Six Months Ended June 30, 2020											
	Market Services			Corporate Services	Information Services		Market Technology		Co	nsolidated		
					(i	n millions)						
Transaction-based trading and clearing, net	\$	412	\$	—	\$		\$		\$	412		
Trade management services		145								145		
Listing services				149		_		_		149		
Corporate solutions				105						105		
Market data						198				198		
Index						141				141		
Investment data & analytics						85				85		
Market technology		_				_		165		165		
Revenues less transaction-based expenses	\$	557	\$	254	\$	424	\$	165	\$	1,400		

	Six Months Ended June 30, 2019												
	Market Services			rporate ervices		ormation Services	Market Technology		Other Revenues		Con	solidated	
						(in mi	illions)						
Transaction-based trading and clearing, net	\$	315	\$		\$	—	\$	—	\$	—	\$	315	
Trade management services		146								—		146	
Listing services		_		145						_		145	
Corporate solutions				98				—	—			98	
Market data		—				200				—		200	
Index		—				109		—		—		109	
Investment data & analytics		—				78				—		78	
Market technology		—						156		—		156	
Other revenues										10		10	
Revenues less transaction-based expenses	\$	461	\$	243	\$	387	\$	156	\$	10	\$	1,257	

For the six months ended June 30, 2020, approximately 71.0% of Market Services revenues were recognized at a point in time and 29.0% were recognized over time. For the six months ended June 30, 2019, approximately 65.0% of Market Services revenues were recognized at a point in time and 35.0% were recognized over time. The increase in Market Services revenues recognized at a point in time for the six months ended 2020 compared with the same period in 2019 was primarily due to higher U.S. industry trading volumes in our equity derivative trading and clearing business and higher U.S. and European industry trading volumes in our cash equity trading business. Substantially all revenues from the Corporate Services, Information Services and Market Technology segments were recognized over time for the six months ended 2019.

\* \* \* \* \* \*

#### Contract Balances

Substantially all of our revenues are considered to be revenues from contracts with customers. The related accounts receivable balances are recorded in our Condensed Consolidated Balance Sheets as receivables which are net of allowance for losses of \$20 million as of June 30, 2020 and \$9 million as of December 31, 2019. The changes in the balance between periods were immaterial. We do not have obligations for warranties, returns or refunds to customers.

For the majority of our contracts with customers, except for our market technology and listings services contracts, our performance obligations are short-term in nature and there is no significant variable consideration. We do not have a material amount of revenue recognized from performance obligations that were satisfied in prior periods. We do not provide disclosures about transaction price allocated to unsatisfied performance obligations if contract durations are less than one year. Excluding our market technology contracts, for contract durations that are one-year or greater, materially all of the transaction price allocated to unsatisfied performance obligations is included in deferred revenue. For our market technology contracts, the portion of transaction price allocated to unsatisfied performance obligations is shown in the table below. Deferred revenue primarily represents our contract liabilities related to our fees for annual and initial listings, market technology, corporate solutions and information services contracts. Deferred revenue is the only significant contract asset or liability as of June 30, 2020. See Note 7, "Deferred Revenue," for our discussion on deferred revenue balances, activity, and expected timing of recognition.

allocated to unsatisfied performance obligations that are not included in deferred revenue other than for our market technology contracts.

Transaction Price Allocated to Remaining Performance Obligations

As stated above, for contract durations that are one-year or greater, we do not have a material portion of transaction price

\* \* \* \* \* \*

For our market technology contracts, the following table summarizes the amount of the transaction price allocated to performance obligations that are unsatisfied as of June 30, 2020:

	(in millions)			
$2020^{(1)}$	\$	160		
2021		269		
2022		138		
2023		75		
2024		55		
2025 and thereafter		107		
Total	\$	804		

<sup>(1)</sup> Represents performance obligations to be recognized over the remaining six months of 2020.

Market technology deferred revenue, as discussed in Note 7, "Deferred Revenue," represents consideration received that is yet to be recognized as revenue for unsatisfied performance obligations.

# 4. Acquisitions and Divestiture

The financial results of the below transactions are included in our condensed consolidated financial statements from the date of each acquisition or divestiture.

# 2020 Acquisition

# Acquisition of Solovis

In March 2020, we acquired Solovis, Inc., which offers multi-asset class, public and private market portfolio management, analytics, and reporting tools used by institutional investors and consultants. Solovis is part of our Information Services segment.

# 2019 Acquisition and Divestiture

# 2019 Divestiture

# Divestiture of BWise

In March 2019, we sold our BWise enterprise governance, risk and compliance software platform, which was part of our Corporate Solutions business within our Corporate Services segment, to SAI Global and recognized a pre-tax gain on the sale of \$27 million, net of disposal costs (\$20 million after tax). The pre-tax gain is included in net gain on divestiture of business in the Condensed Consolidated Statements of Income for the six months ended June 30, 2019.

# **2019 Acquisition**

# Acquisition of Cinnober

	Purchase Consideration	1	Total Net Assets Acquired		al Net Deferred Fax Liability	Acquired Intangible Assets	 Goodwill
					 (in millions)		
Cinnober	\$ 2	.19	\$	18	\$ (19)	\$ 74	\$ 146

In January 2019, we acquired Cinnober, a Swedish financial technology provider to brokers, exchanges and clearinghouses worldwide for \$219 million. Cinnober is part of our Market Technology segment.

Nasdaq used cash on hand to fund this acquisition.

The amounts in the table above represent the final allocation of the purchase price. The allocation of the purchase price was subject to revision during the measurement period, a period not to exceed 12 months from the acquisition date. Adjustments to the provisional values, which may include tax and other estimates, during the measurement period are recorded in the reporting period in which the adjustment amounts are determined. In 2019, we recorded a measurement period adjustment of \$4 million which resulted in a decrease to net assets acquired and an increase in goodwill and a measurement period adjustment of \$5 million which resulted in a decrease to acquired intangible assets and an increase in goodwill. These adjustments relate to new information obtained during the period regarding the acquisition date fair values of an acquired equity investment and an acquired customer relationship intangible asset. These adjustments did not result in an impact to our Condensed Consolidated Statements of Income. The allocation of the purchase price for Cinnober was finalized in December 2019.

See "Intangible Assets" below for further discussion of intangible assets acquired in the Cinnober acquisition.

#### Intangible Assets

The following table presents the details of the customer relationships intangible asset at the date of acquisition for Cinnober which was the significant acquired intangible asset for this acquisition. All acquired intangible assets with finite lives are amortized using the straight-line method.

Customer relationships (in millions)	\$ 67
Discount rate used	9.5 %
Estimated average useful life	13 years

# **Customer Relationships**

Customer relationships represent the non-contractual and contractual relationships with customers.

# Methodology

Customer relationships were valued using the income approach, specifically an excess earnings method. The excess earnings method examines the economic returns contributed by the identified tangible and intangible assets of a company, and then isolates the excess return that is attributable to the intangible asset being valued.

# Discount Rate

The discount rate used reflects the amount of risk associated with the hypothetical cash flows for the customer relationships relative to the overall business. In developing a discount rate for the customer relationships, we estimated a weighted-average cost of capital for the overall business and we employed this rate when discounting the cash flows. The resulting discounted cash flows were then tax-effected at the applicable statutory rate.

For our acquisition of Cinnober, a discounted tax amortization benefit was added to the fair value of the assets under the assumption that the customer relationships would be amortized for tax purposes over a period of 5 years.

Estimated Useful Life

We estimate the useful life based on the historical behavior of the customers and a parallel analysis of the customers using the excess earnings method.

#### Pro Forma Results and Acquisition-Related Costs

The condensed consolidated financial statements for the three and six months ended June 30, 2020 and 2019 include the financial results of the above acquisitions from the dates of these acquisitions. Pro forma financial results have not been presented since these acquisitions both individually and in the aggregate were not material to our financial results.

Acquisition-related costs for the transactions described above were expensed as incurred and are included in merger and strategic initiatives expense in the Condensed Consolidated Statements of Income.

# 5. Goodwill and Acquired Intangible Assets

#### Goodwill

The following table presents the changes in goodwill by business segment during the six months ended June 30, 2020:

	 Market Services	 Corporate Services	 Information Services	Market Technology	 Total
			(in millions)		
Balance at December 31, 2019	\$ 3,342	\$ 460	\$ 2,283	\$ 281	\$ 6,366
Goodwill acquired		_	134	—	134
Foreign currency translation adjustment	(7)	 (2)	 2	 (5)	 (12)
Balance at June 30, 2020	\$ 3,335	\$ 458	\$ 2,419	\$ 276	\$ 6,488

The goodwill acquired for Information Services shown above relates to our acquisition of Solovis. See "2020 Acquisition," of Note 4, "Acquisitions and Divestiture," for further discussion of this acquisition.

Goodwill represents the excess of purchase price over the value assigned to the net assets, including identifiable intangible assets, of a business acquired. Goodwill is allocated to our reporting units based on the assignment of the fair values of each reporting unit of the acquired company. We test goodwill for impairment at the reporting unit level annually, or in interim periods if certain events occur indicating that the carrying amount may be impaired, such as changes in the business climate, poor indicators of operating performance or the sale or disposition of a significant portion of a reporting unit. There was no impairment of goodwill for the six months ended June 30, 2020 and 2019; however, events such as extended economic weakness or unexpected significant declines in operating results of any of our reporting units or businesses may result in goodwill impairment charges in the future.

\* \* \* \* \* \*

#### **Acquired Intangible Assets**

The following table presents details of our total acquired intangible assets, both finite- and indefinite-lived:

June 30, 2020							December 31, 2019						
Gross Amount				Ne	t Amount	Gross Amount				Net	Amount		
		(in	millions)					(in millions)					
\$	76	\$	(19)	\$	57	\$	63	\$	(19)	\$	44		
	1,599		(600)		999		1,596		(532)		1,064		
	18		(5)		13		18		(5)		13		
	(173)		84		(89)		(159)		55		(104)		
\$	1,520	\$	(540)	\$	980	\$	1,518	\$	(501)	\$	1,017		
\$	1,257	\$		\$	1,257	\$	1,257	\$		\$	1,257		
	121		—		121		121				121		
	52				52		52				52		
	(195)				(195)		(198)				(198)		
\$	1,235	\$		\$	1,235	\$	1,232	\$		\$	1,232		
\$	2,755	\$	(540)	\$	2,215	\$	2,750	\$	(501)	\$	2,249		
	\$ \$ \$	Amount \$ 76 1,599 18 (173) \$ 1,520 \$ 1,257 121 52 (195) \$ 1,235	Gross Amount         Acct Am           \$         76         \$           1,599         1         \$           1,599         18         \$           (173)         \$         \$           \$         1,520         \$           \$         1,257         \$           \$         1,257         \$           \$         1,257         \$           \$         1,257         \$           \$         1,257         \$           \$         1,257         \$           \$         1,257         \$           \$         1,257         \$           \$         1,257         \$           \$         1,235         \$	Gross Amount         Accumulated Amortization (in millions)           \$ 76         \$ (19)           1,599         (600)           18         (5)           (173)         84           \$ 1,520         \$ (540)           \$         1,257           121            52            (195)            \$ 1,235         \$	Gross Amount         Accumulated Amortization (in millions)         Ne           \$ 76         \$ (19)         \$           1,599         (600)         \$           1,599         (600)         \$           1,599         (600)         \$           1,599         (600)         \$           1,599         (600)         \$           \$ 1,520         \$ (540)         \$           \$ 1,257         \$         \$           \$ 1,257         \$         \$           \$ 1,257         \$         \$           \$ 1,257         \$         \$           \$ 1,257         \$         \$           \$ 1,257         \$         \$           \$ 1,257         \$         \$           \$ 1,257         \$         \$           \$ 1,257         \$         \$           \$ 121         \$         \$           \$ (195)         \$         \$           \$ 1,235         \$         \$	$\begin{tabular}{ c c c c c c c } \hline \hline Gross & Accumulated Amortization & Net Amount (in millions) & \hline & & & \\ \hline & & & & & & & \\ \hline & & & &$	$\begin{tabular}{ c c c c c c c c c c } \hline Gross & Accumulated & Mount & Mount & Mount & (in millions) & Net Amount & (in millions) & ($	$\begin{tabular}{ c c c c c c c c c c } \hline Gross & Accumulated Amount & Met Amount & Amount & Interval (In millions) & Net Amount & Interval (In millions) & Interval (In millions) & Interval (Interval (Inte$	$ \begin{array}{c c c c c c c c c c c c c c c c c c c $	$ \begin{array}{c c c c c c c c c c c c c c c c c c c $	$\begin{array}{c c c c c c c c c c c c c c c c c c c $		

Amortization expense for acquired finite-lived intangible assets was \$26 million for both the three months ended June 30, 2020 and 2019, \$50 million for the six months ended June 30, 2020, and \$51 million for the six months ended June 30, 2019. These amounts are included in depreciation and amortization expense in the Condensed Consolidated Statements of Income.

The estimated future amortization expense (excluding the impact of foreign currency translation adjustments of \$89 million as of June 30, 2020) of acquired finite-lived intangible assets as of June 30, 2020 is as follows:

	(in millions)
2020 <sup>(1)</sup>	\$ 55
2021	109
2022	106
2023	103
2024	98
2025 and thereafter	598
Total	\$ 1,069

<sup>(1)</sup> Represents the estimated amortization to be recognized over the remaining six months of 2020.

# 6. Investments

The following table presents the details of our investments:

	ne 30, 020	Dec	ember 31, 2019							
	(in millions)									
Financial investments	\$ 206	\$	291							
Equity method investments	\$ 198	\$	156							
Equity securities	\$ 52	\$	49							

#### **Financial Investments**

As of June 30, 2020, financial investments are comprised of trading securities, and are primarily comprised of highly rated European government debt securities and highly rated corporate debt, of which \$175 million are assets primarily utilized to meet regulatory capital requirements, mainly for our clearing operations at Nasdaq Clearing. As of December 31, 2019, financial investments are comprised of trading securities, and are primarily comprised of highly rated European government debt securities, time deposits and highly rated corporate debt, of which \$169 million are assets primarily utilized to meet regulatory capital requirements, mainly for our clearing operations at Nasdaq Clearing.

#### **Equity Method Investments**

We record our estimated pro-rata share of earnings or losses each period based on the most recent financial information made available to us and record any dividends as a reduction in the investment balance. As of June 30, 2020 and 2019, our equity method investments primarily included our 40.0% equity interest in OCC.

The carrying amounts of our equity method investments are included in other non-current assets in the Condensed Consolidated Balance Sheets. No material impairments were recorded to reduce the carrying value of our equity method investments for the three and six months ended June 30, 2020 and 2019.

Net income recognized from our equity interest in the earnings and losses of these equity method investments was \$26 million for the three months ended June 30, 2020, \$10 million for the three months ended June 30, 2019, \$43 million for the six months ended June 30, 2020, and \$55 million for the six months ended June 30, 2019. For the three

and six months ended June 30, 2020, net income recognized included higher earnings from our OCC ownership interest as a result of unusually high U.S. industry trading volumes. The decrease in the first six months of 2020 compared to the same period in 2019 is discussed in the following paragraph.

In February 2019, the SEC disapproved the OCC capital plan that had been established in 2015. Following the SEC disapproval, the OCC suspended customer rebates and dividends to owners, including the unpaid dividend on 2018 results. We were not able to determine the impact of the disapproval of the OCC capital plan on OCC's 2018 net income until March 2019, when OCC's 2018 financial statements were made available to us. As a result, during the first quarter of 2019, we recognized an additional \$36 million of income relating to our share of OCC's net income for the year ended December 31, 2018, which is included in the \$55 million for the six months ended June 30, 2019.

# **Equity Securities**

The carrying amounts of our equity securities are included in other non-current assets in the Condensed Consolidated Balance Sheets. We elected the measurement alternative for primarily all of our equity securities as they do not have a readily determinable fair value. No material adjustments were made to the carrying value of our equity securities for the three and six months ended June 30, 2020 and 2019. As of June 30, 2020 and December 31, 2019, our equity securities represent various strategic investments made through our corporate venture program as well as investments acquired through various acquisitions.

# 7. Deferred Revenue

Deferred revenue represents consideration received that is yet to be recognized as revenue. The changes in our deferred revenue during the six months ended June 30, 2020 are reflected in the following table:

	Initial Listing Revenues		nnual stings venues	Corporate Solutions Revenues		F	formation Services Revenues hillions)	Market Technology Revenues		<b>Other</b> <sup>(1)</sup>		 Total
Balance at December 31, 2019	\$ 69	\$	2	\$	41	\$	82	\$	66	\$	14	\$ 274
Deferred revenue billed in the current period, net of recognition	14		125		36		59		22		7	263
Revenue recognized that was included in the beginning of the period	(17)		(1)		(31)		(45)		(32)		(7)	(133)
Translation adjustment			(1)								2	1
Balance at June 30, 2020	\$ 66	\$	125	\$	46	\$	96	\$	56	\$	16	\$ 405

<sup>(1)</sup> Balance at June 30, 2020 primarily includes deferred revenue from listing of additional shares fees. In the U.S., these fees will continue to run-off as a result of the implementation of our all-inclusive annual fee. Listing of additional shares fees are included in our Listing Services business.

As of June 30, 2020, we estimate that our deferred revenue will be recognized in the following years:

	Initial Lis Revenu		Annual Listings Revenues		Se	orporate olutions evenues	Information Services Revenues (in millions)		Market Technology Revenues		Other <sup>(1)</sup>		1	[otal
Fiscal year ended:														
$2020^{(2)}$	\$	15	\$	125	\$	36	\$	71	\$	37	\$	9	\$	293
2021		22		—		10		25		18		4		79
2022		13								1		2		16
2023		8										1		9
2024		5		—										5
2025 and thereafter		3												3
Total	\$	66	\$	125	\$	46	\$	96	\$	56	\$	16	\$	405

<sup>(1)</sup> Other primarily includes revenues from listing of additional shares fees which are included in our Listing Services business.

<sup>(2)</sup> Represents the estimated amortization to be recognized for the remaining six months of 2020.

The timing of recognition of our deferred market technology revenues is primarily dependent upon the completion of customization and any significant modifications made pursuant to existing market technology contracts. As such, as it relates to market technology revenues, the timing represents our best estimate.

# 8. Debt Obligations

The following table presents the changes in the carrying amount of our debt obligations during the six months ended June 30, 2020:

	mber 31, 2019	Ad	ditions	Ā	ayments, Accretion nd Other	June	30, 2020
			(in mil	5)			
Short-term debt - commercial paper	\$ 391	\$	990	\$	(1,381)	\$	
Long-term debt:							
3.875% senior unsecured notes repaid on March 16, 2020	671		—		(671)		
4.25% senior unsecured notes due June 1, 2024	497				1		498
1.75% senior unsecured notes due May 19, 2023	668		_		2		670
3.85% senior unsecured notes due June 30, 2026	497						497
1.75% senior unsecured notes due March 28, 2029	665		_		2		667
0.875% senior unsecured notes due February 13, 2030			644		23		667
3.25% senior unsecured notes due April 28, 2050			485				485
\$1 billion senior unsecured revolving credit facility due April 25, 2022 (average interest rate of 2.37% for the period January 1, 2020 through							
June 30, 2020)	 (2)		799		(799)		(2)
Total long-term debt	 2,996		1,928		(1,442)		3,482
Total debt obligations	\$ 3,387	\$	2,918	\$	(2,823)	\$	3,482

# **Commercial Paper Program**

Our U.S. dollar commercial paper program is supported by our 2017 Credit Facility which provides liquidity support for the repayment of commercial paper issued through this program. The effective interest rate of commercial paper issuances fluctuates as short term interest rates and demand fluctuate. The fluctuation of these rates due to market conditions may impact our interest expense.

In March 2020, we observed that conditions for Tier 2 commercial paper issuers were deteriorating, impacting both costs and actionable duration of commercial paper issues. To mitigate funding uncertainties and as a precautionary measure to maximize our liquidity and increase our available cash on hand, Nasdaq borrowed \$799 million under the revolving credit commitment of the 2017 Credit Facility. In April 2020, Nasdaq issued the 2050 Notes and used the net proceeds to repay a portion of amounts borrowed under the 2017 Credit Facility. In June 2020, the remaining outstanding amount under the 2017 Credit Facility was repaid using cash on hand. For further discussion of the 2050 Notes, see "3.25% Senior Unsecured Notes Due 2050" below and see "2017 Credit Facility" below for further discussion of our 2017 Credit Facility. As of June 30, 2020, we had no outstanding borrowings under our commercial paper program.

# **Senior Unsecured Notes**

Our senior unsecured notes were all issued at a discount. As a result of the discount, the proceeds received from each issuance were less than the aggregate principal amount. As of June 30, 2020, the amounts in the table above reflect the aggregate principal amount, less the unamortized debt discount and the unamortized debt issuance costs which are

being accreted through interest expense over the life of the applicable notes. For our Euro denominated notes, the "Payments, Accretion and Other" column also includes the impact of foreign currency translation. Our senior unsecured notes are general unsecured obligations of ours and rank equally with all of our existing and future unsubordinated obligations and they are not guaranteed by any of our subsidiaries. The senior unsecured notes were issued under indentures that, among other things, limit our ability to consolidate, merge or sell all or substantially all of our assets, create liens, and enter into sale and leaseback transactions.

Upon a change of control triggering event (as defined in the various note indentures), the terms require us to repurchase all or part of each holder's notes for cash equal to 101% of the aggregate principal amount purchased plus accrued and unpaid interest, if any.

# *Early Extinguishment of 3.875% Senior Unsecured Notes Due 2021*

Nasdaq issued the 2021 Notes in June 2013. The 2021 Notes paid interest annually at a rate of 3.875% per annum.

In March 2020, we primarily used the net proceeds from the 2030 Notes to repay in full and terminate our 2021 Notes. For further discussion of the 2030 Notes, see "0.875% Senior Unsecured Notes Due 2030" below. In connection with the early extinguishment of the 2021 Notes, we recorded a charge of \$36 million, which primarily included a make-whole redemption price premium. This charge is included in general, administrative and other expense in the Condensed Consolidated Statements of Income for the six months ended June 30, 2020.

#### 4.25% Senior Unsecured Notes Due 2024

In May 2014, Nasdaq issued the 2024 Notes. The 2024 Notes pay interest semiannually at a rate of 4.25% per annum until June 1, 2024. Such interest rate may vary with Nasdaq's debt rating, to the extent Nasdaq is downgraded below investment grade, up to a rate not to exceed 6.25%.

# 1.75% Senior Unsecured Notes Due 2023

In May 2016, Nasdaq issued the 2023 Notes. The 2023 Notes pay interest annually at a rate of 1.75% per annum until May 19, 2023. Such interest rate may vary with Nasdaq's debt rating, to the extent Nasdaq is downgraded below investment grade, up to a rate not to exceed 3.75%.

The 2023 Notes have been designated as a hedge of our net investment in certain foreign subsidiaries to mitigate the foreign exchange rate risk associated with certain investments in these subsidiaries. The increase in the carrying amount of \$2 million noted in the "Payments, Accretion and Other" column in the table above primarily reflects the translation of the 2023 Notes into U.S. dollars and is recorded in accumulated other comprehensive loss within stockholders' equity in the Condensed Consolidated Balance Sheets as of June 30, 2020.

#### 3.85% Senior Unsecured Notes Due 2026

In June 2016, Nasdaq issued the 2026 Notes. The 2026 Notes pay interest semiannually at a rate of 3.85% per annum until June 30, 2026. Such interest rate may vary with Nasdaq's debt rating, to the extent Nasdaq is downgraded below investment grade, up to a rate not to exceed 5.85%.

# 1.75% Senior Unsecured Notes Due 2029

In April 2019, Nasdaq issued the 2029 Notes. The 2029 Notes pay interest annually at a rate of 1.75% per annum until March 28, 2029, Such interest rate may vary with Nasdaq's debt rating, to the extent Nasdaq is downgraded below investment grade, up to a rate not to exceed 3.75%. The 2029 Notes may be redeemed by Nasdaq at any time, subject to a make-whole amount.

The 2029 Notes have been designated as a hedge of our net investment in certain foreign subsidiaries to mitigate the foreign exchange risk associated with certain investments in these subsidiaries. The increase in the carrying amount of \$2 million noted in the "Payments, Accretion and Other" column in the table above primarily reflects the translation of the 2029 Notes into U.S. dollars and is recorded in accumulated other comprehensive loss within stockholders' equity in the Condensed Consolidated Balance Sheets as of June 30, 2020.

# 0.875% Senior Unsecured Notes Due 2030

In February 2020, Nasdaq issued the 2030 Notes. The 2030 Notes pay interest annually in arrears, beginning on February 13, 2021 and may be redeemed by Nasdaq at any time, subject to a make-whole amount. The proceeds from the 2030 Notes, approximately \$644 million after issuing the notes at a discount and deducting underwriting fees of the

offering, were primarily used to redeem the 2021 Notes and for other general corporate purposes. For further discussion of the 2021 Notes, see "Early Extinguishment of 3.875% Senior Unsecured Notes Due 2021" above.

The 2030 Notes were designated as a hedge of our net investment in certain foreign subsidiaries to mitigate the foreign exchange risk associated with certain investments in these subsidiaries. The increase in the carrying amount of \$23 million noted in the "Payments, Accretion and Other" column in the table above primarily reflects the translation of the 2030 Notes into U.S. dollars and is recorded in accumulated other comprehensive loss within stockholders' equity in the Condensed Consolidated Balance Sheets as of June 30, 2020.

# 3.25% Senior Unsecured Notes Due 2050

In April 2020, Nasdaq issued the 2050 Notes. The 2050 Notes pay interest semi-annually in arrears, beginning on October 28, 2020 and may be redeemed by Nasdaq at any time, subject to a make-whole amount. The interest rate of 3.25% may vary with Nasdaq's debt rating, to the extent Nasdaq is downgraded below investment grade, up to a rate not to exceed 5.25% The net proceeds from the 2050 Notes were approximately \$485 million after issuing the notes at a discount and deducting underwriting fees of the offering. In April 2020, we used the net proceeds from the 2050 Notes to repay a portion of amounts previously borrowed under the 2017 Credit Facility. See "2017 Credit Facility" below for further discussion of our 2017 Credit Facility.

# **2017 Credit Facility**

In April 2017, Nasdaq entered into the 2017 Credit Facility. The 2017 Credit Facility consists of a \$1 billion five-year revolving credit facility (with sublimits for non-dollar borrowings, swingline borrowings and letters of credit), which replaced a former credit facility. Nasdaq intends to use funds available under the 2017 Credit Facility for general corporate purposes and to provide liquidity support for the repayment of commercial paper issued through the commercial paper program. Nasdaq is permitted to repay borrowings under our 2017 Credit Facility at any time in whole or in part, without penalty.

As discussed under "Commercial Paper Program" above, in March 2020, Nasdaq borrowed \$799 million under the revolving credit commitment of the 2017 Credit Facility. In April 2020, we used the net proceeds from the 2050 Notes to repay a portion of amounts previously borrowed under the 2017 Credit Facility, and in June 2020, the remaining outstanding amount was repaid using cash on hand. The (\$2) million balance represents unamortized debt issuance costs which are being accreted through interest expense over the life of the credit facility. As of June 30, 2020, availability under the 2017 Credit Facility was \$999 million which excludes the amount that supports a letter of credit. For further discussion of the 2050 Notes, see "3.25% Senior Unsecured Notes Due 2050" above. Under our 2017 Credit Facility, borrowings under the revolving credit facility and swingline borrowings bear interest on the principal amount outstanding at a variable interest rate based on either the LIBOR or the base rate (as defined in the credit agreement) (or other applicable rate with respect to non-dollar borrowings), plus an applicable margin that varies with Nasdaq's debt rating. We are charged commitment fees of 0.125% to 0.4%, depending on our credit rating, whether or not amounts have been borrowed. These commitment fees are included in interest expense and were not material for the three and six months ended June 30, 2020 and 2019.

The 2017 Credit Facility contains financial and operating covenants. Financial covenants include a minimum interest expense coverage ratio and a maximum leverage ratio. Operating covenants include, among other things, limitations on Nasdaq's ability to incur additional indebtedness, grant liens on assets, dispose of assets and make certain restricted payments. The facility also contains customary affirmative covenants, including access to financial statements, notice of defaults and certain other material events, maintenance of properties and insurance, and events of default, including cross-defaults to our material indebtedness.

The 2017 Credit Facility includes an option for Nasdaq to increase the available aggregate amount by up to \$500 million, subject to the consent of the lenders funding the increase and certain other conditions.

# **Other Credit Facilities**

We also have credit facilities primarily related to our Nasdaq Clearing operations in order to provide further liquidity. These credit facilities, which are available in multiple currencies, totaled \$205 million as of June 30, 2020 and \$203 million as of December 31, 2019 in available liquidity, none of which was utilized as of June 30, 2020, and of which \$15 million was utilized as of December 31, 2019.

#### **Debt Covenants**

As of June 30, 2020, we were in compliance with the covenants of all of our debt obligations.

# **Transition from LIBOR**

Nasdaq is currently evaluating the impact of the transition from LIBOR as an interest rate benchmark to other potential alternative reference rates. Currently, Nasdaq has debt instruments in place that reference LIBOR-based rates. As of June 30, 2020, we did not have material risk exposure to LIBOR through our outstanding debt instruments. The transition from LIBOR is estimated to take place in 2021 and Nasdaq will continue to actively assess the related opportunities and risks involved in this transition.

# 9. Retirement Plans

# **Defined Contribution Savings Plan**

We sponsor a 401(k) Plan for U.S. employees. Employees are immediately eligible to make contributions to the plan and are also eligible for an employer contribution match at an

amount equal to 100.0% of the first 6.0% of eligible employee contributions. Savings plan expense included in compensation and benefits expense in the Condensed Consolidated Statements of Income was \$3 million for both the three months ended June 30, 2020 and 2019, \$7 million for the six months ended June 30, 2020, and \$6 million for the six months ended June 30, 2019.

#### Pension and Supplemental Executive Retirement Plans

We maintain non-contributory, defined-benefit pension plans, non-qualified SERPs for certain senior executives and other post-retirement benefit plans for eligible employees in the U.S., collectively referred to as the Nasdaq Benefit Plans. Our pension plans and SERPs are frozen. Future service and salary for all participants do not count toward an accrual of benefits under the pension plans and SERPs. Most employees outside the U.S. are covered by local retirement plans or by applicable social laws. Benefits under social laws are generally expensed in the periods in which the costs are incurred. The total expense for these plans is included in compensation and benefits expense in the Condensed Consolidated Statements of Income and was \$6 million for the three months ended June 30, 2020, \$5 million for the three months ended June 30, 2019, \$11 million for the six months ended June 30, 2020, and \$10 million for the six months ended June 30, 2019.

#### **10. Share-Based Compensation**

We have a share-based compensation program for employees and non-employee directors. Share-based awards granted under this program include stock options, restricted stock (consisting of restricted stock units), and PSUs. For accounting purposes, we consider PSUs to be a form of restricted stock.

# Summary of Share-Based Compensation Expense

The following table shows the total share-based compensation expense resulting from equity awards and the 15.0% discount for the ESPP for the three and six months ended June 30, 2020 and 2019 which is included in compensation and benefits expense in the Condensed Consolidated Statements of Income:

	Three Months Ended June 30,				Si	x Montl June			
	20	20	20	19	2	020	2	019	
				(in mil	lions)	)			
Share-based compensation expense before income taxes	\$	23	\$	20	\$	40	\$	36	
Income tax benefit		(6)		(6)		(11)		(10)	
Share-based compensation expense after income taxes	\$	17	\$	14	\$	29	\$	26	

#### **Common Shares Available Under Our Equity Plan**

As of June 30, 2020, we had approximately 9.7 million shares of common stock authorized for future issuance under our Equity Plan.

#### **Restricted Stock**

We grant restricted stock to most active employees. The grant date fair value of restricted stock awards is based on the closing stock price at the date of grant less the present value of future cash dividends. Restricted stock awards granted to employees below the manager level vest 25.0% on the second anniversary of the grant date, and 50.0% on the fourth anniversary of the grant date. Restricted stock awards granted to employees at or above the manager level vest 33.3% on the second anniversary of the grant date, and 33.3% on the fourth anniversary of the grant date, and 33.3% on the fourth anniversary of the grant date, and 33.3% on the fourth anniversary of the grant date.

#### Summary of Restricted Stock Activity

The following table summarizes our restricted stock activity for the six months ended June 30, 2020:

	Restricte	ed Sto	ck
	Number of Awards		ighted-Average ant Date Fair Value
Unvested at January 1, 2020	1,486,756	\$	77.38
Granted	717,053	\$	88.86
Vested	(440,735)	\$	71.63
Forfeited	(52,867)	\$	79.80
Unvested at June 30, 2020	1,710,207	\$	83.60

As of June 30, 2020, \$88 million of total unrecognized compensation cost related to restricted stock is expected to be recognized over a weighted-average period of 1.9 years.

# **PSUs**

PSUs are based on performance measures that impact the amount of shares that each recipient will receive upon vesting. Prior to April 1, 2020, we had two performance-based PSU programs for certain officers, a one-year performance-based program and a three-year cumulative performance-based program that focuses on TSR. Effective with new equity awards issued on April 1, 2020, to better align the equity programs for eligible officers, the one-year performance-based program was eliminated and all eligible officers will participate in the three-year cumulative performance-based program. While the performance periods are complete for all PSUs granted under the one-year performance-based program, some shares underlying these PSUs have not vested.

# One-Year PSU Program

The grant date fair value of PSUs under the one-year performance-based program was based on the closing stock price at the date of grant less the present value of future cash dividends. Under this program, an eligible employee received a target grant of PSUs, but could have received from 0.0% to 150.0% of the target amount granted, depending on the achievement of performance measures. These awards vest ratably on an annual basis over a three-year period commencing with the end of the one-year performance period. Compensation cost is recognized over the performance period and the three-year vesting period based on the probability that such performance measures will be achieved, taking into account an estimated forfeiture rate.

During 2019, grants of PSUs with a one-year performance period exceeded the applicable performance parameters. As a result, an additional 26,780 units above the original target were granted in the first quarter of 2020.

#### Three-Year PSU Program

Under the three-year performance-based program, each eligible individual receives PSUs, subject to market conditions, with a three-year cumulative performance period that vest at the end of the performance period. Compensation cost is recognized over the three-year performance period, taking into account an estimated forfeiture rate, regardless of whether the market condition is satisfied, provided that the requisite service period has been completed. Performance will be determined by comparing Nasdaq's TSR to two peer groups, each weighted 50.0%. The first peer group consists of exchange companies, and the second peer group consists of all companies in the S&P 500. Nasdaq's relative performance ranking against each of these groups will determine the final number of shares delivered to each individual under the program. The payout under this program will be between 0.0% and 200.0% of the number of PSUs granted and will be determined by Nasdaq's overall performance against both peer groups. However, if Nasdaq's TSR is negative for the three-year performance period, regardless of TSR ranking, the payout will not exceed 100.0% of the number of PSUs granted. We estimate the fair value of PSUs granted under the three-year PSU program using the Monte Carlo simulation model, as these awards contain a market condition.

Grants of PSUs that were issued in 2017 with a three-year performance period exceeded the applicable performance parameters. As a result, an additional 43,684 units above the original target were granted in the first quarter of 2020 and were fully vested upon issuance.

The following weighted-average assumptions were used to determine the weighted-average fair values of the PSU awards granted under the three-year PSU program for the six months ended June 30, 2020:

	Six Months End	led June 30,
	2020	2019
Weighted-average risk free interest rate <sup>(1)</sup>	0.27%	2.26%
Expected volatility <sup>(2)</sup>	27.4%	16.5%
Weighted-average grant date share price	\$92.34	\$89.00
Weighted-average fair value at grant date	\$111.50	\$97.65

 The risk-free interest rate for periods within the expected life of the award is based on the U.S. Treasury yield curve in effect at the time of grant.

(2) We use historic volatility for PSU awards issued under the three-year PSU program, as implied volatility data could not be obtained for all the companies in the peer groups used for relative performance measurement within the program.

In addition, the annual dividend assumption utilized in the Monte Carlo simulation model is based on Nasdaq's dividend yield at the date of grant.

# Summary of PSU Activity

The following table summarizes our PSU activity for the six months ended June 30, 2020:

	PSUs									
	One-Year l	Program	Three-Year Program							
	Weighted- Average Grant Number of Date Fair Awards Value		Number of Awards	Weighted- Average Grant Date Fair Value						
Unvested at January 1, 2020	317,251	\$ 80.87	797,451	\$ 98.31						
Granted <sup>(1)</sup>	26,780	\$ 84.17	320,328	\$107.42						
Vested	(5,554)	\$ 72.25	(300,767)	\$ 81.57						
Forfeited	(14,091)	\$ 82.10	(6,223)	\$ 96.57						
Unvested at June 30, 2020	324,386	\$ 81.23	810,789	\$108.13						

<sup>(1)</sup> For both the one-year and the three-year PSU programs, includes additional awards granted based on overachievement of performance parameters. For the three-year PSU program, also includes target awards granted.

As of June 30, 2020, \$9 million of total unrecognized compensation cost related to the one-year PSU program is expected to be recognized over a weighted-average period of 1.4 years. For the three-year PSU program, \$46 million of total unrecognized compensation cost is expected to be recognized over a weighted-average period of 1.6 years.

#### **Stock Options**

There were no stock option awards granted during the six months ended June 30, 2020.

#### **Summary of Stock Option Activity**

A summary of stock option activity for the six months ended June 30, 2020 is as follows:

	Number of Stock Options	Weighted- Average Exercise Price	Weighted- Average Remaining Contractual Term (in years)	Aggregate Intrinsic Value (in millions)
Outstanding at January 1, 2020	379,102	\$ 54.32	5.27	\$ 20
Exercised	(55,265)	23.16		
Forfeited	(435)	19.75		
Outstanding and Exercisable at June 30, 2020	323,402	\$ 59.69	5.54	\$ 19

The net cash proceeds from the exercise of 28,069 stock options for the three months ended June 30, 2020 and 55,265 stock options for the six months ended June 30, 2020 was \$1 million in both periods. The net cash proceeds from the exercise of 44,742 stock options for the three months ended June 30, 2019 and 53,408 stock options for the six months ended June 30, 2019 was \$1 million in both periods.

The aggregate intrinsic value in the above table represents the total pre-tax intrinsic value (i.e., the difference between our closing stock price on June 30, 2020 of \$119.47 and the exercise price, times the number of shares), which would have been received by the option holders had the option holders exercised their stock options on that date. This amount can change based on the fair market value of our common stock. The total number of in-the-money stock options exercisable as of June 30, 2020 was 0.3 million and the weighted-average exercise price was \$59.69. As of June 30, 2019, 0.3 million outstanding stock options were exercisable and the weighted-average exercise price was \$48.87.

The total pre-tax intrinsic value of stock options exercised was \$3 million for both the three months ended June 30, 2020 and 2019, \$5 million for the six months ended June 30, 2020, and \$4 million for the six months ended June 30, 2019.

#### ESPP

We have an ESPP under which approximately 1.5 million shares of our common stock were available for future issuance as of June 30, 2020. In July 2020, an additional 3.0 million shares of our common stock were registered for issuance under the ESPP. Under our ESPP, employees may purchase shares having a value not exceeding 10.0% of their annual compensation, subject to applicable annual Internal Revenue Service limitations. We record compensation expense related to the 15.0% discount that is given to our employees which totaled \$2 million for the three months ended June 30, 2020, \$1 million for the three months ended June 30, 2019 and \$3 million for both the six months ended June 30, 2020 and 2019.

#### 11. Nasdaq Stockholders' Equity

#### **Common Stock**

As of June 30, 2020, 300,000,000 shares of our common stock were authorized, 170,521,938 shares were issued and 164,248,600 shares were outstanding. As of December 31, 2019, 300,000,000 shares of our common stock were authorized, 171,075,011 shares were issued and 165,094,440 shares were outstanding. The holders of common stock are entitled to one vote per share, except that our certificate of incorporation limits the ability of any shareholder to vote in excess of 5.0% of the then-outstanding shares of Nasdaq common stock.

#### Common Stock in Treasury, at Cost

We account for the purchase of treasury stock under the cost method with the shares of stock repurchased reflected as a reduction to Nasdaq stockholders' equity and included in common stock in treasury, at cost in the Condensed Consolidated Balance Sheets. Shares repurchased under our share repurchase program are currently retired and canceled and are therefore not included in the common stock in treasury balance. When treasury shares are reissued, they are recorded at the average cost of the treasury shares acquired. We held 6,273,338 shares of common stock in treasury as of June 30, 2020 and 5,980,571 shares as of December 31, 2019, most of which are related to shares of our common stock withheld for the settlement of employee tax withholding obligations arising from the vesting of restricted stock and PSUs.

#### **Share Repurchase Program**

As of June 30, 2020, the remaining aggregate authorized amount under the existing share repurchase program was \$480 million.

These purchases may be made from time to time at prevailing market prices in open market purchases, privately-negotiated transactions, block purchase techniques or otherwise, as determined by our management. The purchases are primarily funded from existing cash balances. The share repurchase program may be suspended, modified or discontinued at any time. The share repurchase program has no defined expiration date.

The following is a summary of our share repurchase activity, reported based on settlement date, for the six months ended June 30, 2020 and 2019:

	 Six Month E	nded	June 30,			
	2020	2019				
Number of shares of common stock repurchased <sup>(1)</sup>	1,492,821		538,449			
Average price paid per share	\$ 102.00	\$	92.84			
Total purchase price (in millions)	\$ 152	\$	50			

<sup>(1)</sup> Excludes shares withheld upon vesting of restricted stock and PSUs of 292,767.

As discussed above in "Common Stock in Treasury, at Cost," shares repurchased under our share repurchase program are currently retired and cancelled.

#### **Preferred Stock**

Our certificate of incorporation authorizes the issuance of 30,000,000 shares of preferred stock, par value \$0.01 per share, issuable from time to time in one or more series. As of June 30, 2020 and 2019, no shares of preferred stock were issued or outstanding.

# \* \* \* \* \* \*

#### **Cash Dividends on Common Stock**

During the first six months of 2020, our board of directors declared the following cash dividends:

Declaration Date	Dividend Per Common Share	Record Date	Total An	nount Paid	Payment Date
			(in m	illions)	
January 28, 2020	\$ 0.47	March 13, 2020	\$	78	March 27, 2020
April 22, 2020	0.49	June 12, 2020		80	June 26, 2020
			\$	158	

The total amount paid of \$158 million was recorded in retained earnings in the Condensed Consolidated Balance Sheets at June 30, 2020.

In July 2020, the board of directors approved a regular quarterly cash dividend of \$0.49 per share on our outstanding common stock. The dividend is payable on September 25, 2020 to shareholders of record at the close of business on September 11, 2020. The estimated amount of this dividend is \$80 million. Future declarations of quarterly dividends and the establishment of future record and payment dates are subject to approval by the board of directors.

Our board of directors maintains a dividend policy with the intention to provide stockholders with regular and growing dividends over the long term as earnings and cash flow grow.

# 12. Earnings Per Share

The following table sets forth the computation of basic and diluted earnings per share:

	Three Months Ended June 30,			Six Months Ended June 30,				
	20	20		2019		2020	2019	
Numerator:		(	in mi	illions, except share	e and pe	r share amount	s)	
Net income attributable to common shareholders	\$	241	\$	174	\$	444	\$	421
Denominator:								
Weighted-average common shares outstanding for basic earnings per share	164,0	)98,789		165,596,174	16	4,481,173	1	65,470,767
Weighted-average effect of dilutive securities:								
Employee equity awards <sup>(1)</sup>	1,9	974,565		1,445,245		1,943,503		1,564,016
Weighted-average common shares outstanding for diluted earnings per share	166,0	)73,354		167,041,419	16	6,424,676	1	67,034,783
Basic and diluted earnings per share:								
Basic earnings per share	\$	1.47	\$	1.05	\$	2.70	\$	2.54
Diluted earnings per share	\$	1.45	\$	1.04	\$	2.67	\$	2.52

<sup>(1)</sup> PSUs, which are considered contingently issuable, are included in the computation of dilutive earnings per share on a weighted average basis when management determines that the applicable performance criteria would have been met if the performance period ended as of the date of the relevant computation.

Securities that were not included in the computation of diluted earnings per share because their effect was antidilutive were immaterial for the three and six months ended June 30, 2019. There were no securities excluded for the three and six months ended June 30, 2020.

#### 13. Fair Value of Financial Instruments

The following tables present our financial assets and financial liabilities that were measured at fair value on a recurring basis as of June 30, 2020 and December 31, 2019.

			June 3	0, 2020	)					I	December	31, 2	019		
	Fotal	L	evel 1	Le	vel 2	Le	vel 3	1	ſotal	L	evel 1	Le	evel 2	Le	evel 3
			(in mi	illions)							(in mi	llions)			
Assets at Fair Value															
Debt securities:															
European government	\$ 162	\$	162	\$		\$		\$	157	\$	157	\$		\$	
Corporate	21				21				34				34		_
State owned enterprises and municipalities	3				3				24				24		_
Swedish mortgage bonds	20				20				19				19		_
Time deposits	 								57				57		
Total assets at fair value	\$ 206	\$	162	\$	44	\$	_	\$	291	\$	157	\$	134	\$	

# Financial Instruments Not Measured at Fair Value on a Recurring Basis

Some of our financial instruments are not measured at fair value on a recurring basis but are recorded at amounts that approximate fair value due to their liquid or short-term nature. Such financial assets and financial liabilities include: cash and cash equivalents, restricted cash, receivables, net, certain other current assets, accounts payable and accrued expenses, Section 31 fees payable to SEC, accrued personnel costs, commercial paper and certain other current liabilities. Our investment in OCC is accounted for under the equity method of accounting. We have elected the measurement alternative for the majority of our equity securities, which primarily represent various strategic investments made through our corporate venture program. See "Equity Method Investments," and "Equity Securities," of Note 6, "Investments," for further discussion.

We also consider our debt obligations to be financial instruments. The fair value of our debt obligations, utilizing discounted cash flow analyses for our floating rate debt and prevailing market rates for our fixed rate debt, was \$3.7 billion as of June 30, 2020 and \$3.6 billion as of December 31, 2019. The discounted cash flow analyses are based on borrowing rates currently available to us for debt with similar terms and maturities. As of June 30, 2020, we had no outstanding borrowings under our commercial paper program. The fair value of our commercial paper as of December 31, 2019 approximated the carrying value since the rates of interest on this short-term debt approximated market rates. Our commercial paper and our fixed rate and floating rate debt are categorized as Level 2 in the fair value hierarchy.

For further discussion of our debt obligations, see Note 8, "Debt Obligations."

# Non-Financial Assets Measured at Fair Value on a Non-Recurring Basis

Our non-financial assets, which include goodwill, intangible assets, and other long-lived assets, are not required to be carried at fair value on a recurring basis. Fair value measures of non-financial assets are primarily used in the impairment analysis of these assets. Any resulting asset impairment would require that the non-financial asset be recorded at its fair value. Nasdaq uses Level 3 inputs to measure the fair value of the above assets on a non-recurring basis. As of June 30, 2020 and 2019, there were no non-financial assets measured at fair value on a non-recurring basis.

# 14. Clearing Operations

# **Nasdaq Clearing**

Nasdaq Clearing is authorized and supervised under EMIR as a multi-asset clearinghouse by the SFSA. Such authorization is effective for all member states of the European Union and certain other non-member states that are part of the European Economic Area, including Norway. The clearinghouse acts as the CCP for exchange and OTC trades in equity derivatives, fixed income derivatives, resale and repurchase contracts, power derivatives, emission allowance derivatives, and seafood derivatives.

Through our clearing operations in the financial markets, which include the resale and repurchase market, the commodities markets, and the seafood market, Nasdaq Clearing is the legal counterparty for, and guarantees the fulfillment of, each contract cleared. These contracts are not used by Nasdaq Clearing for the purpose of trading on its own behalf. As the legal counterparty of each transaction, Nasdaq Clearing bears the counterparty risk between the purchaser and seller in the contract. In its guarantor role, Nasdaq Clearing has precisely equal and offsetting claims to and from clearing members on opposite sides of each contract, standing as the CCP on every contract cleared. In accordance with the rules and regulations of Nasdaq Clearing, default fund and margin collateral requirements are calculated for each clearing member's positions in accounts with the CCP. See "Default Fund Contributions and Margin Deposits" below for further discussion of Nasdaq Clearing's default fund and margin requirements.

Nasdaq Clearing maintains four member sponsored default funds: one related to financial markets, one related to commodities markets, one related to the seafood market, and a mutualized fund. Under this structure, Nasdag Clearing and its clearing members must contribute to the total regulatory capital related to the clearing operations of Nasdaq Clearing. This structure applies an initial separation of default fund contributions for the financial, commodities and seafood markets in order to create a buffer for each market's counterparty risks. Simultaneously, a mutualized default fund provides capital efficiencies to Nasdaq Clearing's members with regard to total regulatory capital required. See "Default Fund Contributions" below for further discussion of Nasdaq Clearing's default fund. Power of assessment and a liability waterfall also have been implemented. See "Power of Assessment" and "Liability Waterfall" below for further discussion. These requirements align risk between Nasdaq Clearing and its clearing members.

# Nasdaq Commodities Clearing Default

In September 2018, a member of the Nasdaq Clearing commodities market defaulted due to inability to post sufficient collateral to cover increased margin requirements for the positions of the relevant member, which had experienced losses due to sharp adverse movements in the Nordic - German power market spread. Nasdaq Clearing followed default procedures and offset the future market risk on the defaulting member's positions. The default resulted in an initial loss of \$133 million. In accordance with the liability waterfall, the first \$8 million of the loss was allocated to Nasdaq Clearing's junior capital and the remainder was allocated on a pro-rata basis to the commodities clearing members' default funds. In September 2018, these funds were replenished.

In December 2018, we initiated a capital relief program. The capital relief program was a voluntary program open to each commodities default fund participant; each such participant who agreed to the capital relief program received a proportion of the funds made available under the capital relief program as reflected by their proportionate share of the aggregate of the clearing members' default fund replenishments. As of June 30, 2020, we have disbursed substantially all of the \$23 million offered through the program. In addition to the capital relief program, we are pursuing recovery of assets from the defaulted member which will be allocated back to default fund participants.

#### **Default Fund Contributions and Margin Deposits**

As of June 30, 2020, clearing member default fund contributions and margin deposits were as follows:

	June 30, 2020								
	Сог	Cash tributions		on-Cash itributions	Total Contributions				
			(in I	nillions)					
Default fund contributions	\$	433	\$	91	\$	524			
Margin deposits		2,665		4,719		7,384			
Total	\$	3,098	\$	4,810	\$	7,908			

Of the total default fund contributions of \$524 million, Nasdaq Clearing can utilize \$426 million as capital resources in the event of a counterparty default. The remaining balance of \$98 million pertains to member posted surplus balances.

Our clearinghouse holds material amounts of clearing member cash deposits which are held or invested primarily to provide security of capital while minimizing credit, market and liquidity risks. While we seek to achieve a reasonable rate of return, we are primarily concerned with preservation of capital and managing the risks associated with these deposits.

Clearing member cash contributions are maintained in demand deposits held at central banks and large, highly rated financial institutions or secured through direct investments, primarily central bank certificates and European government debt securities with original maturities of 90 days or less, reverse repurchase agreements, supranationals and state owned enterprise debt securities. Investments in reverse repurchase agreements are secured with highly rated government securities with maturity dates that range from 1 day to 14 days. The carrying value of these securities approximates their fair value due to the short-term nature of the instruments and reverse repurchase agreements.

Nasdaq Clearing has invested the total cash contributions of \$3,098 million as of June 30, 2020 and \$2,996 million as of December 31, 2019, in accordance with its investment policy as follows:

	June 30, 2020		Dece	mber 31, 2019
		(in n	nillions	)
Demand deposits	\$	1,347	\$	1,328
Central bank certificates		597		896
European government debt securities		460		508
Reverse repurchase agreements		443		116
Supranationals and state owned enterprise debt securities		251		148
Total	\$	3,098	\$	2,996

In the investment activity related to default fund and margin contributions, we are exposed to counterparty risk related to reverse repurchase agreement transactions, which reflect the risk that the counterparty might become insolvent and, thus, fail to meet its obligations to Nasdaq Clearing. We mitigate this risk by only engaging in transactions with high credit quality reverse repurchase agreement counterparties and by limiting the acceptable collateral under the reverse repurchase agreement to high quality issuers, primarily government securities and other securities explicitly guaranteed by a government. The value of the underlying security is monitored during the lifetime of the contract, and in the event the market value of the underlying security falls below the reverse repurchase amount, our clearinghouse may require additional collateral or a reset of the contract.

# **Default Fund Contributions**

Required contributions to the default funds are proportional to the exposures of each clearing member. When a clearing member is active in more than one market, contributions must be made to all markets' default funds in which the member is active. Clearing members' eligible contributions may include cash and non-cash contributions. Cash contributions received are held in cash or invested by Nasdaq Clearing, in accordance with its investment policy, either in highly rated government debt securities, time deposits, central bank certificates or reverse repurchase agreements with highly rated government debt securities as collateral. Nasdaq Clearing maintains and manages all cash deposits related to margin collateral. All risks and rewards of collateral ownership, including interest, belong to Nasdaq Clearing. Clearing members' cash contributions are included in default funds and margin deposits in the Condensed Consolidated Balance Sheets as both a current asset and a current liability. Non-cash contributions include highly rated government debt securities that must meet specific criteria approved by Nasdaq Clearing. Non-cash contributions are pledged assets that are not recorded in the Condensed Consolidated Balance Sheets as Nasdaq Clearing does not take legal ownership of these assets and the risks and rewards remain with the clearing members. These balances may fluctuate over time due to changes in the amount of deposits required and whether members choose to provide cash or non-cash contributions. Assets pledged are held at a nominee account in Nasdaq Clearing's name for the benefit of the clearing members and are immediately accessible by Nasdaq Clearing in the event of a default. In addition to clearing members' required contributions to the liability waterfall, Nasdaq Clearing is also required to contribute capital to the liability waterfall and overall regulatory capital as specified under its clearinghouse rules. As of June 30, 2020, Nasdaq Clearing committed capital totaling \$153 million to the liability waterfall and overall regulatory capital, in the form of government debt securities, which are recorded as financial investments in the Condensed Consolidated Balance Sheets. The combined regulatory capital of the clearing members and Nasdaq Clearing is intended to secure the obligations of a clearing member exceeding such member's own margin and default fund deposits and may be used to cover losses sustained by a clearing member in the event of a default.

# Margin Deposits

Nasdaq Clearing requires all clearing members to provide collateral, which may consist of cash and non-cash contributions, to guarantee performance on the clearing members' open positions, or initial margin. In addition, clearing members must also provide collateral to cover the daily margin call if needed. See "Default Fund Contributions" above for further discussion of cash and noncash contributions.

Similar to default fund contributions, Nasdaq Clearing maintains and manages all cash deposits related to margin collateral. All risks and rewards of collateral ownership, including interest, belong to Nasdaq Clearing and are recorded in revenues. These cash deposits are recorded in default funds and margin deposits in the Condensed Consolidated Balance Sheets as both a current asset and a current liability. Pledged margin collateral is not recorded in our Condensed Consolidated Balance Sheets as all risks and rewards of collateral ownership, including interest, belong to the counterparty. Assets pledged are held at a nominee account in Nasdaq Clearing's name for the benefit of the clearing members and are immediately accessible by Nasdaq Clearing in the event of a default.

Nasdaq Clearing marks to market all outstanding contracts and requires payment from clearing members whose positions have lost value. The mark-to-market process helps identify any clearing members that may not be able to satisfy their financial obligations in a timely manner allowing Nasdaq Clearing the ability to mitigate the risk of a clearing member defaulting due to exceptionally large losses. In the event of a default, Nasdaq Clearing can access the defaulting member's margin and default fund deposits to cover the defaulting member's losses.

# **Regulatory Capital and Risk Management Calculations**

Nasdaq Clearing manages risk through a comprehensive counterparty risk management framework, which is comprised of policies, procedures, standards and financial resources. The level of regulatory capital is determined in accordance with Nasdaq Clearing's regulatory capital policy, as approved by the SFSA. Regulatory capital calculations are continuously updated through a proprietary capital-at-risk calculation model that establishes the appropriate level of capital.

As mentioned above, Nasdaq Clearing is the legal counterparty for each contract cleared and thereby guarantees the fulfillment of each contract. Nasdaq Clearing accounts for this guarantee as a performance guarantee. We determine the fair value of the performance guarantee by considering daily settlement of contracts and other margining and default fund requirements, the risk management program, historical evidence of default payments, and the estimated probability of potential default payouts. The calculation is determined using proprietary risk management software that simulates gains and losses based on historical market prices, extreme but plausible market scenarios, volatility and other factors present at that point in time for those particular unsettled contracts. Based on this analysis, excluding any liability related to the Nasdaq commodities clearing default (see discussion above), the estimated liability was nominal and no liability was recorded as of June 30, 2020.

# **Power of Assessment**

To further strengthen the contingent financial resources of the clearinghouse, Nasdaq Clearing has power of assessment that provides the ability to collect additional funds from its clearing members to cover a defaulting member's remaining obligations up to the limits established under the terms of the clearinghouse rules. The power of assessment corresponds to 100.0% of the clearing member's aggregate contribution to the financial, commodities and seafood markets' default funds.

# Liability Waterfall

The liability waterfall is the priority order in which the capital resources would be utilized in the event of a default where the defaulting clearing member's collateral would not be sufficient to cover the cost to settle its portfolio. If a default occurs and the defaulting clearing member's collateral, including cash deposits and pledged assets, is depleted, then capital is utilized in the following amount and order:

- junior capital contributed by Nasdaq Clearing, which totaled \$34 million as of June 30, 2020;
- a loss sharing pool related only to the financial market that is contributed to by clearing members and only applies if the defaulting member's portfolio includes interest rate swap products;
- specific market default fund where the loss occurred (i.e., the financial, commodities, or seafood market), which includes capital contributions of the clearing members on a pro-rata basis;
- senior capital contributed to each specific market by Nasdaq Clearing, calculated in accordance with clearinghouse rules, which totaled \$22 million as of June 30, 2020; and
- mutualized default fund, which includes capital contributions of the clearing members on a pro-rata basis.

If additional funds are needed after utilization of the liability waterfall, then Nasdaq Clearing will utilize its power of assessment and additional capital contributions will be required by non-defaulting members up to the limits established under the terms of the clearinghouse rules.

In addition to the capital held to withstand counterparty defaults described above, Nasdaq Clearing also has committed capital of \$97 million to ensure that it can handle an orderly wind-down of its operation, and that it is adequately protected against investment, operational, legal, and business risks.

#### Market Value of Derivative Contracts Outstanding

The following table includes the market value of derivative contracts outstanding prior to netting:

	June 30, 2020
	(in millions)
Commodity and seafood options, futures and forwards <sup>(1)(2)(3)</sup>	\$ 238
Fixed-income options and futures <sup>(1)(2)</sup>	813
Stock options and futures <sup>(1)(2)</sup>	172
Index options and futures <sup>(1)(2)</sup>	96
Total	\$ 1,319

<sup>(1)</sup> We determined the fair value of our option contracts using standard valuation models that were based on market-based observable inputs including implied volatility, interest rates and the spot price of the underlying instrument.

- <sup>(2)</sup> We determined the fair value of our futures contracts based upon quoted market prices and average quoted market yields.
- <sup>(3)</sup> We determined the fair value of our forward contracts using standard valuation models that were based on market-based observable inputs including LIBOR rates and the spot price of the underlying instrument.

#### **Derivative Contracts Cleared**

The following table includes the total number of derivative contracts cleared through Nasdaq Clearing for the six months ended June 30, 2020 and 2019:

	June 30, 2020	June 30, 2019
Commodity and seafood options, futures and forwards <sup>(1)</sup>	348,487	267,006
Fixed-income options and futures	11,674,517	11,565,386
Stock options and futures	10,376,083	12,476,329
Index options and futures	30,327,232	23,877,389
Total	52,726,319	48,186,110

(1) The total volume in cleared power related to commodity contracts was 475 Terawatt hours (TWh) for the six months ended June 30, 2020 and 420 TWh for the six months ended June 30, 2019.

The outstanding contract value of resale and repurchase agreements was \$1.4 billion as of June 30, 2020 and \$3.8 billion as of June 30, 2019. The total number of contracts cleared was 2,635,348 for the six months ended June 30, 2020 and was 3,787,315 for the six months ended June 30, 2019.

#### 15. Leases

We have operating leases which are primarily real estate leases for our U.S. and European headquarters and for general office space. The following table provides supplemental balance sheet information related to Nasdaq's operating leases:

Leases	Balance Sheet Classification		June 30, Decen 2020 2			
		_	(in m	nillions	)	
Assets:						
Operating lease assets	Operating lease assets	\$	405	\$	346	
Liabilities:						
Current lease liabilities	Other current liabilities	\$	57	\$	61	
Non-current lease	Operating lease					
liabilities	liabilities		403		331	
Total lease liabilities		\$	460	\$	392	

The following table summarizes Nasdaq's lease cost:

	Three Months Ended June 30,				Six Months Ended June 30,					
	2020 2019		2	2020	2	019				
				lions	)					
Operating lease cost <sup>(1)</sup>	\$	21	\$	19	\$	41	\$	39		
Variable lease cost		6		7		12		12		
Sublease income		(1)		(2)		(2)		(3)		
Total lease cost	\$	26	\$	24	\$	51	\$	48		

<sup>(1)</sup> Includes short-term lease cost, which was immaterial.

The following table reconciles the undiscounted cash flows for each of the first five years and total of the remaining years to the operating lease liabilities recorded in our Condensed Consolidated Balance Sheets.

	Jun	e 30, 2020
	(in	millions)
2020 <sup>(1)</sup>	\$	37
2021		69
2022		53
2023		49
2024		43
Thereafter		340
Total lease payments		591
Less: interest <sup>(2)</sup>		(131)
Present value of lease liabilities <sup>(3)</sup>	\$	460

<sup>(1)</sup> Represents the estimated lease payments to be made for the remaining six months of 2020.

<sup>(2)</sup> Calculated using the interest rate for each lease.

<sup>(3)</sup> Includes the current portion of \$57 million.

Total lease payments in the above table exclude \$8 million of legally binding minimum lease payments for leases signed but not yet commenced. These leases will commence in November 2020 and January 2021 with lease terms of 5 years.

The following table provides information related to Nasdaq's lease term and discount rate:

	June 30, 2020
Weighted-average remaining lease term	
(in years)	11.7
Weighted-average discount rate	4.2 %

The following table provides supplemental cash flow information related to Nasdaq's operating leases:

	Six Months Ended June 30						
	2	020	2019				
		)					
Cash paid for amounts included in the measurement of operating lease liabilities	\$	39	\$	38			
Lease assets obtained in exchange for new operating lease liabilities	\$	94	\$	20			

#### 16. Income Taxes

#### **Income Tax Provision**

The following table shows our income tax provision and effective tax rate:

	Three Months Ended June 30,						
		2020		2019	Percentage Change		
		(in mi					
Income tax provision	\$	75	\$	65	15.4%		
Effective tax rate		23.7%		27.2%			
	S	Six Months E	nded	June 30,	Percentage		
	2020 2019				rercentage		
		2020		2019	Change		
			illions		Change		
Income tax provision	\$		illions \$		<u>Change</u> 10.7%		

The lower effective tax rate in the second quarter was primarily due to a tax benefit recorded in 2020 for compensation deductions which were determined to be allowable in the current period. The higher effective tax rate in the first six months of 2020 is primarily due to a tax benefit recorded in 2019 from a dividends received deduction related to capital distributions from the OCC.

The effective tax rate may vary from period to period depending on, among other factors, the geographic and business mix of earnings and losses. These same and other factors, including history of pre-tax earnings and losses, are taken into account in assessing the ability to realize deferred tax assets.

#### **Tax Audits**

Nasdaq and its eligible subsidiaries file a consolidated U.S. federal income tax return and applicable state and local income tax returns and non-U.S. income tax returns. We are subject to examination by federal, state and local, and foreign tax authorities. Federal income tax returns for the years 2008

through 2016 are currently under examination by the Internal Revenue Service and we are subject to examination by the Internal Revenue Service for 2017 and 2018. Several state tax returns are currently under examination by the respective tax authorities for the years 2007 through 2018. Non-U.S. tax returns are subject to examination by the respective tax authorities for the years 2013 through 2018. We regularly assess the likelihood of additional assessments by each jurisdiction and have established tax reserves that we believe are adequate in relation to the potential for additional assessments. Examination outcomes and the timing of examination settlements are subject to uncertainty. Although the results of such examinations may have an impact on our unrecognized tax benefits, we do not anticipate that such impact will be material to our consolidated financial position or results of operations. We do not expect to settle any material tax audits in the next twelve months.

We are subject to examination by federal, state and local, and foreign tax authorities. We regularly assess the likelihood of additional assessments by each jurisdiction and have established tax reserves that we believe are adequate in relation to the potential for additional assessments. We believe that the resolution of tax matters will not have a material effect on our financial condition but may be material to our operating results for a particular period and the effective tax rate for that period.

#### 17. Commitments, Contingencies and Guarantees

#### **Guarantees Issued and Credit Facilities Available**

In addition to the default fund contributions and margin collateral pledged by clearing members discussed in Note 14, "Clearing Operations," we have obtained financial guarantees and credit facilities which are guaranteed by us through counter indemnities, to provide further liquidity related to our clearing businesses. Financial guarantees issued to us totaled \$11 million as of June 30, 2020 and December 31, 2019. As discussed in "Other Credit Facilities," of Note 8, "Debt Obligations," we also have credit facilities primarily related to our Nasdaq Clearing operations, which are available in multiple currencies, and totaled \$205 million as of June 30, 2020 and \$203 million as of December 31, 2019 in available liquidity, none of which was utilized as of June 30, 2020, and of which \$15 million was utilized as of December 31, 2019.

Execution Access is an introducing broker which operates the trading platform for our Fixed Income business to trade in U.S. Treasury securities. Execution Access has a clearing arrangement with Industrial and Commercial Bank of China Financial Services LLC, or ICBC. As of June 30, 2020, we have contributed \$10 million of clearing deposits to ICBC in connection with this clearing arrangement. These deposits are recorded in other current assets in our Condensed Consolidated Balance Sheets. Some of the trading activity in Execution Access is cleared by ICBC through the Fixed Income Clearing Corporation, with ICBC acting as agent. Execution Access assumes the counterparty risk of clients that do not clear through the Fixed Income Clearing Corporation. Counterparty risk of clients exists for Execution

Access between the trade date and the settlement date of the individual transactions, which is at least one business day (or more, if specified by the U.S. Treasury issuance calendar). Counterparties that do not clear through the Fixed Income Clearing Corporation are subject to a credit due diligence process and may be required to post collateral, provide principal letters, or provide other forms of credit enhancement to Execution Access for the purpose of mitigating counterparty risk. Daily position trading limits are also enforced for such counterparties.

We believe that the potential for us to be required to make payments under these arrangements is mitigated through the pledged collateral and our risk management policies. Accordingly, no contingent liability is recorded in the Condensed Consolidated Balance Sheets for these arrangements. However, no guarantee can be provided that these arrangements will at all times be sufficient.

#### **Other Guarantees**

Through our clearing operations in the financial markets, Nasdaq Clearing is the legal counterparty for, and guarantees the performance of, its clearing members. See Note 14, "Clearing Operations," for further discussion of Nasdaq Clearing performance guarantees.

We have provided a guarantee related to lease obligations for The Nasdaq Entrepreneurial Center, Inc., which is a not-forprofit organization designed to convene, connect and engage aspiring and current entrepreneurs. This entity is not included in the consolidated financial statements of Nasdaq.

We believe that the potential for us to be required to make payments under these arrangements is unlikely. Accordingly, no contingent liability is recorded in the Condensed Consolidated Balance Sheets for the above guarantees.

#### **Non-Cash Contingent Consideration**

As part of the purchase price consideration of a prior acquisition, we have agreed to future annual issuances of 992,247 shares of Nasdaq common stock which approximated certain tax benefits associated with the transaction. Such contingent future issuances of Nasdaq common stock will be issued annually through 2027 if Nasdaq's total gross revenues equal or exceed \$25 million in each such year. The contingent future issuances of Nasdaq common stock are subject to anti-dilution protections and acceleration upon certain events.

# **Routing Brokerage Activities**

One of our broker-dealer subsidiaries, Nasdaq Execution Services, provides a guarantee to securities clearinghouses and exchanges under its standard membership agreements, which require members to guarantee the performance of other members. If a member becomes unable to satisfy its obligations to a clearinghouse or exchange, other members would be required to meet its shortfalls. To mitigate these performance risks, the exchanges and clearinghouses often require members to post collateral, as well as meet certain minimum financial standards. Nasdaq Execution Services' maximum potential liability under these arrangements cannot be quantified. However, we believe that the potential for Nasdaq Execution Services to be required to make payments under these arrangements is unlikely. Accordingly, no contingent liability is recorded in the Condensed Consolidated Balance Sheets for these arrangements.

#### Legal and Regulatory Matters

#### Litigation

As previously disclosed, we are named as one of many defendants in City of Providence v. BATS Global Markets, Inc., et al., 14 Civ. 2811 (S.D.N.Y.), which was filed on April 18, 2014 in the United States District Court for the Southern District of New York. The district court appointed lead counsel, who filed an amended complaint on September 2, 2014. The amended complaint names as defendants seven national exchanges, as well as Barclays PLC, which operated a private alternative trading system. On behalf of a putative class of securities traders, the plaintiffs allege that the defendants engaged in a scheme to manipulate the markets through high-frequency trading; the amended complaint asserts claims against us under Section 10(b) of the Exchange Act and Rule 10b-5, as well as under Section 6(b) of the Exchange Act. The plaintiffs seek injunctive and monetary relief of an unspecified amount. We filed a motion to dismiss the amended complaint on November 3, 2014. In response, the plaintiffs filed a second amended complaint on November 24, 2014, which names the same defendants and alleges essentially the same violations. We then filed a motion to dismiss the second amended complaint on January 23, 2015. On August 26, 2015, the district court entered an order dismissing the second amended complaint in its entirety. The plaintiffs appealed the judgment of dismissal to the United States Court of Appeals for the Second Circuit (although opting not to appeal the dismissal with respect to Barclays PLC or the dismissal of claims under Section 6(b) of the Exchange Act). On December 19, 2017, the Second Circuit issued an opinion vacating the district court's judgment of dismissal and remanding to the district court for further proceedings. On May 18, 2018, the exchanges filed a motion to dismiss the amended complaint, raising issues not addressed in the proceedings to date. On May 28, 2019, the district court denied the exchanges' renewed motion to dismiss. The parties are currently engaged in the discovery process. On June 17, 2019, the exchanges filed a motion to certify the district court's order for immediate review by the Second Circuit and on July 16, 2019, the district court denied the motion. Given the preliminary nature of the proceedings, we are unable to estimate what, if any, liability may result from this litigation. However, we believe that the claims are without merit and will continue to litigate vigorously.

# Nasdaq Commodities Clearing Default

During September 2018, a clearing member of Nasdaq Clearing's commodities market was declared in default. We have been cooperating fully with the SFSA in the associated regulatory audits. While we are currently unable to predict the final outcome of this matter, it could include penalties, such as a fine. We do not expect this matter will have a material impact on our consolidated financial statements. See "Nasdaq Commodities Clearing Default," of Note 14, "Clearing Operations," for further information on this event.

# SEC Decisions

In recent years, certain industry groups have challenged the level of fees that U.S. exchanges charge for market data and connectivity. In October 2018, the SEC reversed a prior administrative decision and found that Nasdaq had not met a burden of demonstrating that certain challenged fees were fair and reasonable. In addition, the SEC remanded a series of additional challenges to market data and connectivity fees back to Nasdaq for further consideration. On June 5, 2020, a three-judge panel of the U.S. Court of Appeals for the District of Columbia Circuit vacated both SEC decisions, finding that the SEC lacked authority to review fees under the statutory provisions that it had relied upon. The Court's decisions are subject to discretionary review by the U.S. Supreme Court, but no party has petitioned for such review to date.

# **Other Matters**

Except as disclosed above and in prior reports filed under the Exchange Act, we are not currently a party to any litigation or proceeding that we believe could have a material adverse effect on our business, consolidated financial condition, or operating results. However, from time to time, we have been threatened with, or named as a defendant in, lawsuits or involved in regulatory proceedings.

In the normal course of business, Nasdaq discusses matters with its regulators raised during regulatory examinations or otherwise subject to their inquiries. Management believes that censures, fines, penalties or other sanctions that could result from any ongoing examinations or inquiries will not have a material impact on its consolidated financial position or results of operations. However, we are unable to predict the outcome or the timing of the ultimate resolution of these matters, or the potential fines, penalties or injunctive or other equitable relief, if any, that may result from these matters.

# **Tax Audits**

We are engaged in ongoing discussions and audits with taxing authorities on various tax matters, the resolutions of which are uncertain. Currently, there are matters that may lead to assessments, some of which may not be resolved for several years. Based on currently available information, we believe we have adequately provided for any assessments that could result from those proceedings where it is more likely than not that we will be assessed. We review our positions on these matters as they progress. See "Tax Audits," of Note 16, "Income Taxes," for further discussion.

# 18. Business Segments

We manage, operate and provide our products and services in four business segments: Market Services, Corporate Services, Information Services and Market Technology. See Note 1, "Organization and Nature of Operations," for further discussion of our reportable segments.

Our management allocates resources, assesses performance and manages these businesses as four separate segments. We evaluate the performance of our segments based on several factors, of which the primary financial measure is operating income. Results of individual businesses are presented based on our management accounting practices and structure. Our chief operating decision maker does not review total assets or statements of income below operating income by segments as key performance metrics; therefore, such information is not presented below. The following table presents certain information regarding our business segments for the three and six months ended June 30, 2020 and 2019:

	Market Services	Corporate Services	formation Services		Aarket chnology	С	orporate Items	Co	nsolidated
			(in mi	llions)	)				
Three Months Ended June 30, 2020									
Total revenues	\$ 975	\$ 126	\$ 213	\$	84	\$	—	\$	1,398
Transaction-based expenses	 (699)	 	 						(699)
Revenues less transaction-based expenses	276	126	213		84		_		699
Operating income (loss)	\$ 176	\$ 49	\$ 132	\$	15	\$	(57)	\$	315
Three Months Ended June 30, 2019									
Total revenues	\$ 665	\$ 123	\$ 194	\$	79	\$		\$	1,061
Transaction-based expenses	(438)								(438)
Revenues less transaction-based expenses	227	123	194		79				623
Operating income (loss)	\$ 127	\$ 44	\$ 122	\$	8	\$	(45)	\$	256
Six Months Ended June 30, 2020	 	 	 						
Total revenues	\$ 1,908	\$ 254	\$ 424	\$	165	\$		\$	2,751
Transaction-based expenses	(1,351)								(1,351)
Revenues less transaction-based expenses	 557	 254	424		165				1,400
Operating income (loss)	\$ 354	\$ 94	\$ 266	\$	23	\$	(147)	\$	590
Six Months Ended June 30, 2019	 	 	 			-			
Total revenues	\$ 1,304	\$ 243	\$ 387	\$	156	\$	10	\$	2,100
Transaction-based expenses	(843)								(843)
Revenues less transaction-based expenses	461	243	387		156		10		1,257
Operating income (loss)	\$ 263	\$ 87	\$ 246	\$	15	\$	(80)	\$	531

Certain amounts are allocated to corporate items in our management reports as we believe they do not contribute to a meaningful evaluation of a particular segment's ongoing operating performance. These items, which are shown in the table below, include the following:

Amortization expense of acquired intangible assets: We amortize intangible assets acquired in connection with various acquisitions. Intangible asset amortization expense can vary from period to period due to episodic acquisitions completed, rather than from our ongoing business operations. As such, if intangible asset amortization is included in performance measures, it is more difficult to assess the dayto-day operating performance of the segments, and the relative operating performance of the segments between periods. Management does not consider intangible asset amortization expense for the purpose of evaluating the performance of our segments or their managers or when making decisions to allocate resources. Therefore, we believe performance measures excluding intangible asset amortization expense provide management with a useful representation of our segments' ongoing activity in each period.

*Merger and strategic initiatives expense:* We have pursued various strategic initiatives and completed acquisitions and divestitures in recent years that have resulted in expenses which would not have otherwise been incurred. These expenses generally include integration costs, as well as legal, due diligence and other third party transaction costs. The

frequency and the amount of such expenses vary significantly based on the size, timing and complexity of the transaction. Management does not consider merger and strategic initiatives expense for the purpose of evaluating the performance of our segments or their managers or when making decisions to allocate resources. Therefore, we believe performance measures excluding merger and strategic initiatives expense provide management with a useful representation of our segments' ongoing activity in each period.

*Restructuring charges:* We initiated the transition of certain technology platforms to advance our strategic opportunities as a technology and analytics provider and continue the realignment of certain business areas. See Note 19, "Restructuring Charges," for further discussion of our 2019 restructuring plan. We believe performance measures excluding restructuring charges provide management with a useful representation of our segments' ongoing activity in each period.

2019 divestiture: We have included in corporate items the revenues and expenses of BWise which were part of the Corporate Solutions business within our Corporate Services segment as BWise was sold in March 2019. See "2019 Divestiture," of Note 4, "Acquisitions and Divestiture," for further discussion.

Other significant items: We have included certain other charges or gains in corporate items, to the extent we believe

they should be excluded when evaluating the ongoing operating performance of each individual segment. For the three and six months ended June 30, 2020, other significant items included a loss on extinguishment of debt and charitable contributions made to the Nasdaq Foundation, COVID-19 response and relief efforts and social justice charities which are recorded in general, administrative and other expense in our Condensed Consolidated Statements of Income.

Accordingly, we do not allocate these costs for purposes of disclosing segment results because they do not contribute to a meaningful evaluation of a particular segment's ongoing operating performance.

#### \* \* \* \* \* \*

A summary of our corporate items is as follows:

	Three Months Ended June 30,				Six Months Ended June 30,				
	2	2020		9	2020		2019		
						(in millions)			
Revenues - divested business	\$		\$		\$	\$	10		
Expenses:									
Amortization expense of acquired intangible assets		26		26	50		51		
Merger and strategic initiatives expense		4		5	10		14		
Restructuring charges		13			25				
Extinguishment of debt				11	36		11		
Charitable donations		12			17				
Expenses - divested business							8		
Other		2		3	9		6		
Total expenses		57		45	147		90		
Operating loss	\$	(57)	\$	(45)	\$ (147)	\$	(80)		

For further discussion of our segments' results, see "Item 7. Management's Discussion and Analysis of Financial Condition and Results of Operations-Segment Operating Results."

#### **19. Restructuring Charges**

In September 2019, we initiated the transition of certain technology platforms to advance the company's strategic opportunities as a technology and analytics provider and continue the re-alignment of certain business areas. In connection with these restructuring efforts, we are retiring certain elements of our marketplace infrastructure and technology product offerings as we implement NFF and other technologies internally and externally. This represents a fundamental shift in our strategy and technology as well as executive re-alignment. As a result of these actions, we expect to incur \$90 million to \$100 million in pre-tax charges over a two year period related primarily to non-cash items such as asset impairments, accelerated depreciation as well as third-party consulting costs. Severance and employee-related charges also will be incurred. Restructuring charges are recorded on restructuring plans that have been committed to by management and are, in part, based upon management's best estimates of future events.

The following table presents a summary of the 2019 restructuring plan charges in the Condensed Consolidated Statements of Income for the three and six months ended June 30, 2020 which primarily consisted of consulting services, asset impairment charges primarily related to capitalized software that was retired, and accelerated

depreciation expense on certain assets as a result of a decrease in their useful life.

	June 30, 2020					
		Months ided		Months nded		
	(in millions)					
Asset impairment charges and accelerated depreciation expense	\$	5	\$	8		
Consulting services		6		9		
Contract terminations		1		3		
Severance and employee-related costs		1		2		
Other				3		
Total restructuring charges	\$	13	\$	25		

## Item 2. Management's Discussion and Analysis of Financial Condition and Results of Operations

The following discussion and analysis of the financial condition and results of operations of Nasdaq should be read in conjunction with our condensed consolidated financial statements and related notes included in this Form 10-Q.

#### Impact of COVID-19 on Our Business

We continue to closely monitor developments related to COVID-19 and to assess its impact on our business. COVID-19 has caused significant economic and financial turmoil both in the U.S. and around the world. We have implemented risk management and contingency plans and have taken preventive measures and other precautions to maintain normal business operations. As COVID-19 spread across the world, we moved quickly to transition our global workforce to a remote operating environment, through a combination of work-from-home and split teams for critical on-site employees.

As of June 30, 2020, the vast majority of our global team remain working from home. For the limited staff around the world who are performing critical on-site functions in our offices, we have deployed extra precautions to protect their safety. We are working to reopen certain offices in a deliberate manner. The majority of our re-opened offices are located in countries or, in certain cases, cities with favorable health data. We will monitor conditions, guidance from health officials, and local regulations in these locations and, if circumstances change, we may close these offices again if necessary in order to safeguard our employees and stakeholders. We have reiterated to our global workforce that, through at least the end of 2020, an employee's return to the office from remote work is entirely voluntary.

During the second quarter of 2020, our operations have continued with minimal disruption. As of June 30, 2020, COVID-19 did not have a significant negative impact on our business operations, employee availability, financial condition, liquidity or cash flows.

As further discussed in Note 8, "Debt Obligations," to the condensed consolidated financial statements and Item 2. "Management's Discussion and Analysis of Financial Condition and Results of Operations-Liquidity and Capital Resources," given the market uncertainties posed by COVID-19 and related economic impacts, in March 2020, we took actions to strengthen our liquidity and cash position and address refinancing risks and borrowed \$799 million under the revolving credit commitment of the 2017 Credit Facility. In April 2020, we further enhanced the strength of our balance sheet and issued the 2050 Notes. We used the net proceeds from this offering to repay a portion of amounts previously borrowed under the 2017 Credit Facility, and in June 2020 the remaining outstanding amount under the 2017 Credit Facility was repaid using cash on hand. Additionally, during June 2020, we repaid all of our outstanding commercial paper borrowings.

Although we have not experienced any significant negative impacts to our operations as a result of COVID-19, due to the continuing effect of the pandemic, particularly in the United States, it is possible that the outbreak may impact our results of operations for the remainder of the year and possibly beyond as an economic downturn could adversely impact the demand for our services. The current, and potential, impact to each of our segments is discussed below.

#### Market Services

We believe that it is difficult to predict trading volumes from quarter to quarter. Trading volumes, particularly in equity and equity-linked derivatives, were unusually high during the second quarter of 2020. We believe that this increased volume was due to the implications of the pandemic and significant sector rotations in the market, such as increased demand for technology and healthcare. We continue to believe that the combination of continued global economic uncertainty, and the upcoming U.S. election, may lead to elevated volumes for our markets in the months ahead. However, there is no assurance that volumes will continue at this level during the remainder of 2020.

#### Corporate Services

In Listing Services, we experienced increased demand for IPOs in the second quarter of 2020 compared with the first quarter of 2020. We remain positive regarding our listed issuer base due to the increase in IPOs and the pipeline for new offerings, but we cannot predict investor demand for new IPOs for the remainder of the year, and we believe investor demand may be reduced in the period prior to the U.S. election due to macroeconomic uncertainties.

In Corporate Solutions, we have seen increased demand for our investor relations advisory services, which assist our corporate clients in analyzing their investor bases and understanding buy-side priorities, as well as rising demand for our ESG solutions. However, we have experienced reduced demand from certain customers that have been significantly adversely affected by COVID-19, including our customers in the travel, retail, and energy sectors. We have observed that sales cycles with customer prospects are longer as a result of operating in a virtual environment. We continue to work with our affected customers regarding their payment obligations to ensure the long-term success of these customer relationships.

#### Information Services

In our Information Services segment, we continue to experience varied implications of the current environment on each of our businesses.

Our Market Data business has demonstrated resilience and a stable performance, but is not completely immune when economic downturns are more protracted. Our Index business continues to demonstrate strong resilience and growth. This business has benefited from inflows into Nasdaq-licensed ETPs, continued growth in the volumes of Nasdaq-listed futures, and from the market rebound. In particular, we have observed strong net inflows to our flagship index, the Nasdaq 100. While this business is sensitive to reversals in exogenous market beta and futures volume trends, we believe that the second quarter's positive results may result in continued positive results for the remainder of the year.

In our Investment Data & Analytics business, while growth in eVestment has been impacted by reduced customer demand, the addition of the Solovis offerings provides us with additional opportunities to expand our solutions and usage for our eVestment customers.

#### Market Technology

In our Market Technology segment, our large, diverse, and well-established customer base across market infrastructure operators and banks and brokers, with long-term contracts, has helped support this business during the current environment.

During the second quarter of 2020, our technical support teams have continued to adapt to a remote work environment to support our customers. We have observed increased interest from customers in our nextgeneration technology, particularly the SaaS capabilities we have developed for our market infrastructure and surveillance products, which assist our customers with the challenges of scalability and flexibility concerns arising from the effects of COVID-19.

However, implementation projects and new order intake levels have been affected and we continue to face shortterm, logistical growth challenges for this business that may moderate the revenue growth of the Market Technology business in 2020.

#### **Our Community Initiatives**

The second quarter was marked not only by the widespread impact of the global COVID-19 health crisis, but also by the increased focus on inequality and social injustice in communities throughout the United States. We are committed to creating lasting, positive change within our company and the communities we serve. In June 2020, we announced actions to strengthen our continued commitment to diversity and inclusion. We pledged \$3 million in cash donations to organizations serving underserved, minority communities in fighting the impact of the health crisis, and we increased our resources devoted to our internal programs, which include programs focused on diversity-oriented professional development, the employee experience, and talent acquisition, as we continue to foster a diverse and inclusive corporate culture. Additionally, we contributed \$10 million to support the Nasdaq Foundation and plan to annually fund the Nasdag Foundation with approximately one guarter of one percent of our operating profits beginning in 2021.

#### Nasdaq's Operating Results Key Drivers

The following table includes key drivers for our Market Services, Corporate Services, Information Services and Market Technology segments. In evaluating the performance of our business, our senior management closely evaluates these key drivers.

	Three	Months	Ended J	une 30,	5	Six Months <b>F</b>	l June 30,	
	20	20	20	)19		2020		2019
Market Services								
Equity Derivative Trading and Clearing								
U.S. equity options								
Total industry average daily volume (in millions)		6.6		7.3		26.0		17.3
Nasdaq PHLX matched market share		1.4%	1	6.0%		12.1%		16.0%
The Nasdaq Options Market matched market share		0.4%		8.9%		10.5%		9.1%
Nasdaq BX Options matched market share		0.2%		0.2%		0.2%		0.3%
Nasdaq ISE Options matched market share		8.3%		9.3%		8.3%		8.9%
Nasdaq GEMX Options matched market share		5.6%		3.9%		4.7%		4.0%
Nasdaq MRX Options matched market share		0.5%		0.2%		0.5%		0.2%
Total matched market share executed on Nasdaq's exchanges	3	6.4%	3	38.5%		36.3%		38.5%
Nasdaq Nordic and Nasdaq Baltic options and futures								
Total average daily volume of options and futures contracts <sup>(1)</sup>	292	,551	384	,692	3	377,201		368,561
Cash Equity Trading								
Total U.Slisted securities								
Total industry average daily share volume (in billions)	12	.35	6	5.93		11.67		7.22
Matched share volume (in billions)	14	2.7	8	37.7		269.9		178.2
The Nasdaq Stock Market matched market share	1	6.8%	]	7.5%		16.8%		17.2%
Nasdaq BX matched market share		0.9%		1.8%		1.1%		2.0%
Nasdaq PSX matched market share		0.6%		0.8%		0.6%		0.7%
Total matched market share executed on Nasdaq's exchanges	1	8.3%	2	20.1%		18.5%		19.9%
Market share reported to the FINRA/Nasdaq Trade Reporting Facility	3	1.5%	2	29.9%		30.9%		29.8%
Total market share <sup>(2)</sup>	4	9.8%	4	50.0%		49.4%		49.7%
Nasdaq Nordic and Nasdaq Baltic securities								
Average daily number of equity trades executed on Nasdaq's exchanges	937	,245	581	,987	9	980,637		577,963
Total average daily value of shares traded (in billions)	\$	5.6	\$	4.6	\$	6.0	\$	4.8
Total market share executed on Nasdaq's exchanges	7	6.4%	7	70.3%		75.5%		68.6%
FICC								
<u>Fixed Income</u>								
U.S. fixed income volume (\$ billions traded)	\$ 1,2	246	\$2,	921	\$	3,313	\$	5,636
Total average daily volume of Nasdaq Nordic and Nasdaq Baltic fixed income contracts	116	,057	126	5,323	1	15,586		121,128
<u>Commodities</u>								
Power contracts cleared (TWh) <sup>(3)</sup>	1	184		170		475		420
Corporate Services								
<u>IPOs</u>								
The Nasdaq Stock Market		42		60		69		97
Exchanges that comprise Nasdaq Nordic and Nasdaq Baltic <u>Total new listings</u>		9		14		16		18
The Nasdaq Stock Market <sup>(4)</sup>		55		81		111		140
Exchanges that comprise Nasdaq Nordic and Nasdaq Baltic <sup>(5)</sup>		13		19		22		28
Number of listed companies								
The Nasdaq Stock Market <sup>(6)</sup>	3.1	156	3.	080		3,156		3,080
Exchanges that comprise Nasdaq Nordic and Nasdaq Baltic <sup>(7)</sup>		042		029		1,042		1,029
Information Services	-,-		-,	0_2		1,0		1,0_2
Number of licensed ETPs	-	323		341		323		341
ETP AUM tracking Nasdaq indexes (in billions)		272		203	\$	272	\$	203
Market Technology			-		Ŷ	<b>_</b>	4	
Order intake (in millions) <sup>(8)</sup>	\$	38	\$	46	\$	116	\$	100
Annualized recurring revenue, or ARR (in millions) <sup>(9)</sup>		268		247	Ψ	N/M	Ψ	N/M
Annualized recurring revenue, or ARR (in minious)	Ψ 4	200	ψ	27/		1 1/ 1/1		1 1/ 1/1

<sup>(1)</sup> Includes Finnish option contracts traded on Eurex for which Nasdaq and Eurex have a revenue sharing arrangement.

- <sup>(2)</sup> Includes transactions executed on The Nasdaq Stock Market's, Nasdaq BX's and Nasdaq PSX's systems plus trades reported through the FINRA/Nasdaq Trade Reporting Facility.
- <sup>(3)</sup> Transactions executed on Nasdaq Commodities or OTC and reported for clearing to Nasdaq Commodities measured by Terawatt hours (TWh).
- <sup>(4)</sup> New listings include IPOs, including issuers that switched from other listing venues, closed-end funds and separately listed ETPs.
- <sup>(5)</sup> New listings include IPOs and represent companies listed on the Nasdaq Nordic and Nasdaq Baltic exchanges and companies on the alternative markets of Nasdaq First North.
- <sup>(6)</sup> Number of total listings on The Nasdaq Stock Market at period end, including 410 ETPs as of June 30, 2020 and 374 as of June 30, 2019.
- <sup>(7)</sup> Represents companies listed on the Nasdaq Nordic and Nasdaq Baltic exchanges and companies on the alternative markets of Nasdaq First North.
- <sup>(8)</sup> Total contract value of orders signed during the period.
- (9) ARR for a given period is the annualized revenue of active Market Technology support and SaaS subscription contracts. ARR is currently one of our key performance metrics to assess the health and trajectory of our business. ARR does not have any standardized definition and is therefore unlikely to be comparable to similarly titled measures presented by other companies. ARR should be viewed independently of revenue and deferred revenue and is not intended to be combined with or to replace either of those items. ARR is not a forecast and the active contracts at the end of a reporting period used in calculating ARR may or may not be extended or renewed by our customers.

<sup>N/M</sup> Not meaningful.

\* \* \* \* \* \*

#### **Financial Summary**

The following table summarizes our financial performance for the three and six months ended June 30, 2020 as compared to the same periods in 2019. For a detailed discussion of our results of operations, see "Segment Operating Results" below.

	Three Months Ended June 30,			d June 30,	Percentage		Six Months E	nded	June 30,	Percentage	
		2020		2019	Change		2020		2019	Change	
	(i	n millions, ex amo	cept j unts)	per share			(in millions, example amou		er share		
Revenues less transaction-based expenses	\$	699	\$	623	12.2 %	\$	1,400	\$	1,257	11.4 %	
Operating expenses		384		367	4.6 %		810		726	11.6 %	
Operating income		315		256	23.0 %		590		531	11.1 %	
Interest expense		(26)		(31)	(16.1)%		(52)		(68)	(23.5)%	
Net gain on divestiture of business					<u>        %</u>		—		27	(100.0)%	
Net income from unconsolidated investees		26		10	160.0 %		43		55	(21.8)%	
Income before income taxes		316		239	32.2 %		589		552	6.7 %	
Income tax provision		75		65	15.4 %		145		131	10.7 %	
Net income attributable to Nasdaq	\$	241	\$	174	38.5 %	\$	444	\$	421	5.5 %	
Diluted earnings per share	\$	1.45	\$	1.04	39.4 %	\$	2.67	\$	2.52	6.0 %	
Cash dividends declared per common share	\$	0.49	\$	0.47	4.3 %	\$	0.96	\$	0.91	5.5 %	

In countries with currencies other than the U.S. dollar, revenues and expenses are translated using monthly average exchange rates. Impacts on our revenues less transaction-based expenses and operating income associated with fluctuations in foreign currency are discussed in more detail under "Item 3. Quantitative and Qualitative Disclosures about Market Risk."

#### **Segment Operating Results**

The following table shows our revenues by segment, transaction-based expenses for our Market Services segment and total revenues less transaction-based expenses:

	Three Months Ended June 30,				Percentage	S	ix Months E	Percentage			
	2020		2019		Change	2020		2019		Change	
		(in mi	illions	i)			(in mil	llions	5)		
Market Services	\$	975	\$	665	46.6 %	\$	1,908	\$	1,304	46.3 %	
Transaction-based expenses		(699)		(438)	59.6 %		(1,351)		(843)	60.3 %	
Market Services revenues less transaction-based expenses		276		227	21.6 %		557		461	20.8 %	
Corporate Services		126		123	2.4 %		254		243	4.5 %	
Information Services		213		194	9.8 %		424		387	9.6 %	
Market Technology		84		79	6.3 %		165		156	5.8 %	
Other revenues <sup>(1)</sup>		_			— %				10	(100.0)%	
Total revenues less transaction-based expenses	\$	699	\$	623	12.2 %	\$	1,400	\$	1,257	11.4 %	

(1) Includes the revenues from the BWise enterprise governance, risk and compliance software platform which was sold in March 2019. Prior to the sale date, these revenues were included in our Corporate Solutions business within our Corporate Services segment. See "2019 Divestiture," of Note 4, "Acquisitions and Divestiture," to the condensed consolidated financial statements for further discussion. The following charts show our Market Services, Corporate Services, Information Services, and Market Technology segments as a percentage of our total revenues less transaction-based expenses of \$699 million for the three months ended June 30, 2020, \$623 million for the three months ended June 30, 2019, \$1,400 million for the six months ended June 30, 2020, and \$1,257 million for the six months ended June 30, 2019:

Market

36.4%

Services:

Percentage of Revenues Less Transactionbased Expenses by Segment for the Three Months Ended June 30, 2020 Percentage of Revenues Less Transactionbased Expenses by Segment for the Three Months Ended June 30, 2019

Corporate

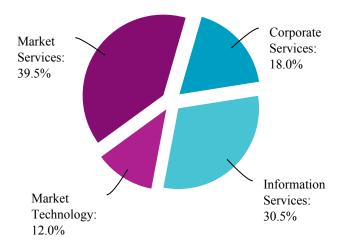
Services:

19.8%

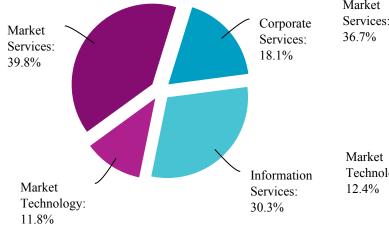
Information

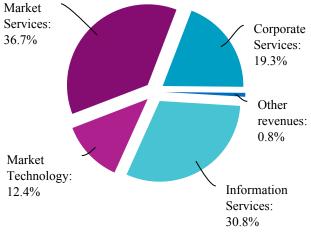
Services:

31.1%



Percentage of Revenues Less Transactionbased Expenses by Segment for the Six Months Ended June 30, 2020 Percentage of Revenues Less Transactionbased Expenses by Segment for the Six Months Ended June 30, 2019







38

#### MARKET SERVICES

The following table shows total revenues, transaction-based expenses, and total revenues less transaction-based expenses from our Market Services segment:

	Three Months Ended June 30,			D		Six Months End	D		
		2020		2019	Percentage Change		2020	2019	Percentage Change
		(in mi	llions	)		(in millio		ions)	
Market Services Revenues:									
Equity Derivative Trading and Clearing Revenues <sup>(1)</sup>	\$	297	\$	203	46.3 %	\$	583	\$ 396	47.2 %
Transaction-based expenses:									
Transaction rebates		(199)		(119)	67.2 %		(371)	(231)	60.6 %
Brokerage, clearance and exchange fees <sup>(1)</sup>		(15)		(12)	25.0 %		(35)	(21)	66.7 %
Equity derivative trading and clearing revenues less transaction- based expenses		83		72	15.3 %		177	144	22.9 %
-									
Cash Equity Trading Revenues <sup>(2)</sup>		590		372	58.6 %		1,147	724	58.4 %
Transaction-based expenses:									
Transaction rebates		(331)		(211)	56.9 %		(638)	(429)	48.7 %
Brokerage, clearance and exchange fees <sup>(2)</sup>		(153)		(95)	61.1 %		(306)	(160)	91.3 %
Cash equity trading revenues less transaction-based expenses		106		66	60.6 %		203	135	50.4 %
FICC Revenues		15		17	(11.8)%		33	38	(13.2)%
Transaction-based expenses:									
Transaction rebates		—		(1)	(100.0)%			(1)	(100.0)%
Brokerage, clearance and exchange fees		(1)			N/M		(1)	(1)	— %
FICC revenues less transaction- based expenses		14		16	(12.5)%		32	36	(11.1)%
Trade Management Services Revenues		73	_	73	<u> </u>		145	146	(0.7)%
Total Market Services revenues less transaction-based expenses	\$	276	\$	227	21.6 %	\$	557	\$ 461	20.8 %

(1) Includes Section 31 fees of \$14 million in the second quarter of 2020, \$31 million in the first six months of 2020, \$11 million in the second quarter of 2019, and \$19 million in the first six months of 2019. Section 31 fees are recorded as equity derivative trading and clearing revenues with a corresponding amount recorded in transaction-based expenses.

(2) Includes Section 31 fees of \$145 million in the second guarter of 2020, \$290 million in the first six months of 2020, \$90 million in the second quarter of 2019, and \$152 million in the first six months of 2019. Section 31 fees are recorded as cash equity trading revenues with a corresponding amount recorded in transaction-based expenses. N/M Not meaningful.

#### Equity Derivative Trading and Clearing Revenues

Equity derivative trading and clearing revenues and equity derivative trading and clearing revenues less transactionbased expenses increased in the second quarter and first six months of 2020 compared with the same periods in 2019. The increase in equity derivative trading and clearing revenues was primarily due to higher U.S. industry trading volumes, a higher U.S. gross capture rate, and higher Section 31 pass-through fee revenue, partially offset by lower overall U.S. matched market share executed on Nasdaq's exchanges. The increase in equity derivative trading and clearing revenues less transaction-based expenses was primarily due to higher U.S. industry trading volumes, partially offset by a lower U.S. net capture rate and lower overall U.S. matched market share executed on Nasdaq's exchanges.

Section 31 fees are recorded as equity derivative trading and clearing revenues with a corresponding amount recorded as transaction-based expenses. In the U.S., we are assessed these fees from the SEC and pass them through to our customers in the form of incremental fees. Pass-through fees can increase or decrease due to rate changes by the SEC, our percentage of the overall industry volumes processed on our systems, and differences in actual dollar value of shares traded. Since the amount recorded in revenues is equal to the amount recorded as transaction-based expenses, there is no impact on our revenues less transaction-based expenses. Section 31 fees increased in the second quarter and first six months of 2020 compared with the same periods in 2019 primarily due to higher average SEC fee rates and higher dollar value traded on Nasdaq's exchanges.

Transaction rebates, in which we credit a portion of the per share execution charge to the market participant, increased in the second quarter and first six months of 2020 compared with the same periods in 2019 primarily due to higher U.S. industry trading volumes and an increase in the U.S. rebate capture rate, partially offset by a decrease in our overall U.S. matched market share executed on Nasdaq's exchanges.

Brokerage, clearance and exchange fees increased in the second quarter and first six months of 2020 compared with the same periods in 2019 primarily due to higher Section 31 pass-through fees, as discussed above.

#### Cash Equity Trading Revenues

Cash equity trading revenues and cash equity trading revenues less transaction-based expenses increased in the second quarter and first six months of 2020 compared with the same periods in 2019 primarily due to higher U.S. and European industry trading volumes, partially offset by lower overall U.S. matched market share executed on Nasdaq's exchanges. Also contributing to the increase in cash equity trading revenues were higher Section 31 pass-through fee revenue and, for the first six months of 2020, a higher U.S. gross capture rate, while a higher net U.S. capture rate also contributed to the increase in cash equity trading revenues less transaction-based expenses for the second quarter and first six months of 2020.

Similar to equity derivative trading and clearing, in the U.S. we record Section 31 fees as cash equity trading revenues

with a corresponding amount recorded as transaction-based expenses. We are assessed these fees from the SEC and pass them through to our customers in the form of incremental fees. Since the amount recorded as revenues is equal to the amount recorded as transaction-based expenses, there is no impact on our revenues less transaction-based expenses. Section 31 fees increased in the second quarter and first six months of 2020 compared with the same periods in 2019, primarily due to higher average SEC fee rates and higher dollar value traded on Nasdaq's exchanges.

Transaction rebates increased in the second quarter and first six months of 2020 compared with the same period in 2019. For The Nasdaq Stock Market, Nasdaq PSX and Nasdaq CXC, we credit a portion of the per share execution charge to the market participant that provides the liquidity, and for Nasdaq BX and Nasdaq CX2, we credit a portion of the per share execution charge to the market participant that takes the liquidity. The increase in the second quarter and first six months of 2020 was primarily due to higher U.S. industry trading volumes, partially offset by lower overall U.S. matched market share executed on Nasdaq's exchanges and a lower rebate capture rate.

Brokerage, clearance and exchange fees increased in the second quarter and first six months of 2020 compared with the same periods in 2019 primarily due to higher Section 31 pass-through fees, as discussed above, and higher routing fees.

#### FICC Revenues

FICC revenues and FICC revenues less transaction-based expenses decreased in the second quarter and first six months of 2020 compared with the same periods in 2019 primarily due to lower U.S. fixed income products revenues and the sale of the core assets of our NFX business, partially offset by higher European products revenues.

#### Trade Management Services Revenues

Trade management services revenues were unchanged in the second quarter and decreased slightly in the first six months of 2020 compared with the same periods in 2019.

\* \* \* \* \* \*

#### **CORPORATE SERVICES**

The following table shows revenues from our Corporate Services segment:

	Th	Three Months Ended June 30,			Percentage	Six M	onths E	Percentage	
	2020 2019		2019	Change	2020		 2019	Change	
		(in mi	illions)						
<b>Corporate Services:</b>									
Listing Services	\$	74	\$	74	— %	\$	149	\$ 145	2.8 %
<b>Corporate Solutions</b>	\$	52	\$	49	6.1 %		105	 98	7.1 %
<b>Total Corporate Services</b>	\$	126	\$	123	2.4 %	\$	254	\$ 243	4.5 %

#### **Listing Services Revenues**

Listing services revenues were unchanged in the second quarter of 2020 and increased in the first six months of 2020 compared with the same periods in 2019. In both periods, revenues increased due to higher U.S. listings revenues. In the second quarter of

2020, the increase was offset by lower event-related revenues at the Nasdaq MarketSite and lower NPM program activity, both mainly due to the impact of COVID-19.

#### **Corporate Solutions Revenues**

Corporate solutions revenues increased in the second quarter and first six months of 2020 compared with the same periods in 2019 reflecting an increase in governance solutions revenues and investor relations intelligence revenues.

#### **INFORMATION SERVICES**

The following table shows revenues from our Information Services segment:

	Thi	Three Months Ended June 30,			Percentage		Six Months <b>E</b>	Percentage				
		2020		2019	Change	2020		2019		2020 2019		Change
		(in m	illions)				(in m	illions)				
Information Services:												
Market Data	\$	101	\$	100	1.0 %	\$	198	\$	200	(1.0)%		
Index		68		55	23.6 %		141		109	29.4 %		
Investment Data & Analytics		44		39	12.8 %		85		78	9.0 %		
<b>Total Information Services</b>	\$	213	\$	194	9.8 %	\$	424	\$	387	9.6 %		

#### Market Data Revenues

Market data revenues increased slightly in the second quarter of 2020 compared with the same period in 2019 primarily due to organic growth in U.S. proprietary products from new sales, including continued expansion geographically, partially offset by lower shared tape plan revenues. The slight decrease in the first six months of 2020 compared with the same period in 2019 was primarily due to lower underreported data usage, partially offset by new sales, including continued geographic expansion globally. primarily due to higher licensing revenue from higher average AUM in ETPs linked to Nasdaq indexes, higher licensing revenues from futures trading linked to the Nasdaq 100 Index, and higher index data revenues.

#### **Investment Data & Analytics Revenues**

Investment data & analytics revenues increased in the second quarter and first six months of 2020 compared with the same periods in 2019 primarily due to the acquisition of Solovis and growth in eVestment.

#### Index Revenues

Index revenues increased in the second quarter and first six months of 2020 compared with the same periods in 2019

\* \* \* \* \* \*

#### MARKET TECHNOLOGY

The following table shows revenues from our Market Technology segment:

	Thre	e Months	Ended	June 30,	Percentage	Six	Months E	Percentage		
	2	020		2019	Change				2019	Change
		(in m	illions)				(in m	illions)		
Market Technology	\$	84	\$	79	6.3 %	\$	165	\$	156	5.8 %

#### Market Technology Revenues

Market technology revenues increased in the second quarter and first six months of 2020 compared with the same periods in 2019. The increase in the second quarter was primarily due to an increase in SaaS surveillance revenues. The increase for the first six months was due to increases in SaaS surveillance revenues and software delivery and support projects.

#### **OTHER REVENUES**

Other revenues include the revenues from the BWise enterprise governance, risk and compliance software platform, which was sold in March 2019. Prior to the sale date, these revenues were included in our Corporate Solutions business. See "2019 Divestiture," of Note 4, "Acquisitions and Divestiture," to the condensed consolidated financial statements for further discussion of this divestiture.

#### Expenses

#### **Operating Expenses**

The following table shows our operating expenses:

	Th	ree Months	Ended	June 30,	D	Six Months Ended June 30,				D
		2020		2019	Percentage Change	2020		2019		Percentage Change
		(in mi	illions)				(in mi	illions)	)	
Compensation and benefits	\$	189	\$	169	11.8 %	\$	384	\$	344	11.6 %
Professional and contract services		31		30	3.3 %		58		68	(14.7)%
Computer operations and data communications		35		33	6.1 %		70		65	7.7 %
Occupancy		26		24	8.3 %		51		48	6.3 %
General, administrative and other		25		40	(37.5)%		86		56	53.6 %
Marketing and advertising		4		10	(60.0)%		14		20	(30.0)%
Depreciation and amortization		50		48	4.2 %		98		96	2.1 %
Regulatory		7		8	(12.5)%		14		15	(6.7)%
Merger and strategic initiatives		4		5	(20.0)%		10		14	(28.6)%
Restructuring charges		13			N/M		25			N/M
Total operating expenses	\$	384	\$	367	4.6 %	\$	810	\$	726	11.6 %

#### N/M Not meaningful.

The increase in compensation and benefits expense in the second quarter and first six months of 2020 was primarily due to higher performance incentives and higher compensation costs resulting from our recent acquisitions. Partially offsetting the higher compensation and benefits expense in the first six months of 2020 was lower compensation costs resulting from our 2019 divestiture. The favorable impact from foreign exchange was \$2 million for the second quarter of 2020 and \$5 million for the first six months of 2020.

Headcount increased to 4,670 employees as of June 30, 2020 from 4,296 as of June 30, 2019 primarily due to our recent acquisitions and growth in our Market Technology and Investment Data & Analytics businesses.

Professional and contract services expense increased slightly in the second quarter of 2020 compared with the same period in 2019. The decrease in the first six months of 2020 was primarily due to lower consulting costs and our 2019 divestiture.

Computer operations and data communications expense increased in the second quarter and first six months of 2020 primarily due to higher market data feed costs.

Occupancy expense increased in the second quarter and first six months of 2020 mainly due to higher costs associated with additional facility and rent costs resulting from expansion of our new U.S. headquarters in New York.

General, administrative and other expense decreased in the second quarter of 2020 reflecting a loss on the early

extinguishment of our 2020 Notes in the second quarter of 2019 and lower corporate travel costs, partially offset by charitable contributions made to the Nasdaq Foundation and to social justice charities. The increase in the first six months of 2020 was primarily due to a loss on the early extinguishment of our 2021 Notes and charitable contributions made to the COVID-19 response and relief efforts and the contributions described above.

Marketing and advertising expense decreased in the second quarter and first six months of 2020 primarily due to lower event spending.

Merger and strategic initiatives expense decreased in the second quarter and first six months of 2020. We have pursued various strategic initiatives and completed acquisitions and divestitures in recent years which have resulted in expenses which would not have otherwise been incurred. These expenses generally include integration costs, as well as legal, due diligence and other third party transaction costs and will vary based on the size and frequency of the activities described above.

Restructuring charges were \$13 million in the second quarter and \$25 million in the first six months of 2020. See Note 19, "Restructuring Charges," to the condensed consolidated financial statements for further discussion of our 2019 restructuring plan and charges associated with this plan.

#### Non-operating Income and Expenses

The following table shows our non-operating income and expenses:

	Thre	e Months	Endeo	l June 30,	_	5	Six Months E			
	2020		2019		Percentage Change		2020		2019	Percentage Change
		(in mi	llions	)			(in mi	llions	)	
Interest income	\$	1	\$	3	(66.7)%	\$	3	\$	6	(50.0)%
Interest expense		(26)	_	(31)	(16.1)%		(52)		(68)	(23.5)%
Net interest expense		(25)		(28)	(10.7)%		(49)		(62)	(21.0)%
Net gain on divestiture of business					<u>         %</u>				27	(100.0)%
Other income				1	(100.0)		5		1	400.0 %
Net income from unconsolidated investees		26	_	10	160.0 %		43		55	(21.8)%
Total non-operating income (expenses)	\$	1	\$	(17)	(105.9)%	\$	(1)	\$	21	(104.8)%

#### Interest Expense

Interest expense decreased in the second quarter and first six months of 2020 compared with the same periods in 2019 primarily due to the refinancing of our 3.875% senior notes in March 2020 with the 2030 Notes at a lower interest rate, the refinancing of our 5.55% senior notes in May 2019 with the 2029 Notes at a lower interest rate and the repayment of our senior unsecured floating rate notes in March 2019 with commercial paper issuances and cash on hand. See Note 8, "Debt Obligations," to the condensed consolidated financial statements for further discussion of our debt obligations.

The following table shows our interest expense:

	Three Months Ended June 30,				Percentage -		ix Months E	June 30,	Percentage	
		2020		2019	Change	2020		2019		Change
		(in mill	lions	)		(in millions)			s)	
Interest expense on debt	\$	24	\$	29	(17.2)%	\$	48	\$	64	(25.0)%
Accretion of debt issuance costs and debt discount		1		1	— %		3		3	%
Other fees		1		1	— %		1		1	%
Interest expense	\$	26	\$	31	(16.1)%	\$	52	\$	68	(23.5)%

#### Net Gain on Divestiture of Business

The net gain on divestiture of business in the first six months of 2019 primarily related to our divestiture of BWise. See "2019 Divestiture," of Note 4, "Acquisitions and Divestiture," to the condensed consolidated financial statements for further discussion.

#### Net Income from Unconsolidated Investees

Net income from unconsolidated investees increased in the second quarter and decreased in the first six months of 2020 compared with the same periods in 2019 primarily due to income recognized from our equity method investment in OCC. See "Equity Method Investments," of Note 6, "Investments," to the condensed consolidated financial statements for further discussion.

#### Tax Matters

The following table shows our income tax provision and effective tax rate:

	T	hree Months	June 30,	Percentage		Six Months E	Inded J	lune 30,	Percentage	
		2020		2019	Change	2020			2019	Change
		(\$ in 1	nillions	)			(\$ in n	nillions	)	
Income tax provision	\$	75	\$	65	15.4 %	\$	145	\$	131	10.7 %
Effective tax rate		23.7 %	)	27.2 %			24.6 %		23.7 %	

For further discussion of our tax matters, see Note 16, "Income Taxes," to the condensed consolidated financial statements.

#### Non-GAAP Financial Measures

In addition to disclosing results determined in accordance with U.S. GAAP, we also have provided non-GAAP net income attributable to Nasdaq and non-GAAP diluted earnings per share. Management uses this non-GAAP information internally, along with U.S. GAAP information, in evaluating our performance and in making financial and operational decisions. We believe our presentation of these measures provides investors with greater transparency and

supplemental data relating to our financial condition and results of operations. In addition, we believe the presentation of these measures is useful to investors for period-to-period comparisons of our ongoing operating performance.

These measures are not in accordance with, or an alternative to, U.S. GAAP, and may be different from non-GAAP measures used by other companies. In addition, other companies, including companies in our industry, may calculate such measures differently, which reduces their usefulness as comparative measures. Investors should not rely on any single financial measure when evaluating our business. This non-GAAP information should be considered as supplemental in nature and is not meant as a substitute for our operating results in accordance with U.S. GAAP. We recommend investors review the U.S. GAAP financial measures included in this Quarterly Report on Form 10-Q, including our condensed consolidated financial statements and the notes thereto. When viewed in conjunction with our U.S. GAAP results and the accompanying reconciliation, we believe these non-GAAP measures provide greater transparency and a more complete understanding of factors affecting our business than U.S. GAAP measures alone.

We understand that analysts and investors regularly rely on non-GAAP financial measures, such as non-GAAP net income attributable to Nasdaq and non-GAAP diluted earnings per share, to assess operating performance. We use non-GAAP net income attributable to Nasdaq and non-GAAP diluted earnings per share because they highlight trends more clearly in our business that may not otherwise be apparent when relying solely on U.S. GAAP financial measures, since these measures eliminate from our results specific financial items that have less bearing on our ongoing operating performance. Non-GAAP net income attributable to Nasdaq for the periods presented below is calculated by adjusting for the following items:

Amortization expense of acquired intangible assets: We amortize intangible assets acquired in connection with various acquisitions. Intangible asset amortization expense can vary from period to period due to episodic acquisitions completed, rather than from our ongoing business operations. As such, if intangible asset amortization is included in performance measures, it is more difficult to assess the dayto-day operating performance of the businesses, the relative operating performance of the businesses between periods, and the earnings power of Nasdaq. Performance measures excluding intangible asset amortization expense therefore provide investors with a useful representation of our businesses' ongoing activity in each period.

*Merger and strategic initiatives expense:* We have pursued various strategic initiatives and completed acquisitions and divestitures in recent years that have resulted in expenses which would not have otherwise been incurred. These expenses generally include integration costs, as well as legal, due diligence and other third party transaction costs. The frequency and the amount of such expenses vary significantly based on the size, timing and complexity of the transaction.

Accordingly, we exclude these costs for purposes of calculating non-GAAP measures which provide a more meaningful analysis of Nasdaq's ongoing operating performance or comparisons in Nasdaq's performance between periods.

*Restructuring charges:* We initiated the transition of certain technology platforms to advance our strategic opportunities as a technology and analytics provider and continue the realignment of certain business areas. See Note 19, "Restructuring Charges," to the condensed consolidated financial statements for further discussion of our 2019 restructuring plan. Charges associated with this plan represent a fundamental shift in our strategy and technology as well as executive re-alignment and will be excluded for purposes of calculating non-GAAP measures as they are not reflective of ongoing operating performance or comparisons in Nasdaq's performance between periods.

*Net income from unconsolidated investee:* See Note 6, "Investments," to the condensed consolidated financial statements for further discussion. Our income on our investment in OCC may vary significantly compared to prior years due to the disapproval of the OCC's capital plan. Accordingly, we will exclude this income from current and prior periods for purposes of calculating non-GAAP measures which provide a more meaningful analysis of Nasdaq's ongoing operating performance or comparisons in Nasdaq's performance between periods.

*Other significant items:* We have excluded certain other charges or gains, including certain tax items, that are the result of other non-comparable events to measure operating performance. We believe the exclusion of such amounts allows management and investors to better understand the ongoing financial results of Nasdaq.

For the three and six months ended June 30, 2020, other significant items included charitable contributions made to the Nasdaq Foundation, COVID-19 response and relief efforts, and social justice charities which are recorded in general, administrative and other expense in our Condensed Consolidated Statements of Income. The first six months of 2020 also included a loss on extinguishment of debt which is recorded in general, administrative and other expense in our Condensed Consolidated Statements of Income.

For the three and six months ended June 30, 2019, other significant items primarily included a loss on extinguishment of debt which is recorded in general, administrative and other expense in our Condensed Consolidated Statements of Income. The first six months of 2019 also included a net gain on divestiture of business which represents our pre-tax net gain of \$27 million on the sale of BWise.

#### Significant tax items:

The non-GAAP adjustment to the income tax provision included the tax impact of each non-GAAP adjustment and:

- for the three and six months ended June 30, 2020, a tax benefit on compensation related deductions determined to be allowable in the current period;
- for the six months ended June 30, 2020 and 2019, excess tax benefits related to employee share-based compensation to reflect the recognition of the income tax effects of share-based awards when awards vest or are

settled. This item is subject to volatility and will vary based on the timing of the vesting of employee sharebased compensation arrangements and fluctuation in our stock price; and

• for the six months ended June 30, 2019, a tax benefit related to capital distributions from the OCC.

\* \* \* \* \* \*

The following table shows reconciliations between U.S. GAAP net income attributable to Nasdaq and diluted earnings per share and non-GAAP net income attributable to Nasdaq and diluted earnings per share:

	Thre	e Months En	ded June 30, 2020	Three Months Er	ided June 30, 2019			
		(in	millions, except share	e and per share amou	iounts)			
	Net	Income	Diluted Earnings Per Share	Net Income	Diluted Earnings Per Share			
U.S. GAAP net income attributable to Nasdaq and diluted earnings per share	\$	241	\$ 1.45	\$ 174	\$ 1.04			
Non-GAAP adjustments:								
Amortization expense of acquired intangible assets		26	0.16	26	0.16			
Merger and strategic initiatives expense		4	0.02	5	0.03			
Restructuring charges		13	0.08	_	—			
Net income from unconsolidated investee		(25)	(0.15)	(9)	(0.05)			
Extinguishment of debt		—	—	11	0.06			
Charitable donations		12	0.07					
Other		2	0.01	3	0.02			
Total non-GAAP adjustments		32	0.19	36	0.22			
Adjustment to the income tax provision to reflect non- GAAP adjustments and other tax items		(17)	(0.10)	(7)	(0.04)			
Total non-GAAP adjustments, net of tax		15	0.09	29	0.18			
Non-GAAP net income attributable to Nasdaq and diluted earnings per share	\$	256	\$ 1.54	\$ 203	\$ 1.22			
Weighted-average common shares outstanding for diluted earnings per share			166,073,354		167,041,419			

	Six Months Ended June 30, 2020		Six Months E	d June 30, 2019			
	(in millions, except share and per share amounts)						ts)
	Net	Income	Diluted Earnings Per Share		Net Income		Diluted Earnings Per Share
U.S. GAAP net income attributable to Nasdaq and diluted earnings per share	\$	444	\$ 2.6	57	\$ 421		\$ 2.52
Non-GAAP adjustments:							
Amortization expense of acquired intangible assets		50	0.3	0	51		0.31
Merger and strategic initiatives expense		10	0.0	6	14		0.08
Restructuring charges		25	0.1	5			
Net income from unconsolidated investees		(41)	(0.2	25)	(54	)	(0.32)
Extinguishment of debt		36	0.2	2	11		0.06
Net gain on divestiture of business			-	_	(27	)	(0.16)
Charitable donations		17	0.1	0			
Other		4	0.0	13	6		0.04
Total non-GAAP adjustments		101	0.6	51	1		0.01
Adjustment to the income tax provision to reflect non- GAAP adjustments and other tax items		(36)	(0.2	2)	(11	)	(0.07)
Excess tax benefits related to employee share-based compensation		(3)	(0.0	)2)	(4	)	(0.02)
Total non-GAAP tax adjustments		(39)	(0.2	24)	(15	)	(0.09)
Total non-GAAP adjustments, net of tax		62	0.3	7	(14	)	(0.08)
Non-GAAP net income attributable to Nasdaq and diluted earnings per share	\$	506	\$ 3.0	)4	\$ 407		\$ 2.44
Weighted-average common shares outstanding for diluted earnings per share			166,424,67	6			167,034,783

#### Liquidity and Capital Resources

Historically, we have funded our operating activities and met our commitments through cash generated by operations, augmented by the periodic issuance of our common stock and debt. Currently, our cost and availability of funding remain healthy.

In response to the uncertainties posed by COVID-19 and related economic impacts, we took actions to strengthen our liquidity and cash position and to reduce our refinancing risk.

In March 2020, we observed that conditions in the market for Tier 2 commercial paper issuers were deteriorating, impacting both costs and actionable duration of commercial paper issues. To mitigate funding uncertainties and as a precautionary measure to maximize our liquidity and increase our available cash on hand, Nasdaq borrowed \$799 million under the revolving credit commitment of the 2017 Credit Facility. See "2017 Credit Facility" of Note 8, "Debt Obligations," to the condensed consolidated financial statements for further discussion of our 2017 Credit Facility.

In April 2020, we issued the 2050 Notes and used the net proceeds from the 2050 Notes to repay a portion of amounts previously borrowed under the 2017 Credit Facility. For further discussion of the 2050 Notes, see "3.25% Senior Unsecured Notes Due 2050," of Note 8, "Debt Obligations,"

to the condensed consolidated financial statements. In June 2020, the remaining outstanding amount under the 2017 Credit Facility was repaid using cash on hand. As of June 30, 2020, the total remaining amount available under the 2017 Credit Facility was \$999 million, which excludes the amount that supports a letter of credit.

Also in June 2020, we repaid all outstanding borrowings under our commercial paper program.

In February 2020, we issued the 2030 Notes. We primarily used the net proceeds from the 2030 Notes to redeem the 2021 Notes and for other general corporate purposes. See "0.875% Senior Unsecured Notes Due 2030," and "Early Extinguishment of 3.875% Senior Unsecured Notes Due 2021," of Note 8, "Debt Obligations," to the condensed consolidated financial statements for further discussion. This offering reduced our borrowing costs and also eliminated near-term bond maturities until May 2023.

As of June 30, 2020, our sources and uses of cash were not materially impacted by COVID-19 and we have not identified any material liquidity deficiencies as a result of the COVID-19 pandemic. We will continue to closely monitor and manage our liquidity and capital resources. In addition, we continue to prudently assess our capital deployment strategy through balancing acquisitions, internal investments, debt repayments, and shareholder return activity including share repurchases and dividends.

In the near term, we expect that our operations and the availability under our revolving credit commitment and commercial paper program will provide sufficient cash to fund our operating expenses, capital expenditures, debt repayments, any share repurchases, and any dividends.

As part of the purchase price consideration of a prior acquisition, Nasdaq has contingent future obligations to issue 992,247 shares of Nasdaq common stock annually through 2027. See "Non-Cash Contingent Consideration," of Note 17, "Commitments, Contingencies and Guarantees," to the condensed consolidated financial statements for further discussion.

The value of various assets and liabilities, including cash and cash equivalents, receivables, accounts payable and accrued expenses, the current portion of long-term debt, and commercial paper, can fluctuate from month to month. Working capital (calculated as current assets less current liabilities) was \$467 million as of June 30, 2020, compared with \$63 million as of December 31, 2019, an increase of \$404 million. Current asset balance changes increased working capital by \$426 million, with increases in cash and cash equivalents, default funds and margin deposits, and receivables, net, partially offset by decreases in financial investments and other current assets. Current liability balance changes decreased working capital by \$22 million, due to increases in Section 31 fees payable to the SEC, deferred revenue, default funds and margin deposits and other current liabilities, partially offset by decreases in short-term debt, accrued personnel costs, and accounts payable and accrued expenses.

Principal factors that could affect the availability of our internally-generated funds include:

- deterioration of our revenues in any of our business segments;
- changes in regulatory and working capital requirements; and
- an increase in our expenses.

Principal factors that could affect our ability to obtain cash from external sources include:

- operating covenants contained in our credit facilities that limit our total borrowing capacity;
- increases in interest rates under our credit facilities;
- credit rating downgrades, which could limit our access to additional debt;
- a decrease in the market price of our common stock;
- volatility or disruption in the public debt and equity markets; and
- the impact of the COVID-19 pandemic on our business.

The following sections discuss the effects of changes in our financial assets, debt obligations, regulatory capital

requirements, and cash flows on our liquidity and capital resources.

#### Financial Assets

The following table summarizes our financial assets:

	Jun	e 30, 2020	Dece	mber 31, 2019
Cash and cash equivalents	\$	711	\$	332
Restricted cash		30		30
Financial investments		206		291
Total financial assets	\$	947	\$	653

#### Cash and Cash Equivalents and Restricted Cash

Cash and cash equivalents includes all non-restricted cash in banks and highly liquid investments with original maturities of 90 days or less at the time of purchase. The balance retained in cash and cash equivalents is a function of anticipated or possible short-term cash needs, prevailing interest rates, our investment policy, and alternative investment choices. As of June 30, 2020, our cash and cash equivalents of \$711 million were primarily invested in bank deposits and money market funds. In the long-term, we may use both internally generated funds and external sources to satisfy our debt obligations and other long-term liabilities. Cash and cash equivalents as of June 30, 2020 increased \$379 million from December 31, 2019, primarily due to:

- proceeds from issuances of long-term debt, net of issuance costs and utilization of credit commitment;
- net cash provided by operating activities; and
- proceeds from the net sales of securities. These increases were partially offset by:
- repayments of borrowings under our credit commitment and debt obligations;
- repayments of commercial paper, net;
- cash dividends paid on our common stock;
- cash paid for acquisitions, net of cash and cash equivalents acquired;
- repurchases of our common stock;
- purchases of property and equipment; and
- payment of debt extinguishment cost.

See "Cash Flow Analysis" below for further discussion.

Restricted cash is restricted from withdrawal due to contractual or regulatory requirements or is not available for general use. Restricted cash was \$30 million as of June 30, 2020, unchanged from December 31, 2019. Restricted cash is classified as restricted cash in the Condensed Consolidated Balance Sheets.

#### Repatriation of Cash

Our cash and cash equivalents held outside of the U.S. in various foreign subsidiaries totaled \$131 million as of June 30, 2020 and \$160 million as of December 31, 2019. The remaining balance held in the U.S. totaled \$580 million

as of June 30, 2020 and \$172 million as of December 31, 2019.

Unremitted earnings of certain subsidiaries outside of the U.S. are used to finance our international operations and are considered to be indefinitely reinvested.

#### Share Repurchase Program

See "Share Repurchase Program," of Note 11, "Nasdaq Stockholders' Equity," to the condensed consolidated financial statements for further discussion of our share repurchase program.

#### Cash Dividends on Common Stock

The following table shows quarterly cash dividends paid per common share on our outstanding common stock:

\$ 0.4	7 §	5 0.44	1
			ł
0.4	9	0.47	7
\$ 0.9	6 \$	§ 0.91	
\$	0	0.49 0.96 \$	

See "Cash Dividends on Common Stock," of Note 11, "Nasdaq Stockholders' Equity," to the condensed consolidated financial statements for further discussion of the dividends.

#### **Financial Investments**

Our financial investments totaled \$206 million as of June 30, 2020 and \$291 million as of December 31, 2019 and are primarily comprised of highly rated European government debt securities and highly rated corporate debt. Of these securities, \$175 million as of June 30, 2020 and \$169 million as of December 31, 2019 are assets primarily utilized to meet regulatory capital requirements, mainly for our clearing operations at Nasdaq Clearing. See Note 6, "Investments," to the condensed consolidated financial statements for further discussion.

#### \* \* \* \* \* \*

#### **Debt Obligations**

The following table summarizes our debt obligations by contractual maturity:

	Maturity Date	June 30, 2020	December 31, 2019
		(in mil	lions)
Short-term debt - commercial paper		\$	\$ 391
Long-term debt:			
3.875% senior unsecured notes	Repaid March 2020	—	671
1.75% senior unsecured notes	May 2023	670	668
\$1 billion senior unsecured revolving credit facility	April 2022	(2)	(2)
4.25% senior unsecured notes	June 2024	498	497
3.85% senior unsecured notes	June 2026	497	497
1.75% senior unsecured notes	March 2029	667	665
0.875% senior unsecured notes	February 2030	667	
3.25% senior unsecured notes	April 2050	485	
Total long-term debt		3,482	2,996
Total debt obligations		\$ 3,482	\$ 3,387

In addition to the \$1 billion senior unsecured revolving credit facility, we also have other credit facilities primarily related to our Nasdaq Clearing operations in order to provide further liquidity. Other credit facilities, which are available in multiple currencies, totaled \$205 million as of June 30, 2020 and \$203 million as of December 31, 2019 in available liquidity, none of which was utilized as of June 30, 2020, and of which \$15 million was utilized as of December 31, 2019.

As of June 30, 2020, we were in compliance with the covenants of all of our debt obligations.

See Note 8, "Debt Obligations," to the condensed consolidated financial statements for further discussion of our debt obligations.

#### **Regulatory Capital Requirements**

#### **Clearing Operations Regulatory Capital Requirements**

We are required to maintain minimum levels of regulatory capital for the clearing operations of Nasdaq Clearing. The level of regulatory capital required to be maintained is dependent upon many factors, including market conditions and creditworthiness of the counterparty. As of June 30, 2020, our required regulatory capital of \$153 million was comprised of highly rated European government debt securities that are included in financial investments in the Condensed Consolidated Balance Sheets.

#### Broker-Dealer Net Capital Requirements

Our broker-dealer subsidiaries, Nasdaq Execution Services, Execution Access, NPM Securities, SMTX, and Nasdaq Capital Markets Advisory, are subject to regulatory requirements intended to ensure their general financial soundness and liquidity. These requirements obligate these subsidiaries to comply with minimum net capital requirements. As of June 30, 2020, the combined required minimum net capital totaled \$1 million and the combined excess capital totaled \$52 million, substantially all of which is held in cash and cash equivalents in the Condensed Consolidated Balance Sheets. The required minimum net capital is included in restricted cash in the Condensed Consolidated Balance Sheets.

Nordic and Baltic Exchange Regulatory Capital Requirements

The entities that operate trading venues in the Nordic and Baltic countries are each subject to local regulations and are required to maintain regulatory capital intended to ensure their general financial soundness and liquidity. As of June 30, 2020, our required regulatory capital of \$35 million was invested in European government debt securities that are included in financial investments and restricted cash in the Condensed Consolidated Balance Sheets.

#### Other Capital Requirements

We operate several other businesses which are subject to local regulation and are required to maintain certain levels of regulatory capital. As of June 30, 2020, other required regulatory capital was \$11 million and was primarily included in restricted cash and financial investments in the Condensed Consolidated Balance Sheets.

\* \* \* \* \* \*

#### Cash Flow Analysis

The following table summarizes the changes in cash flows:

	 Six Months Ended June 30,			Percentage Change	
Net cash provided by (used in):	 	illions)			
Operating activities	\$ 821	\$	523	57.0 %	
Investing activities	(145)		(163)	(11.0)%	
Financing activities	(294)		(573)	(48.7)%	
Effect of exchange rate changes on cash and cash equivalents and restricted cash	(3)		(10)	(70.0)%	
Net increase (decrease) in cash and cash equivalents and restricted cash	 379		(223)	(270.0)%	
Cash and cash equivalents and restricted cash at beginning of period	362		586	(38.2)%	
Cash and cash equivalents and restricted cash at end of period	\$ 741	\$	363	104.1 %	

#### Net Cash Provided by Operating Activities

Net cash provided by operating activities primarily consists of net income adjusted for certain non-cash items such as: depreciation and amortization expense of property and equipment; amortization expense of acquired finite-lived intangible assets; expense associated with share-based compensation; and net income from unconsolidated investees.

Net cash provided by operating activities is also impacted by the effects of changes in operating assets and liabilities such as: accounts receivable which is impacted by the timing of customer billings and related collections from our customers; accounts payable and accrued expenses due to timing of payments; accrued personnel costs which are impacted by employee performance targets and the timing of payments related to employee bonus incentives; and Section 31 fees payable to the SEC, which is impacted by the timing of collections from customers and payments to the SEC.

Net cash provided by operating activities increased \$298 million for the six months ended June 30, 2020 compared

with the same period in 2019. The increase was primarily driven by higher net income, an increase in Section 31 fees payable to the SEC as a result of unusually high U.S. industry trading volumes, lower performance incentive payments made in the first six months of 2020 compared with the same period in 2019 primarily due to prior year performance, lower income taxes paid, and lower interest paid due to a decline in average interest rates on our debt obligations, partially offset by an increase in receivables, net due to higher U.S. industry trading volumes.

#### Net Cash Used in Investing Activities

Net cash used in investing activities for the six months ended June 30, 2020 primarily related to \$157 million of cash used for acquisitions, net of cash and cash equivalents acquired and \$68 million of purchases of property and equipment, partially offset by \$85 million of proceeds from the net sales of securities.

Net cash used in investing activities for the six months ended June 30, 2019 primarily related to \$193 million of cash used for the acquisition of Cinnober, \$63 million of purchases of property and equipment, partially offset by receipt of cash of \$108 million related to the sale of the BWise enterprise governance, risk and compliance software platform.

#### Net Cash Used in Financing Activities

Net cash used in financing activities for the six months ended June 30, 2020 primarily related to \$1,470 million in repayments of borrowings under our credit commitment and debt obligations, \$391 million of net repayments of commercial paper, \$158 million of dividend payments to our shareholders, \$152 million in repurchases of common stock, and a \$36 million payment for debt extinguishment costs, partially offset by \$1,928 million of proceeds from issuances of long-term debt and the utilization of our credit commitment.

Net cash used in financing activities for the six months ended June 30, 2019 primarily related to \$1,215 million in repayments of debt obligations, \$150 million of dividend payments to our shareholders, and \$50 million in repurchases of common stock, partially offset by \$680 million from the utilization of our credit commitment and issuances of longterm debt and \$192 million in net borrowings of commercial paper.

See Note 4, "Acquisitions and Divestiture," to the condensed consolidated financial statements for further discussion of our acquisitions and divestiture.

See Note 8, "Debt Obligations," to the condensed consolidated financial statements for further discussion of our debt obligations.

See "Share Repurchase Program," and "Cash Dividends on Common Stock," of Note 11, "Nasdaq Stockholders' Equity," to the condensed consolidated financial statements for further discussion of our share repurchase program and cash dividends paid on our common stock.

#### \* \* \* \* \* \*

#### **Contractual Obligations and Contingent Commitments**

Nasdaq has contractual obligations to make future payments under debt obligations by contract maturity, operating lease payments, and other obligations. The following table shows these contractual obligations as of June 30, 2020.

	Payments Due by Period									
Contractual Obligations	Total		Less than 1 year		1-3 years		3-5 years		More than 5	
					(in	millions)				
Debt obligations by contract maturity <sup>(1)</sup>	\$	4,410	\$	86	\$	846	\$	628	\$	2,850
Operating lease obligations <sup>(2)</sup>		591		71		62		52		406
Purchase obligations <sup>(3)</sup>		57		30		27		_		
Total	\$	5,058	\$	187	\$	935	\$	680	\$	3,256

<sup>(1)</sup> Our debt obligations include both principal and interest obligations. As of June 30, 2020, an interest rate of 1.30% was used to compute the amount of the contractual obligations for interest on the 2017 Credit Facility. All other debt obligations were primarily calculated on a 360-day basis at the contractual fixed rate multiplied by the aggregate principal amount as of June 30, 2020. See Note 8, "Debt Obligations," to the condensed consolidated financial statements for further discussion.

<sup>(2)</sup> Operating lease obligations represent our undiscounted operating lease liabilities as of June 30, 2020. See Note 15, "Leases," to the condensed consolidated financial statements for further discussion of our leases.

<sup>(3)</sup> Purchase obligations primarily represent minimum outstanding obligations due under software license agreements.

\* \* \* \* \* \*

#### **Non-Cash Contingent Consideration**

See "Non-Cash Contingent Consideration," of Note 17, "Commitments, Contingencies and Guarantees," to the condensed consolidated financial statements for further discussion.

#### **Off-Balance Sheet Arrangements**

For discussion of off-balance sheet arrangements see:

- Note 14, "Clearing Operations," to the condensed consolidated financial statements for further discussion of our non-cash default fund contributions and margin deposits received for clearing operations; and
- Note 17, "Commitments, Contingencies and Guarantees," to the condensed consolidated financial statements for further discussion of:
  - Guarantees issued and credit facilities available;
  - Other guarantees;
  - Non-cash contingent consideration;
  - Routing brokerage activities;
  - Legal and regulatory matters; and
  - Tax audits.

## Item 3. Quantitative and Qualitative Disclosures About Market Risk

As a result of our operating, investing and financing activities, we are exposed to market risks such as interest rate risk and foreign currency exchange rate risk. We are also exposed to credit risk as a result of our normal business activities.

We have implemented policies and procedures to measure, manage, monitor and report risk exposures, which are reviewed regularly by management and the board of directors. We identify risk exposures and monitor and manage such risks on a daily basis.

We perform sensitivity analyses to determine the effects of market risk exposures. We may use derivative instruments solely to hedge financial risks related to our financial positions or risks that are incurred during the normal course of business. We do not use derivative instruments for speculative purposes.

#### Interest Rate Risk

We are subject to the risk of fluctuating interest rates in the normal course of business. Our exposure to market risk for changes in interest rates relates primarily to our financial investments and debt obligations which are discussed below.

#### **Financial Investments**

As of June 30, 2020, our investment portfolio was primarily comprised of highly rated European government debt

securities, which pay a fixed rate of interest. These securities are subject to interest rate risk and the fair value of these securities will decrease if market interest rates increase. If market interest rates were to increase immediately and uniformly by 100 basis points from levels as of June 30, 2020, the fair value of this portfolio would have declined by \$6 million.

#### Debt Obligations

As of June 30, 2020, the majority of our debt obligations were fixed-rate obligations, provided that the interest rates on certain tranches of notes were subject to adjustment to the extent our debt rating is downgraded below investment grade, as further discussed in Note 8, "Debt Obligations," to the condensed consolidated financial statements. While changes in interest rates will have no impact on the interest we pay on fixed-rate obligations, we are exposed to changes in interest rates as a result of borrowings under our 2017 Credit Facility, as the interest rate on this facility has a variable interest rate. We are also exposed to changes in interest rates as a result of the amounts outstanding from the sale of commercial paper under our commercial paper program, which have variable interest rates. As of June 30, 2020, there were no outstanding borrowings under our 2017 Credit Facility or commercial paper program.

We may utilize interest rate swap agreements to achieve a desired mix of variable and fixed rate debt.

#### Foreign Currency Exchange Rate Risk

We are subject to foreign currency exchange rate risk. Our primary transactional exposure to foreign currency denominated revenues less transaction-based expenses and operating income for the three and six months ended June 30, 2020 is presented in the following table:

		Euro	5	Swedish Krona		Other Foreign urrencies	U	.S. Dollar	Total
				(in millio	ons, except currency rate)				
Three Months Ended June 30, 2020									
Average foreign currency rate to the U.S. dollar		1.1009	(	0.1033		#		N/A	N/A
Percentage of revenues less transaction-based expenses		7.5 %		6.2 %		4.8 %		81.5 %	100.0 %
Percentage of operating income		12.4 %		(4.2)%		(4.3)%		96.1 %	100.0 %
Impact of a 10% adverse currency fluctuation on revenues less transaction-based expenses	\$	(5)	\$	(5)	\$	(3)	\$		\$ (13)
Impact of a 10% adverse currency fluctuation on operating income	\$	(4)	\$	(1)	\$	(2)	\$	_	\$ (7)
		Euro	5	Swedish Krona	l	Other Foreign urrencies	U	.S. Dollar	 Total
			(in millions, except curre				ncy rate)		
Six Months Ended June 30, 2020									
Average foreign currency rate to the U.S. dollar		1.1016	(	0.1033		#		N/A	N/A
Percentage of revenues less transaction-based expenses		7.7 %		6.5 %		4.7 %		81.1 %	100.0 %
Percentage of operating income		7.6 %		(4.0)%		(4.7)%		101.1 %	100.0 %
Impact of a 10% adverse currency fluctuation on revenues less transaction-based expenses	\$	(11)	\$	(9)	\$	(7)	\$	_	\$ (27)
Impact of a 10% adverse currency fluctuation on operating income	\$	(5)	\$	(2)	\$	(3)	\$	_	\$ (10)

# Represents multiple foreign currency rates.

N/A Not applicable.

Our investments in foreign subsidiaries are exposed to volatility in currency exchange rates through translation of the foreign subsidiaries' net assets or equity to U.S. dollars. Substantially all of our foreign subsidiaries operate in functional currencies other than the U.S. dollar. The financial statements of these subsidiaries are translated into U.S. dollars for consolidated reporting using a current rate of exchange, with net gains or losses recorded in accumulated other comprehensive loss within stockholders' equity in the Condensed Consolidated Balance Sheets. Our primary exposure to net assets in foreign currencies as of June 30, 2020 is presented in the following table:

	N	et Assets	Impact of a 10% Adverse Currency Fluctuation				
		(in mi	illions)				
Swedish Krona <sup>(1)</sup>	\$	3,239	\$	(324)			
British Pound		194		(19)			
Norwegian Krone		157		(16)			
Canadian Dollar		114		(11)			
Australian Dollar		110		(11)			
Euro		32		(3)			

<sup>(1)</sup> Includes goodwill of \$2,408 million and intangible assets, net of \$595 million.

#### Credit Risk

Credit risk is the potential loss due to the default or deterioration in credit quality of customers or counterparties. We are exposed to credit risk from third parties, including customers, counterparties and clearing agents. These parties may default on their obligations to us due to bankruptcy, lack of liquidity, operational failure or other reasons. We limit our exposure to credit risk by evaluating the counterparties with which we make investments and execute agreements. For our investment portfolio, our objective is to invest in securities to preserve principal while maximizing yields, without significantly increasing risk. Credit risk associated with investments is minimized substantially by ensuring that these financial assets are placed with governments which have investment grade ratings, well-capitalized financial institutions and other creditworthy counterparties.

Our subsidiary, Nasdag Execution Services, may be exposed to credit risk due to the default of trading counterparties in connection with the routing services it provides for our trading customers. System trades in cash equities routed to other market centers for members of our cash equity exchanges are routed by Nasdaq Execution Services for clearing to the NSCC. In this function, Nasdaq Execution Services is to be neutral by the end of the trading day, but may be exposed to intraday risk if a trade extends beyond the trading day and into the next day, thereby leaving Nasdaq Execution Services susceptible to counterparty risk in the period between accepting the trade and routing it to the clearinghouse. In this interim period, Nasdaq Execution Services is not novating like a clearing broker but instead is subject to the short-term risk of counterparty failure before the clearinghouse enters the transaction. Once the clearinghouse officially accepts the trade for novation, Nasdaq Execution Services is legally removed from trade execution risk. However, Nasdaq has membership obligations to NSCC independent of Nasdaq Execution Services' arrangements.

Pursuant to the rules of the NSCC and Nasdaq Execution Services' clearing agreement, Nasdaq Execution Services is liable for any losses incurred due to a counterparty or a clearing agent's failure to satisfy its contractual obligations, either by making payment or delivering securities. Adverse movements in the prices of securities that are subject to these transactions can increase our credit risk. However, we believe that the risk of material loss is limited, as Nasdaq Execution Services' customers are not permitted to trade on margin and NSCC rules limit counterparty risk on self-cleared transactions by establishing credit limits and capital deposit requirements for all brokers that clear with NSCC. Historically, Nasdaq Execution Services has never incurred a liability due to a customer's failure to satisfy its contractual obligations as counterparty to a system trade. Credit difficulties or insolvency, or the perceived possibility of credit difficulties or insolvency, of one or more larger or visible market participants could also result in market-wide credit difficulties or other market disruptions.

Execution Access is an introducing broker which operates the trading platform for our Fixed Income business to trade in U.S. Treasury securities. Execution Access has a clearing arrangement with Industrial and Commercial Bank of China Financial Services LLC, or ICBC. As of June 30, 2020, we have contributed \$10 million of clearing deposits to ICBC in connection with this clearing arrangement. These deposits are recorded in other current assets in our Condensed Consolidated Balance Sheets. Some of the trading activity in

Execution Access is cleared by ICBC through the Fixed Income Clearing Corporation, with ICBC acting as agent. Execution Access assumes the counterparty risk of clients that do not clear through the Fixed Income Clearing Corporation. Counterparty risk of clients exists for Execution Access between the trade date and settlement date of the individual transactions, which is at least one business day (or more, if specified by the U.S. Treasury issuance calendar). Counterparties that do not clear through the Fixed Income Clearing Corporation are subject to a credit due diligence process and may be required to post collateral, provide principal letters, or provide other forms of credit enhancement to Execution Access for the purpose of mitigating counterparty risk. Daily position trading limits are also enforced for such counterparties.

We have credit risk related to transaction and subscriptionbased revenues that are billed to customers on a monthly or quarterly basis, in arrears. Our potential exposure to credit losses on these transactions is represented by the receivable balances in our Condensed Consolidated Balance Sheets. We review and evaluate changes in the status of our counterparties' creditworthiness. Credit losses such as those described above could adversely affect our consolidated financial position and results of operations.

On January 1, 2020, we adopted ASU 2016-13, "Measurement of Credit Losses on Financial Instruments." See "Recently Adopted Accounting Standard," of Note 2, "Basis of Presentation and Principles of Consolidation," to the condensed consolidated financial statements for further discussion. This ASU changes the impairment model for certain financial instruments. The new model is a forward looking expected loss model and applies to financial assets subject to credit losses and measured at amortized cost and certain off-balance sheet credit exposures. This includes loans, held-to-maturity debt securities, loan commitments, financial guarantees and trade receivables.

We also are exposed to credit risk through our clearing operations with Nasdaq Clearing. See Note 14, "Clearing Operations," to the condensed consolidated financial statements for further discussion. Our clearinghouse holds material amounts of clearing member cash deposits which are held or invested primarily to provide security of capital while minimizing credit, market and liquidity risks. While we seek to achieve a reasonable rate of return, we are primarily concerned with preservation of capital and managing the risks associated with these deposits. As the clearinghouse may pass on interest revenues (minus costs) to the members, this could include negative or reduced yield due to market conditions. The following is a summary of the risks associated with these deposits and how these risks are mitigated.

• *Credit Risk.* When the clearinghouse has the ability to hold cash collateral at a central bank, the clearinghouse utilizes its access to the central bank system to minimize credit risk exposures. When funds are not held at a central bank, we seek to substantially mitigate credit risk

by ensuring that investments are primarily placed in highly rated government and supranational debt instruments.

- Liquidity Risk. Liquidity risk is the risk a clearinghouse may not be able to meet its payment obligations in the right currency, in the right place and the right time. To mitigate this risk, the clearinghouse monitors liquidity requirements closely and maintains funds and assets in a manner which minimizes the risk of loss or delay in the access by the clearinghouse to such funds and assets. For example, holding funds with a central bank where possible or investing in highly liquid government or supranational debt instruments serves to reduce liquidity risks.
- Interest Rate Risk. Interest rate risk is the risk that interest rates rise causing the value of purchased securities to decline. If we were required to sell

securities prior to maturity, and interest rates had risen, the sale of the securities might be made at a loss relative to the latest market price. Our clearinghouse seeks to manage this risk by making short term investments of members' cash deposits. In addition, the clearinghouse investment guidelines allow for direct purchases or repurchase agreements of high quality sovereign debt (for example, European government and U.S. Treasury securities), central bank certificates and supranational debt instruments with short dated maturities.

• Security Issuer Risk. Security issuer risk is the risk that an issuer of a security defaults on its payment when the security matures. This risk is mitigated by limiting allowable investments and collateral under reverse repurchase agreements to high quality sovereign, government agency or supranational debt instruments.

\* \* \* \* \* \*

#### **Item 4. Controls and Procedures**

*Disclosure controls and procedures.* Nasdaq's management, with the participation of Nasdaq's President and Chief Executive Officer, and Executive Vice President, Corporate Strategy and Chief Financial Officer, has evaluated the effectiveness of Nasdaq's disclosure controls and procedures (as defined in Rule 13a-15(e) and Rule 15d-15(e) under the Exchange Act) as of the end of the period covered by this report. Based upon that evaluation, Nasdaq's President and Chief Executive Officer and Executive Vice President, Corporate Strategy and Chief Financial Officer, have concluded that, as of the end of such period, Nasdaq's disclosure controls and procedures are effective.

*Changes in internal control over financial reporting*. There have been no changes in Nasdaq's internal control over financial reporting (as defined in Rule 13a-15(f) and Rule 15d-15(f) under the Exchange Act) that occurred during the quarter ended June 30, 2020 that have materially affected, or are reasonably likely to materially affect, Nasdaq's internal control over financial reporting.

#### **PART II - OTHER INFORMATION**

#### Item 1. Legal Proceedings

See "Legal and Regulatory Matters - Litigation," of Note 17, "Commitments, Contingencies and Guarantees," to the condensed consolidated financial statements, which is incorporated herein by reference.

#### Item 1A. Risk Factors

In addition to the other information set forth in this Quarterly Report on Form 10-Q, you should carefully consider the factors discussed under "Risk Factors" in our most recent Form 10-K. These risks could materially and adversely affect our business, financial condition and results of operations. The risks and uncertainties in our most recent Form 10-K and Form 10-Q are not the only ones facing us. Additional risks and uncertainties not presently known to us or that we currently believe to be immaterial may also adversely affect our business.

#### **Risks Relating to our Business**

## The COVID-19 pandemic could have an adverse effect on our business, financial condition, liquidity or results of operations.

We are continuing to closely monitor the evolving impact of the COVID-19 pandemic on our industry and business in the United States and worldwide, including its effect on our customers, employees, vendors and other stakeholders. The COVID-19 pandemic has created significant volatility, uncertainty and economic disruption, which may adversely affect our business, financial condition, liquidity or results of operations.

While results in our Market Services business were strong in the second quarter reflecting unusually high trading volumes amidst the COVID-19 pandemic, there is no assurance that such trading levels will continue. In our Corporate Services segment, while we have experienced increased demand for IPOs in the second quarter compared to the first quarter, we cannot predict whether investor demand for IPOs and new listings will continue for the remainder of the year, and customers in certain industries, particularly those adversely affected by the effects of COVID-19, are delaying or reducing discretionary spending

for our Corporate Services offerings. We continue to observe that certain Market Technology customers are delaying purchasing decisions or extending implementation schedules. In our Information Services segment, some customers are scrutinizing their discretionary spending, and consequently extending our sales cycle. While our licensed ETPs, and in particular our Nasdaq 100 index, have grown due to the increases in the market and net inflows, there is no assurance that such growth or volume trends will continue for the remainder of year.

As the COVID-19 pandemic and its resultant economic effects continue, other existing customers in our each of our segments may reduce or cancel spending for our products and services. Additionally, our sales pipeline with new client prospects may be further affected as new clients may delay or cancel purchase decisions while they evaluate the impact of COVID-19.

In response to COVID-19, we have shifted to having a majority of our staff work from home and have added additional network capacity and monitoring. However, such remote work may cause heightened cybersecurity and operational risks. Certain of our global offices have re-opened on a limited basis, or expect to re-open subject to limitations during the third quarter. We could face disruption to our business or operations if a significant number of our employees or any of our key employees becomes ill due to the virus. Any disruption to our ability to deliver services to our clients could result in liability to our customers, regulatory fines, penalties or other sanctions, increased operational costs or harm to our reputation and brand. This, in turn, may have an adverse effect on our business, financial condition, liquidity or results of operations.

Due to the pandemic, we may be exposed to increased credit risk from third parties, including our customers, who may be unable to pay our invoices when they become due. We also may be exposed to increased counterparty default risk, including at Nasdaq Clearing and in our FICC business, which could pose a risk to our liquidity. In addition, we may be exposed to liquidity and credit risk with respect to our investments; if the value of those investments becomes impaired, we may be required to incur charges relating to such impairments. If any of these risks materialize, we may experience adverse consequences to our operating results or ability to conduct our business.

The extent to which the COVID-19 pandemic impacts our business, financial condition, liquidity or results of operations will depend on future developments, which are uncertain and cannot be predicted, including the scope and duration of the COVID-19 pandemic, the length of time government, commercial and travel limitations are in place, the continued effectiveness of our remote work arrangements, actions taken by governmental authorities, regulators and other third parties in response to the pandemic, as well as other direct and indirect impacts on us, our exchanges, our customers, our vendors and other stakeholders. To the extent the COVID-19 pandemic adversely affects our business, financial condition, liquidity or results of operations, it may also have the effect of heightening risks described in the section entitled "Risk Factors" in our most recent Annual Report on Form 10-K and any subsequent Quarterly Reports on Form 10-Q.

#### Item 2. Unregistered Sales of Equity Securities and Use of Proceeds

#### **Issuer Purchases of Equity Securities**

The table below represents repurchases made by or on behalf of us or any "affiliated purchaser" of our common stock during the fiscal quarter ended June 30, 2020:

Period <sup>(1)(2)</sup>	(a) Total Number of Shares Purchased	(b) A Pa	Average Price id Per Share	(c) Total Number of Shares Purchased as Part of Publicly Announced Plans or Programs	Value May Y Unde	aximum Dollar of Shares that et Be Purchased er the Plans or ams (in millions)
<u>April 2020</u>						
Share repurchase program	310,707	\$	97.54	310,707	\$	480
Employee transactions	8,990	\$	96.47	N/A		N/A
<u>May 2020</u>						
Share repurchase program	_	\$	—	_	\$	480
Employee transactions	3,235	\$	108.42	N/A		N/A
<u>June 2020</u>						
Share repurchase program		\$	—		\$	480
Employee transactions	9,033	\$	118.13	N/A		N/A
<u>Total Quarter Ended June 30, 2020</u>						
Share repurchase program	310,707	\$	97.54	310,707	\$	480
Employee transactions	21,258	\$	107.55	N/A		N/A

#### N/A Not applicable.

- <sup>(1)</sup> See "Share Repurchase Program," of Note 11, "Nasdaq Stockholders' Equity," to the condensed consolidated financial statements for further discussion of our share repurchase program.
- <sup>(2)</sup> Represents shares surrendered to us to satisfy tax withholding obligations arising from the vesting of restricted stock and PSUs issued to employees.

#### Item 3. Defaults Upon Senior Securities

None.

#### Item 4. Mine Safety Disclosures

Not applicable.

#### Item 5. Other Information

None.

#### Item 6. Exhibits

#### Exhibit Number

<u>4.1</u>	Eighth Supplemental Indenture, dated April 28, 2020, by and between Nasdaq, Inc. and Wells Fargo Bank, National Association, as Trustee (incorporated by reference to Exhibit 4.2 to the Current Report on Form 8-K filed on April 28, 2020).
<u>10.1</u>	Amended and Restated Board Compensation Policy, effective on May 19, 2020.*
<u>10.2</u>	Form of Nasdaq Restricted Stock Unit Award Certificate (employees)*
<u>10.3</u>	Form of Nasdaq Restricted Stock Unit Award Certificate (directors)*
<u>10.4</u>	Form of Nasdaq Three-Year Performance Share Unit Agreement*
<u>31.1</u>	Certification of President and Chief Executive Officer pursuant to Section 302 of the Sarbanes-Oxley Act of 2002 ("Sarbanes-Oxley").
<u>31.2</u>	Certification of Executive Vice President, Corporate Strategy and Chief Financial Officer pursuant to Section 302 of Sarbanes-Oxley.
<u>32.1</u>	Certifications Pursuant to 18 U.S.C. Section 1350, as adopted pursuant to Section 906 of Sarbanes-Oxley.
101	The following materials from the Nasdaq, Inc. Quarterly Report on Form 10-Q for the quarter ended June 30, 2020, formatted in iXBRL (Inline eXtensible Business Reporting Language): (i) Condensed Consolidated Balance Sheets as of June 30, 2020 and December 31, 2019; (ii) Condensed Consolidated Statements of Income for the three and six months ended June 30, 2020 and 2019; (iii) Condensed Consolidated Statements of Comprehensive Income for the three and six months ended June 30, 2020 and 2019; (iv) Condensed Consolidated Statements of Consolidated Statements of Changes in Stockholders' Equity for the three and six months ended June 30, 2020 and 2019; (v) Condensed Consolidated Statements of Cash Flows for the six months ended June 30, 2020 and 2019; and (vi) notes to condensed consolidated financial statements.
104	Cover Page Interactive Data File formatted in iXBRL and contained in Exhibit 101

\* Management contract or compensatory plan or arrangement.

#### SIGNATURES

Pursuant to the requirements of the Securities Exchange Act of 1934, the registrant has duly caused this report to be signed on its behalf by the undersigned, thereunto duly authorized.

Nasdaq, Inc. (Registrant)

Title:

 Date:
 August 5, 2020
 By:

 Name:

/s/ Adena T. Friedman Adena T. Friedman President and Chief Executive Officer

Date: August 5, 2020

By:	/s/ Michael Ptasznik
Name:	Michael Ptasznik
Title:	Executive Vice President, Corporate Strategy and Chief Financial Officer



# Nasdaq, Inc. Board Compensation Policy

### Amended and Restated as of the 2020 Annual Meeting of Stockholders

1

Chief Financial Officer /

Version 2.1

## **Purpose & Statement Of Policy**

Annual Non-Employee Director ("Director") compensation consists of the following elements, each of which is discussed further below: (i) annual retainer, (ii) annual equity award, (iii) annual committee chair fees and (v) annual committee member fees.

Director compensation will be based on a compensation year in connection with the annual meeting of stockholders (the "Annual Meeting"). This enables Directors to receive equity immediately following election and appointment to the Board at the Annual Meeting.

## **Applicability & Scope**

This Policy is applicable to all non-employee Directors of Nasdaq, Inc.

## **Annual Retainer**

- Annual Director Retainer compensation is equal to a total value of \$75,000 for each Director, other than the Chairman of the Board.
- The Lead Independent Director, if any, will receive the Annual Director Retainer plus an additional Lead Independent Director Retainer of \$75,000.
- The Chairman of the Board will receive Annual Board Chairman Retainer compensation equal to a total value of \$240,000.
- Annual Retainer compensation will be delivered in the form of equity; however, Directors may annually elect to
  receive the entire Retainer compensation in cash or equity. Each Director will have the opportunity to make this
  election during the thirty (30) day period preceding the Annual Meeting. If the Director declines to make an election,
  the entire Annual Retainer will be paid in equity.
- Equity will be issued as Restricted Stock Units to each eligible director automatically on the date of the Annual Meeting immediately following the Director's election and appointment by the Board. The equity portion selected will be paid in accordance with the "Policies and Procedures Relating to Equity Grants" below.

## **QUESTIONS**?

Please contact the Stock Plan Administrator if at any time you have questions about the equity element of the policy. Please contact the Office of the Corporate Secretary with questions about the cash element of the policy.

- If cash is selected, the cash portion will be paid semiannually in arrears, in equal installments, no later than the fifteenth day of the third month following the end of the semi-annual period; provided, however, that a Director will have a right to receive a cash payment for any given period only if that person serves as a Director during all or a portion of that period, with the cash payment for the period being prorated in the case of a person who serves as a Director during only a portion of a period (other than on account of death or disability).
- A Director appointed after the annual shareholders meeting will be eligible to receive a prorated share of the Annual Retainer compensation. Such a Director may elect to receive the entire prorated share of the Annual Retainer compensation in cash or equity. Equity will be paid retroactively on the date of the next Annual Meeting. Any cash portion will be paid semi-annually in arrears.

#### **Annual Equity Award**

- All Directors, including the Chairman and Lead Independent Director, will receive an additional annual equity award in the form of Restricted Stock Units, in the amount of \$260,000 per annum.
- The annual equity award will be granted to each Director automatically on the date of the Annual Meeting immediately following the Director's election and appointment to the Board.
- The annual equity award will be paid in accordance with the "Policies and Procedures Relating to Equity Grants" below.

#### **Annual Committee Chair Fees**

- The Chairperson of the Audit Committee will receive an Annual Chair Fee of \$40,000.
- The Chairperson of the Management Compensation Committee will receive an Annual Chair Fee of \$30,000.
- The Chairperson of the Finance and Nominating & Governance Committees will receive an Annual Chair Fee of \$20,000.
- The Annual Chair fees will be paid in equity; however, each Chairperson may elect to receive the entire Annual Chair fees in cash. The Annual Chair fees will be issued as Restricted Stock Units to each eligible director automatically on the date of the Annual Meeting immediately following the Director's election and appointment by the Board. Fees paid in equity will

be paid in accordance with the "Policies and Procedures Relating to Equity Grants" below.

 If cash is selected, the cash portion will be paid semiannually in arrears, in equal installments, no later than the fifteenth day of the third month following the end of the semi-annual period; provided, however, that a Director will have a right to receive a cash payment for any given period only if that person serves as a Director during all or a portion of that period, with the cash payment for the period being prorated in the case of a person who serves as a Director during only a portion of a period (other than on account of death or disability).

#### **Annual Committee Member Fees**

- Each Non-Chair Member of the Audit Committee will receive an annual membership fee of \$20,000.
- Each Non-Chair Member of the Management Compensation Committee and Nominating and Governance Committee will receive an annual membership fee of \$10,000.
- Each Non-Chair Member of the Finance Committee will receive an annual membership fee of \$5,000.
- The Annual Committee Member fees will be paid in equity; however, each Non-Chair Member may elect to receive the entire Annual Committee Member fees in cash. The Annual Committee Member fees will be issued as Restricted Stock Units to each eligible director automatically on the date of the Annual Meeting immediately following the Director's election and appointment by the Board. Fees paid in equity will be paid in accordance with the "Policies and Procedures Relating to Equity Grants" below.
- If cash is selected, the cash portion will be paid semiannually in arrears, in equal installments, no later than the fifteenth day of the third month following the end of the semi-annual period; provided, however, that a Director will have a right to receive a cash payment for any given period only if that person serves as a Director during all or a portion of that period, with the cash payment for the period being prorated in the case of a person who serves as a Director during only a portion of a period (other than on account of death or disability).

#### Policies And Procedures Relating To Equity Grants

#### General

• All Director equity will be granted under the Equity Plan.





- Calculation of the number of shares of equity to be awarded to Directors will be valued at 100% of face value and based on the closing price of Nasdaq's common stock on the date of the grant. Equity awards are non-transferable and must be issued to the Director.
- Any grants of equity under this policy shall be exempt pursuant to Rule 16b-3 under the Securities Exchange Act of 1934, as amended.

#### Vesting

- Equity awards will vest 100% one (1) year from the date of the grant. Equity awards will also vest upon the scheduled expiration of a Director's term, if such term is not renewed.
- Upon a Director's resignation (other than for death or disability) prior to the end of the Director's term, equity awards will be forfeited.
- Upon termination of a Director for "Misconduct," all equity awards will be forfeited without further consideration to the Director.
- Upon termination of a Director on account of his death or disability, equity awards will vest.
- Shortly after vesting, vested shares will appear in the Director's account at E\*Trade. To view this information, a Director may log directly onto his or her online E\*Trade account at https://us.etrade.com/e/t/ user/login\_sp. Additionally, a Director may contact E\*Trade's Executive Services Team at 1.866.987.2339 or via email at executiveservices@etrade.com

#### **Equity Agreements, Share Restrictions & Voting Rights**

- Equity awards will be evidenced by an Equity Award Agreement to be entered into with each Director.
- Once vested, shares will be freely tradeable. Nasdaq does not have a repurchase right or obligation.
- Trading in Nasdaq shares, however, is subject to the Director and Executive Officers Trading Policy and to any contractual restrictions on transfer, such as lock-up agreements, that may be applicable.

#### **Reporting and Disclosure**

 SEC Form 4s (Change in Beneficial Ownership) must be filed by each Director with the SEC within 2 business days of equity grants. The Director may request Nasdaq's assistance with the preparation and filing of Form 4s and other Section 16 reports by providing a completed Power of Attorney and CIK/ CCC Code, if the Director has a CIK/CCC Code currently assigned. • Equity will be reflected as stock owned by Directors, if required, in the Beneficial Ownership Table of

the Nasdaq Proxy and will be disclosed under the general Director Compensation section of the Proxy.

#### **Stock Ownership Guidelines For Directors**

• Stock ownership guidelines for Directors of Nasdaq are as follows.

	Value of Shares Owned
Chairman of the Board	6x Annual Board Chairman Equity Grant
All Other Directors	2x Annual Director Equity Grant

- New Directors are expected to meet the applicable level of ownership within four years of their election to the Board of Directors.
- The value of shares owned will be calculated based upon Nasdaq's average closing common stock price for a 90 day period prior to the date on which the Director is expected to meet the applicable level of stock ownership.
- Shares that count toward meeting the stock ownership guidelines include:
  - Shares owned outright (e.g., shares obtained upon option exercise, shares purchased in the open market, etc.)
  - Shared ownership (e.g., shares owned or held in trust by immediate family)
  - Vested and unvested restricted shares
- Shares that do not count toward meeting the stock ownership guidelines:
  - Vested stock options
  - Unvested stock options
- Once an applicable guideline threshold has been attained, the Director is expected to continuously retain sufficient share ownership to meet the guideline for as long as the Director is subject to the Stock Ownership Guidelines.
- There may be instances where an exception to the guidelines is necessary or appropriate, including in cases where the satisfaction of the guidelines would place a severe hardship on the Director. In such cases, the Chairman of the Board will make a final determination as to whether an exception to the Stock Ownership Guidelines, in whole or in part, will be granted.

### NASDAQ, INC.

#### **RESTRICTED STOCK UNIT AWARD CERTIFICATE**

Award Date: [Date]       Number of Restricted       Final Vesting Date:	d Date: I Date I
---	------------------

THIS CERTIFIES THAT Nasdaq, Inc. (the "Company") has on the Award Date specified above granted to

### [NAME]

(the "Participant") an award (the "Award") to receive the number of Restricted Stock Units (the "RSUs") indicated in the box above labeled "Number of Restricted Stock Units," each RSU representing the right to receive one share of the Company's common stock, \$.01 per value per share (the "Share"), subject to certain restrictions and on the terms and conditions contained in this award certificate ("Award Certificate") and the Nasdaq, Inc. Equity Incentive Plan (as amended and restated April 24, 2018) (the "Plan"). Capitalized terms not otherwise defined have the meanings set forth in the Plan. A copy of the Plan is available from Human Resources, and is also available on the Company's website.

\* \* \*

#### 1. Rights of the Participant with Respect to the Restricted Stock Units.

(a) Prior to vesting of the RSUs pursuant to Section 2, (i) the Participant shall not be treated as a shareholder as to Shares issuable to the Participant with respect to such RSUs, and shall only have a contractual right to receive such Shares following such vesting, unsecured by any assets of the Company or its Subsidiaries; (ii) the Participant shall not be permitted to vote the RSUs or the Shares issuable with respect to such RSUs; and (iii) the Participant's right to receive such Shares following vesting of the RSUs shall be subject to the adjustment provisions set forth in Section 13 of the Plan. The RSUs shall be subject to all of the restrictions hereinafter set forth.

(b) At the sole discretion of the Committee, the Participant shall be permitted to receive cash payments equal to the dividends and distributions paid on Shares (other than dividends or distributions of securities of the Company which may be issued with respect to Shares by virtue of any stock split, combination, stock dividend or recapitalization) to the same extent as if each RSU was a Share, and those Shares were not subject to the restrictions imposed by this Award Certificate and the Plan; provided, however, that no dividends or distributions shall be payable to or for the benefit of the Participant with respect to record dates for such dividends or distributions occurring on or after the date, if any, on which the Participant has forfeited the RSUs.

### 2. <u>Vesting</u>.

(a) Except as otherwise provided under this Award Certificate, the RSUs shall vest in accordance with the following vesting schedule: 33% of the RSUs shall vest on the second

anniversary of the Award Date (specified above); an additional 33% of the RSUs shall vest on the third anniversary of the Award Date; and the remaining balance of the RSUs shall vest on the fourth anniversary of the Award Date (the "Final Vesting Date"); provided, in each case, that the Participant remains in continuous employment with the Company or any of its Subsidiaries until such date(s).

(b) If, prior to the <u>Final Vesting Date</u> of the RSUs under paragraph (a) above the Participant has a Separation from Service (as defined in the Plan) with the Company or any of its Subsidiaries for any reason (voluntary or involuntary), then such non-vested RSUs shall be immediately and irrevocably forfeited, except as otherwise provided in Section 8(e)(ii) of the Plan (Separation from Service by reason of death or Retirement) or Section 12 of the Plan (Separation from Service following a Change in Control). Notwithstanding anything to the contrary in the Plan or this Award Certificate, and for purposes of clarity, any Separation from Service shall be effective as of the date the Participant's active employment ends and shall not be extended by any statutory or common law notice period.

(c) If, prior to the vesting of the RSUs under paragraph (a) above the Participant is determined by the insurance carrier under the Company's then-current long-term disability plan to be entitled to receive benefits under such plan, and, by reason of such Disability, is deemed to have a Separation from Service (within the meaning of the Plan), then an amount of unvested RSUs shall vest as described in Section 8(e)(iii) of the Plan.

3. Issuance of Shares. Following the applicable vesting date with respect to the RSUs, and subject to the terms and conditions of the Plan, the Company will issue Shares with respect to such vested RSUs net of any Shares withheld by the Company to satisfy the payment of taxes as described in Section 6 of this Award Certificate. Such issuance shall take place as soon as practicable following the applicable vesting date (but in no event later than 60 days following the applicable vesting date described in Section 2(a), (b) or (c) above). The Shares issued in respect of the RSUs shall be subject to such stop transfer orders and other restrictions as the Committee may determine is required by the rules, regulations, and other requirements of the Securities and Exchange Commission, The Nasdaq Stock Market, any applicable federal, state or local laws and the Company's Certificate of Incorporation and By-Laws, and the Committee may cause a legend or legends to be put on such Shares to make appropriate reference to such restrictions. The Company may make delivery of Shares in settlement of RSUs by either (A) delivering certificates representing such Shares to the Participant, registered in the name of the Participant, or (B) by depositing such Shares into a stock brokerage account maintained for the Participant. The Company will not deliver any fractional shares of Common Stock but will instead round down to the next full number the amount of shares of Common Stock to be delivered.

4. <u>No Right to Continued Employment</u>. Neither the Plan nor this Award Certificate shall confer on the Participant any right to be retained, in any position, as an employee, consultant or director of the Company, and nothing in this Award Certificate or the Plan shall be construed to limit the discretion of the Company (or subsidiary that employs the Participant) to terminate the Participant's employment at any time, with or without cause.

## 5. <u>Transferability</u>.

(a) The RSUs are not transferable and may not be sold, assigned, transferred, disposed of, pledged or otherwise encumbered by the Participant, other than by will or the laws of descent and distribution. Upon such transfer (by will or the laws of descent and distribution), such transferee in interest shall take the rights granted herein subject to all the terms and conditions hereof.

(b) Subject to Section 5(a) hereof, in order to comply with any applicable securities laws, the Shares issued to the Participant with respect to vested RSUs may only be sold by the Participant following registration of such Shares under the U.S. Securities Act of 1933, as amended, or pursuant to an exemption therefrom.

(c) Following settlement and issuance of Shares, in the event the Company permits Participant to arrange for sale of Shares through a broker or another designated agent of the Company, Participant acknowledges and agrees that the Company may block any such sale and/ or cancel any order to sell placed by the Participant, in each case if the Participant is not then permitted under the Company's insider trading policy to engage in transactions with respect to securities of the Company. If the Committee determines that the ability of the Participant to sell or transfer Shares is restricted, then the Company may notify the Participant in accordance with Section 14 of this Award Certificate. The Participant may only sell such Shares in compliance with such notification from the Company.

## 6. <u>Withholding.</u>

(a) In order to comply with all applicable federal, state and local tax laws or regulations, the Company may take such actions as it deems appropriate to ensure that all applicable federal, state and local income, payroll or other taxes are withheld or collected from the Participant.

In accordance with the terms of the Plan, and such rules as may be adopted by the (b) Committee under the Plan, the Participant may elect to satisfy the Participant's federal, state and local tax withholding obligations arising from the receipt of, the vesting of or the lapse of restrictions relating to, or the settlement of, the RSUs, by (i) delivering cash, check or money order payable to the Company, (ii) delivering to the Company other Shares, (iii) having the Company withhold a portion of the Shares otherwise to be delivered having a Fair Market Value sufficient to satisfy the statutory withholding required with respect thereto to the extent permitted by the Company; or (iv) having the Company (or the Subsidiary that employs the Participant) withhold any amounts necessary to pay the statutory withholding required from the Participant's salary or other amounts payable to the Participant. The Company will not deliver any fractional shares of Common Stock but will instead round down to the next full number the amount of shares of Common Stock to be delivered. The Participant's election must be made on or before the date that any such withholding obligation with respect to the RSUs arises. If the Participant fails to timely make such an election, the Company shall have the right to withhold a portion of the Shares otherwise to be delivered having a Fair Market Value equal to the statutory amount of withholding with respect to applicable taxes, as determined by the Company in its sole

discretion. The net settlement of the shares underlying the vested RSUs and the delivery of Shares previously owned are hereby specifically authorized alternatives for the satisfaction of the foregoing withholding obligation. To the extent necessary to meet any obligation to withhold Federal Insurance Contributions Act taxes before delivery of the Shares, the Company is authorized to deduct those taxes from other current wages or other compensation.

7. <u>Governing Law</u>. This Award Certificate shall be governed by and construed in accordance with the laws of the State of Delaware, without regard to the conflicts of law provisions thereof.

8. <u>Amendments</u>. The Company, acting by means of the Committee, has the right, as set forth in the Plan, to amend, alter, suspend, discontinue or cancel this Award, prospectively or retroactively; provided however, that no such amendment, alteration, suspension, discontinuance or cancelation of the RSUs will adversely affect the Participant's material rights under this Award Certificate without the Participant's consent. The Company has the authority to amend this Award Certificate, consistent with the foregoing, without the Participant's written agreement, except as set forth in this Section 8.

In the event that the Company is reorganized or liquidated, or if all or substantially all of its assets are sold, or if the Company is merged or consolidated with another corporation or entity (or in the event the Company consummates a written agreement to accomplish any of the foregoing), the Committee may, in its sole discretion and upon at least 10 days advance notice to the Participant, cancel any outstanding RSUs and cause the Participant to be paid (in cash or in stock, or any combination thereof) the value of such RSUs based upon the price per Share received or to be received in the transaction.

9. <u>Administration</u>. This Award Certificate shall at all times be subject to the terms and conditions of the Plan. The Committee shall have sole and complete discretion with respect to all matters reserved to it by the Plan and decisions of the Committee with respect thereto and this Award Certificate shall be final and binding upon the Participant and the Company. The Committee has the authority and discretion to determine any questions which arise in connection with the award of the RSUs hereunder.

## 10. Compliance with Code Section 409A for U.S. Taxpayers.

(a) Distributions of Shares in settlement of RSUs as described herein which represent a "deferral of compensation" within the meaning of Code section 409A shall conform to the applicable requirements of Code section 409A, including, without limitation, the requirement that a distribution to a Participant who is a "specified employee" within the meaning of Code section 409A(a)(2)(B)(i) which is made on account of the specified employee's Separation from Service shall not be made before the date which is six (6) months after the date of Separation from Service. However, distributions as aforesaid shall not be deemed to be a "deferral of compensation" subject to Code section 409A to the extent provided in the exception in Treasury Regulation Section 1.409A-1(b)(4) for short-term deferrals.

(b) It is the intention of the Company and Participant that this Award Certificate not result in an unfavorable tax consequences to Participant under Code Section 409A. Accordingly, as permitted by the Plan, the Company may at any time (without the consent of the Participant) modify or amend the Plan or this Award Certificate to the extent necessary to ensure that the Award is not "deferred compensation" subject to Code Section 409A (or, alternatively, to conform to the requirements of Code Section 409A). Any such amendments shall be made in a manner that preserves to the maximum extent possible the intended benefits to Participant. This paragraph does not create an obligation on the part of Company to modify this Award Certificate and does not guarantee that the amounts or benefits owed under this Award Certificate will not be subject to interest and penalties under Code Section 409A. For purposes of applying the provisions of Code Section 409A, to the extent applicable, each group of Restricted Stock Units that would vest in accordance with Section 2(a) shall be treated as a separate payment.

(c) While the Company intends that this Award Certificate and the RSUs granted hereunder comply with or be exempt from the requirements of Code Section 409A and any related regulations or other guidance promulgated thereunder, neither the Company or the Committee nor any of their respective affiliates shall be liable to any person for the tax consequences of any failure to comply with the requirements of Code Section 409A or any other tax consequences relating to this Award.

11. <u>Imposition of Other Requirements</u>. The Company reserves the right to impose other requirements on the Participant's participation in the Plan, on the RSUs and on any Shares acquired under the Plan, to the extent the Company determines it is necessary or advisable in order to comply with local law or facilitate the administration of the Plan, and to require the Participant, as a condition of receipt of Shares underlying an RSU, to sign any additional Award Certificates or undertakings that may be necessary to accomplish the foregoing.

12. <u>Nature of Grant</u>. In accepting the Award, the Participant acknowledges, understands and agrees that:

(i) the Plan is established voluntarily by the Company, it is discretionary in nature, and may be modified, amended, suspended or terminated by the Company at any time, to the extent permitted by the Plan;

(ii) all decisions with respect to future Awards or other grants, if any, will be at the sole discretion of the Company;

(iii) the grant of the RSUs and the Participant's participation in the Plan shall not create a right to employment or be interpreted as forming an employment or service contract with the Company, the Participant's employer or any Subsidiary, and shall not interfere with the ability of the Company, the Participant's employer or any Subsidiary, as applicable, to terminate the Participant's employment or service relationship (if any);

(iv) the Participant is voluntarily participating in the Plan;

(v) the RSUs and any Shares issued under the Plan and the income and value of the same are not intended to replace any pension rights or compensation;

(vi) the future value of the Shares underlying the RSUs is unknown and indeterminable;

(vii) unless otherwise agreed with the Company, the Award and the Shares subject to the Award, and the income and value of same, are not granted as consideration for, or in connection with, the service Participant may provide as a director of a Subsidiary of the Company; and

(viii) no claim or entitlement to compensation or damages shall arise from forfeiture of the RSUs resulting from Separation from Service (for any reason whatsoever, whether or not later found to be invalid or in breach of employment laws in the jurisdiction where the Participant is employed or the terms of the Participant's employment agreement, if any), and in consideration of the grant of the RSUs to which the Participant is otherwise not entitled, the Participant irrevocably agrees never to institute any claim against the Company, any of its Subsidiaries or the Participant's employer, waives his ability, if any, to bring any such claim, and releases the Company, its Subsidiaries and the Participant's employer from any such claim; if, notwithstanding the foregoing, any such claim is allowed by a court of competent jurisdiction, then, by participating in the Plan, the Participant shall be deemed irrevocably to have agreed not to pursue such claim and agrees to execute any and all documents necessary to request dismissal or withdrawal of such claim.

13. <u>Consent to Collection, Processing and Transfer of Personal Data</u>. Pursuant to applicable personal data protection laws, the Company hereby notifies the Participant of the following in relation to the Participant's personal data and the collection, processing and transfer of such data in relation to the Company's grant of this Award and the Participant's participation in the Plan. The collection, processing and transfer of the Participant's personal data are necessary for the Company's administration of the Plan and the Participant's participation in the Plan. The Participant's denial and/or objection to the collection, processing and transfer of personal data may affect the Participant's participation in the Plan. As such, the Participant voluntarily explicitly and unambiguously acknowledges and consents (where required under applicable law) to the collection, use, processing and transfer of personal data as described in this Award Certificate and any other Award grant materials by and among, as applicable, the Company, its Subsidiaries and/or the Participant's employer for the purpose of implementing, administering and managing the Participant's participation in the Plan.

The Company and the Subsidiaries, including the Participants employer hold certain personal information about the Participant, including, but not limited to his or her name, home address, email address and telephone number, date of birth, social security number, passport number or other employee identification number, salary, nationality, job title, any Shares or directorships held in the Company, details of all Awards or any other entitlement to Shares awarded, canceled, purchased, vested, unvested or outstanding in Participant's favor, for the exclusive purpose of managing and administering the Plan ("Data").

## The Company and its Subsidiaries, including the Participant's employer, will transfer Data amongst themselves as necessary for the purpose of implementation, administration and

management of the Participant's participation in the Plan, and the Company and its Subsidiaries, including the Participant's employer, may each further transfer Data to a designated Plan broker, administrative agent or such other stock plan service provider as may be selected by the Company presently or in the future (a "Plan Service Provider"), which may be assisting the Company in the implementation, administration and management of the Plan. These recipients may be located throughout the world. The Participant understands that if he or she resides outside the United States, the Participant may request a list with the names and addresses of any potential recipients of the Data by contacting the Participant's local human resources representative. The Participant hereby authorizes (where required under applicable law) the Company, any Plan Service Provider and any other possible recipients which may assist the Company (presently or in the future) to receive, possess, use, retain and transfer the Data, in electronic or other form, for the sole purpose of implementing, administering and managing the Participant's participation in the Plan. Furthermore, the Participant acknowledges and understands that the transfer of the Data to the Company or its Subsidiaries, including the Participant's employer, to any Plan Service Provider, or to any third parties is necessary for the Participant's participation in the Plan. The Participant understands that Data will be held only as long as is necessary to implement, administer and manage the Participant's participation in the Plan. If the Participant does not consent, or if the Participant later seeks to revoke his or her consent, the Participant's employment status or service and career with the Company and its Subsidiaries will not be affected. The only consequence of refusing or withdrawing the Participant's consent is that the Company may not be able to grant the Participant RSUs or other awards or administer or maintain such awards. Therefore, the Participant acknowledges that withdrawal of consent may affect the Participant's ability to vest in or realize benefits from the RSUs, and the Participant's ability to participate in the Plan, in which case neither the Company nor any of its Subsidiaries, including the Participant's employer, will have any liability or obligation to the Participant related to this Award. For more information on the consequences of refusal to consent or withdrawal of consent, the Participant understands that he or she may contact his or her local human resources representative.

Finally, upon request of the Company or the Participant's employer, the Participant agrees to provide an executed data privacy consent form (or any other agreements or consents that may be required by the Company and/or the Participant's employer) that the Company and/or the Participant's employer) that the Company and/or the Participant's employer may deem necessary to obtain from the Participant for the purpose of administering the Participant's participation in the Plan in compliance with the data privacy laws in the Participant's country, either now or in the future. The Participant understands and agrees that the Participant will not be able to participate in the Plan if the Participant fails to provide any such consent or agreement requested by the Company and/or the Participant's employer.

14. <u>Notices</u>. Any notice, request, instruction or other document given under this Award Certificate shall be in writing and may be delivered by such method as may be permitted by the Company, and shall be addressed and delivered, in the case of the Company, to the Secretary of the Company at the principal office of the Company and, in the case of the Participant, to the Participant's address as shown in the records of the Company or to such other address as may be designated in writing (or by such other method approved by the Company) by either party.

15. <u>Severability</u>. The invalidity or unenforceability of any provision of this Award Certificate shall not affect the validity or enforceability of any other provision of this Award Certificate, and each other provision of the Award Certificate shall be severable and enforceable to the extent permitted by law. 16. <u>Award Subject to Plan; Amendments to Award</u>. This Award is subject to the Plan as approved by the shareholders of the Company. The terms and provisions of the Plan as it may be amended from time to time are hereby incorporated herein by reference. In the event of a conflict between any term or provision contained in this Award Certificate and a term or provision of the Plan, the applicable terms and provisions of this Award Certificate will govern and prevail.

17. <u>Discretionary Nature of Plan; No Vested Rights</u>. The Plan is discretionary in nature and limited in duration, and may be amended, cancelled, or terminated by the Company, in its sole discretion, at any time. The grant of the Award represented by this Award Certificate is exceptional, voluntary and occasional and does not create any contractual or other right to receive an award or benefit in lieu of an award in the future, even if awards have been granted repeatedly in the past. Future Awards, if any, will be at the sole discretion of the Company, including, but not limited to, the form and timing of an Award, the number of Shares subject to the Award, and the vesting provisions. Any amendment, modification or termination of the Plan shall not constitute a change or impairment of the terms and conditions of the Participant's employment with the Company.

18. <u>No Advice Regarding Grant</u>. The Company is not providing any tax, legal or financial advice, nor is the Company making any recommendations regarding the Participant's participation in the Plan, or his acquisition or sale of the underlying Shares. The Participant acknowledges that he should consult with his own personal tax, legal and financial advisors regarding his participation in the Plan before taking any action related to the Plan.

19. <u>Entire Agreement</u>. This Award Certificate represents the entire understanding and agreement between the parties with respect to the subject matter of this Award Certificate and supersedes and replaces all previous agreements, arrangements, understandings, rights, obligations and liabilities between the parties in respect of such matters.

20. <u>Execution of Agreement</u>. By electronically or otherwise accepting this Award Certificate, the Participant acknowledges his or her understanding and acceptance of the terms and conditions of the Award. The Company has no obligation to issue the Participant Shares under this Award Certificate if the Participant does not accept the Award. Further, any acceptance of Shares issued pursuant to this Award Certificate shall constitute the Participant's acceptance of the Award and the Participant's agreement with all terms and conditions of the Award, as set forth in the Plan and this Award Certificate

## NASDAQ, INC.

By: Bryan Smith Title: EVP, Chief People Officer

#### NASDAQ, INC.

#### **RESTRICTED STOCK UNIT AWARD CERTIFICATE**

Award Date: [DATE] Number of Restricted Stock Units: [NUMBI	R]
---	----

THIS CERTIFIES THAT Nasdaq, Inc. (the "Company") has on the Award Date specified above granted to

#### [NAME OF DIRECTOR]

(the "Director") an award (the "Award") to receive the number of Restricted Stock Units (the "RSUs" or "Restricted Stock Units") indicated in the box above labeled "Number of Restricted Stock Units," with each RSU representing the right to receive one share ("Share") of the Company's common stock, \$.01 per value per share (the "Common Stock"), subject to certain restrictions and on the terms and conditions contained in this award certificate (the "Award Certificate") and the Nasdaq, Inc. Equity Incentive Plan (as amended and restated April 24, 2018) (the "Plan"). Capitalized terms not otherwise defined have the meanings set forth in the Plan. A copy of the Plan is available from the People @ Nasdaq team, and is also available on the Company's website.

\* \* \*

1. <u>Rights of the Director with Respect to the Restricted Stock Units.</u>

(a) Prior to vesting of the Restricted Stock Units pursuant to Section 2, (i) the Director shall not be treated as a shareholder as to Shares issuable to the Director with respect to such Restricted Stock Units, and shall only have a contractual right to receive such Shares following such vesting, unsecured by any assets of the Company or its Subsidiaries; (ii) the Director shall not be permitted to vote the Restricted Stock Units or the Shares issuable with respect to such Restricted Stock Units; and (iii) the Director's right to receive such Shares following vesting of the Restricted Stock Units shall be subject to the adjustment provisions set forth in Section 13 of the Plan. The Restricted Stock Units shall be subject to all of the restrictions hereinafter set forth.

(b) At the sole discretion of the Committee, the Director shall be permitted to receive cash payments equal to the dividends and distributions paid on Shares (other than dividends or distributions of securities of the Company which may be issued with respect to Shares by virtue of any stock split, combination, stock dividend or recapitalization) to the same extent as if each Restricted Stock Unit was a Share, and those Shares were not subject to the restrictions imposed by this Award Certificate and the Plan; provided, however, that no dividends or distributions shall be payable to or for the benefit of the Director with respect to record dates for such dividends or distributions occurring on or after the date, if any, on which the Director has forfeited the Restricted Stock Units.

# 2. <u>Vesting</u>.

(a) Except as otherwise provided under this Award Certificate, and contingent upon the Director's continued service, the Restricted Stock Units shall vest in accordance with the following vesting schedule: 100% of the Restricted Stock Units shall vest on the first anniversary of the Award Date (specified above) (the "Final Vesting Date").

# 3. <u>Termination of Service.</u>

(a) If the Company terminates the Director's service on the Board on account of "Misconduct" (as such term is defined below), all Restricted Stock Units which have not as of the date of such termination become vested shall be deemed canceled and forfeited on the effective date of such termination without further consideration to the Director.

(b) If the Director's service on the Board terminates by reason of death or "Disability" (as such term is defined below), all Restricted Stock Units shall become vested on the date of such termination.

(c) If the Director's service on the Board terminates by reason of the expiration of his "Term" (as such term is defined below) prior to the date his Restricted Stock Units would otherwise vest pursuant to Section 2 hereof, all Restricted Stock Units shall become vested Restricted Stock Units.

(d) If the Director's service on the Board terminates for any reason other than those set forth in Sections (a) through (c) of this Section 3, all Restricted Stock Units which have not as of the date of such termination become vested shall be deemed canceled and forfeited on the effective date of such termination without further consideration to the Director.

(e) For purposes of this Award Certificate the terms "Misconduct," "Disability," and "Term" shall have meanings set forth in this Section 3(e):

- 1. "Misconduct" means the Director's conviction of, or pleading *nolo contendre* to a felony or to any crime, whether a felony or misdemeanor, involving the purchase or sale of any security, mail or wire fraud, theft or embezzlement of Company property or a material breach of the Director's fiduciary duty to the Company or its shareholders.
- 2. "Disability" means the Director's physical or mental incapacity for a period of 45 consecutive working days or 60 days in a six (6) month period which makes the Director unable to perform his duties to the Company. Any question as to the existence of the Disability of the Director shall be determined by a qualified physician selected by the Company.

3. "Term" shall mean each term of service on the Board commencing on the Director's election or most recent re-election to the Board and ending on the first anniversary thereafter unless the Director was elected for a longer or shorter period, in which event the longer or shorter period shall be the Term; provided, however, that the Term shall be deemed to include any automatic renewal thereof.

4. Issuance of Shares. Following the applicable vesting date with respect to the Restricted Stock Units, and subject to the terms and conditions of the Plan, the Company will issue Shares with respect to such vested Restricted Stock Units, net of any Shares withheld by the Company to satisfy the payment of taxes as described in Section 7 herein. Such issuance shall take place as soon as practicable following the applicable vesting date (but in no event later than 60 days following the applicable vesting date described in Section 2 above). The Shares issued in respect of the Restricted Stock Units shall be subject to such stop transfer orders and other restrictions as the Committee may determine is required by the rules, regulations, and other requirements of the Securities and Exchange Commission, The Nasdaq Stock Market, any applicable federal, state or local laws and the Company's Certificate of Incorporation and By-Laws, and the Committee may cause a legend or legends to be put on such Shares to make appropriate reference to such restrictions. The Company may make delivery of Shares in settlement of Restricted Stock Units by either (A) delivering certificates representing such Shares to the Director, registered in the name of the Director, or (B) by depositing such Shares into a stock brokerage account maintained for the Director. The Company will not deliver any fractional shares of Common Stock but will instead round down to the next full number the amount of shares of Common Stock to be delivered.

Notwithstanding anything in this Section 4 to the contrary, the Company may, in its sole discretion, settle the Restricted Stock Units in the form of a cash payment to the extent settlement in Shares is prohibited under local law, or would require the Director, the Company and/or a Subsidiary to obtain the approval of any governmental and/or regulatory body in the Director's country of residence (and country where the Director performs services, if different). Alternatively, the Company may, in its sole discretion, settle the Restricted Stock Units in the form of Shares but require the Director to immediately sell such Shares (in which case, the Award Certificate shall give the Company the authority to issue sales instructions on behalf of the Director).

5. <u>No Right to Continued Service</u>. Neither the Plan nor this Award Certificate shall confer on the Director any right to be retained, in any position, as an employee, consultant or director of the Company.

# 6. <u>Transferability</u>.

(a) At any time prior to becoming vested, the Restricted Stock Units are not transferable and may not be sold, assigned, transferred, disposed of, pledged or otherwise encumbered by the Director, other than by will or the laws of descent and distribution. Upon such transfer (by will or the laws of descent and distribution), such transferee in interest shall take the rights granted herein subject to all the terms and conditions hereof.

(b) Subject to Section 6(a) hereof, in order to comply with any applicable securities laws, the Shares issued to the Director with respect to vested Restricted Stock Units may only be sold by the Director following registration of such Shares under the U.S. Securities Act of 1933, as amended, or pursuant to an exemption therefrom.

(c) Following settlement and issuance of Shares, in the event the Company permits the Director to arrange for sale of Shares through a broker or another designated agent of the Company, Director acknowledges and agrees that the Company may block any such sale and/or cancel any order to sell placed by the Director, in each case if the Director is not then permitted under the Company's insider trading policy to engage in transactions with respect to securities of the Company. If the Committee determines that the ability of the Director to sell or transfer Shares is restricted, then the Company may notify the Director in accordance with Section 13 of this Award Certificate. The Director may only sell such Shares in compliance with such notification from the Company.

## 7. <u>Withholding.</u>

The Director acknowledges that, regardless of any action taken by the (a) Company, the ultimate liability for all income tax, social insurance, payroll tax, fringe benefits tax, payment on account or other tax-related items related to the Director's participation in the Plan and legally applicable to the Director ("Tax-Related Items"), is and remains the Director's responsibility and may exceed any amount actually withheld by the Company and/or any Subsidiary. The Director further acknowledges that the Company (i) make no representations or undertakings regarding the treatment of any Tax-Related Items in connection with any aspect of the Restricted Stock Units, including the grant, vesting or settlement of the Restricted Stock Units, the issuance of Shares upon settlement of the RSUs, the subsequent sale of Shares acquired pursuant to such issuance and the receipt of any dividends and/or dividend equivalent amounts; and (ii) do not commit to, and are under no obligation to, structure the terms of the grant or any aspect of the Restricted Stock Units to reduce or eliminate Director's liability for Tax-Related Items or achieve any particular tax result. Further, if the Director has become subject to Tax-Related Items in more than one jurisdiction, the Director acknowledges that the Company may be required to withhold or account for Tax-Related Items in more than one jurisdiction.

(b) In order to comply with all applicable federal, state and local tax laws or regulations, the Company may take such actions as it deems appropriate to ensure that all applicable Tax-Related Items are withheld or collected from the Director.

(c) In accordance with the terms of the Plan, and such rules as may be adopted by the Committee under the Plan, the Director may elect to satisfy the Director's obligations with regard to all Tax-Related Items arising from the receipt of, the vesting of or the lapse of restrictions relating to, the Restricted Stock Units, by (i) delivering cash, check or money order payable to the Company, (ii) delivering to the Company other Shares, (iii) having the Company withhold a portion of the Shares otherwise to be delivered having a Fair Market Value sufficient to satisfy the statutory withholding required with respect thereto to the extent permitted by the Company; or (iv) having the Company withhold any amounts necessary to pay the statutory withholding required from the Director's salary or other amounts payable to the Director. The

Company will not deliver any fractional Shares but will instead round down to the next full number the amount of Shares to be delivered. The Director's election must be made on or before the date that any such withholding obligation with respect to the Restricted Stock Units arises. If the Director fails to timely make such an election, the Company shall have the right to withhold a portion of the Shares otherwise to be delivered having a Fair Market Value equal to the statutory amount of withholding with respect to applicable taxes, as determined by the Company in its sole discretion. The net settlement of the shares underlying the vested Restricted Stock Units and the delivery of Shares previously owned are hereby specifically authorized alternatives for the satisfaction of the foregoing withholding obligation. To the extent necessary to meet any obligation to withhold Federal Insurance Contributions Act taxes before delivery of the Shares, the Company is authorized to deduct those taxes from other compensation.

8. <u>Governing Law</u>. This Award Certificate shall be governed by and construed in accordance with the laws of the State of Delaware, without regard to the conflicts of law provisions thereof.

9. <u>Amendments</u>. The Company, acting by means of the Committee, has the right, as set forth in the Plan, to amend, alter, suspend, discontinue or cancel this Award, prospectively or retroactively; provided however, that no such amendment, alteration, suspension, discontinuance or cancelation of the RSUs will adversely affect the Director's material rights under this Award Certificate without the Director's consent. The Company has the authority to amend this Award Certificate, consistent with the foregoing, without the Director's written agreement, except as set forth in this Section 9.

In the event that the Company is reorganized or liquidated, or if all or substantially all of its assets are sold, or if the Company is merged or consolidated with another corporation or entity (or in the event the Company consummates a written agreement to accomplish any of the foregoing), the Committee may, in its sole discretion and upon at least 10 days advance notice to the Director, cancel any outstanding RSUs and cause the Director to be paid (in cash or in stock, or any combination thereof) the value of such RSUs based upon the price per share of Common Stock received or to be received in the transaction.

10. <u>Administration</u>. This Award Certificate shall at all times be subject to the terms and conditions of the Plan. Capitalized terms not defined in this Award Certificate shall have the meanings set forth in the Plan. The Committee shall have sole and complete discretion with respect to all matters reserved to it by the Plan and decisions of the Committee with respect thereto and this Award Certificate shall be final and binding upon the Director and the Company. The Committee has the authority and discretion to determine any questions which arise in connection with the award of the Restricted Stock Units hereunder.

# 11. Compliance with Code Section 409A for U.S. Taxpayers.

(a) Distributions of Shares in settlement of Restricted Stock Units as described herein which represent a "deferral of compensation" within the meaning of Code Section 409A shall conform to the applicable requirements of Code Section 409A. However, distributions as aforesaid shall not be deemed to be a "deferral of compensation" subject to Code section 409A to the extent provided in the exception in Treasury Regulation Section 1.409A-1(b)(4) for short-term deferrals.

(b) It is the intention of the Company and Director that this Award Certificate not result in an unfavorable tax consequence to the Director under Code Section 409A. Accordingly, as permitted by the Plan, the Company may at any time (without the consent of the Director) modify or amend the Plan or this Award Certificate to the extent necessary to ensure that the Award is not "deferred compensation" subject to Code Section 409A (or, alternatively, to conform to the requirements of Code Section 409A). Any such amendments shall be made in a manner that preserves to the maximum extent possible the intended benefits to Director. This paragraph does not create an obligation on the part of Company to modify this Award Certificate will not be subject to interest and penalties under Code Section 409A. For purposes of applying the provisions of Code Section 409A, to the extent applicable, each group of Restricted Stock Units that would vest in accordance with Section 2 shall be treated as a separate payment.

(c) While the Company intends that this Award Certificate and the RSUs granted hereunder comply with or be exempt from the requirements of Code Section 409A and any related regulations or other guidance promulgated thereunder, neither the Company or the Committee nor any of their respective affiliates shall be liable to any person for the tax consequences of any failure to comply with the requirements of Code Section 409A or any other tax consequences relating to this Award.

12. <u>Imposition of Other Requirements</u>. The Company reserves the right to impose other requirements on the Director's participation in the Plan, on the Restricted Stock Units and on any Shares acquired under the Plan, to the extent the Company determines it is necessary or advisable in order to comply with local law or facilitate the administration of the Plan, and to require the Director, as a condition of receipt of Shares underlying a Restricted Stock Unit, to sign any additional Award Certificates or undertakings that may be necessary to accomplish the foregoing.

13. <u>Notices</u>. Any notice, request, instruction or other document given under this Award Certificate shall be in writing and may be delivered by such method as may be permitted by the Company, and shall be addressed and delivered, in the case of the Company, to the Secretary of the Company at the principal office of the Company and, in the case of the Director, to the Director's address as shown in the records of the Company or to such other address as may be designated in writing (or by such other method approved by the Company) by either party.

14. <u>Severability</u>. The invalidity or unenforceability of any provision of this Award Certificate shall not affect the validity or enforceability of any other provision of this Award Certificate, and each other provision of the Award Certificate shall be severable and enforceable to the extent permitted by law.

15. <u>Award Subject to Plan; Amendments to Award</u>. This Award is subject to the Plan as approved by the shareholders of the Company. The terms and provisions of the Plan as it may be amended from time to time are hereby incorporated herein by reference. In the event of a

conflict between any term or provision contained in this Award Certificate and a term or provision of the Plan, the applicable terms and provisions of this Award Certificate will govern and prevail.

16. <u>Discretionary Nature of Plan; No Vested Rights</u>. The Plan is discretionary in nature and limited in duration, and may be amended, cancelled, or terminated by the Company, in its sole discretion, at any time. The grant of the Award represented by this Award Certificate is exceptional, voluntary and occasional and does not create any contractual or other right to receive an award or benefit in lieu of an award in the future, even if awards have been granted repeatedly in the past. Future Awards, if any, will be at the sole discretion of the Company, including, but not limited to, the form and timing of an Award, the number of Shares subject to the Award, and the vesting provisions. Any amendment, modification or termination of the Plan shall not constitute a change or impairment of the terms and conditions of the Director's service with the Company.

17. <u>Electronic Delivery</u>. The Company may, in its sole discretion, decide to deliver any documents related to the RSU or future Awards granted under the Plan by electronic means or request the Director's consent to participate in the Plan by electronic means. By accepting this Award, the Director hereby consents and agrees to receive such documents by electronic delivery and agrees to participate in the Plan through an on-line or electronic system established and maintained by the Company or another third party designated by the Company.

17. <u>English Language</u>. The Director acknowledges and agrees that it is the Director's express intent that the Plan, this Award Certificate, any addendum and all other documents, notices and legal proceedings entered into, given or instituted pursuant to the Award, be drawn up in English. Unless specifically indicated, if the Director has received the Plan, this Award Certificate, any addendum or any other documents related to the Award translated into a language other than English, and if the meaning of the translated version is different than the English version, the English version shall control.

18. <u>Nature of Grant</u>. In accepting the Award, the Director acknowledges, understands and agrees that:

- (i) the Plan is established voluntarily by the Company, it is discretionary in nature, and may be modified, amended, suspended or terminated by the Company at any time, to the extent permitted by the Plan;
- the Award is voluntary and occasional and does not create any contractual or other right to receive future grants of RSUs, or benefits in lieu of RSUs, even if RSUs have been granted in the past;
- (iii) all decisions with respect to future Awards or other grants, if any, will be at the sole discretion of the Company;
- (iv) the Director is voluntarily participating in the Plan;

- (v) the future value of the Shares underlying the RSUs is unknown and indeterminable; and
- (vi) the Director acknowledges and agrees that neither the Company nor any Subsidiary shall be liable for any foreign exchange rate fluctuation between the Director's local currency and the United States Dollar that may affect the value of the RSUs or of any amounts due to the Director pursuant to the vesting and settlement of the RSU or the subsequent sale of any Shares issued upon settlement.

19. Consent to Collection, Processing and Transfer of Personal Data. Pursuant to applicable personal data protection laws, the Company hereby notifies the Director of the following in relation to the Director's personal data and the collection, processing and transfer of such data in relation to the Company's grant of this Award and the Director's participation in the Plan. The collection, processing and transfer of the Director's personal data are necessary for the Company's administration of the Plan and the Director's participation in the Plan. The Director's denial and/or objection to the collection, processing and transfer of personal data may affect the Director's participation in the Plan. As such, the Director voluntarily explicitly and unambiguously acknowledges and consents (where required under applicable law) to the collection, use, processing and transfer of personal data as described in this Award Certificate and any other Award grant materials by and among, as applicable, the Company and its Subsidiaries for the purpose of implementing, administering and managing the Director's participation in the Plan.

The Company holds certain personal information about the Director, including name, home address, email address and telephone number, date of birth, social security number, passport number or other employee identification number, salary, nationality, job title, any Shares or directorships held in the Company, details of all Awards or any other entitlement to Shares awarded, canceled, purchased, vested, unvested or outstanding in Director's favor, for the purpose of managing and administering the Plan ("Data"). The Data may be provided by the Director or collected, where lawful, from third parties, and the Company will process the Data for the exclusive purpose of implementing, administering and managing the Director's participation in the Plan. The Data processing will take place through electronic and nonelectronic means according to logics and procedures strictly correlated to the purposes for which Data are collected and with confidentiality and security provisions as set forth by applicable laws and regulations in the Director's country of residence. Data processing operations will be performed minimizing the use of personal and identification data when such operations are unnecessary for the processing purposes sought. Data will be accessible within the Company's organization only by those persons requiring access for purposes of the implementation, administration and operation of the Plan and for the Director's participation in the Plan.

The Company may further transfer Data to any third parties assisting the Company in the implementation, administration and management of the Plan. These recipients may be located in the European Economic Area, or elsewhere throughout the world, such as the United States. The Director hereby authorizes (where required under applicable law) them to receive,

possess, use, retain and transfer the Data, in electronic or other form, for purposes of implementing, administering and managing the Director's participation in the Plan, including any requisite transfer of such Data as may be required for the administration of the Plan and/ or the subsequent holding of Shares on the Director's behalf to a broker or other third party with whom the Director may elect to deposit any Shares acquired pursuant to the Plan.

The Director may, at any time, exercise his or her rights provided under applicable personal data protection laws, which may include the right to (a) obtain confirmation as to the existence of the Data, (b) verify the content, origin and accuracy of the Data, (c) request the integration, update, amendment, deletion, or blockage (for breach of applicable laws) of the Data, and (d) to oppose, for legal reasons, the collection, processing or transfer of the Data which is not necessary or required for the implementation, administration and/or operation of the Plan and the Director's participation in the Plan. The Director may seek to exercise these rights by contacting the Office of the Corporate Secretary.

Finally, upon request of the Company, the Director agrees to provide an executed data privacy consent form (or any other agreements or consents that may be required by the Company) that the Company may deem necessary to obtain from the Director for the purpose of administering the Director's participation in the Plan in compliance with the data privacy laws in the Director's country, either now or in the future. The Director understands and agrees that the Director will not be able to participate in the Plan if the Director fails to provide any such consent or agreement requested by the Company.

20. <u>Private Placement</u>. The grant of the RSUs is not intended to be a public offering of securities in the Director's country of residence (and country of employment, if different). The Company has not submitted any registration statement, prospectus or other filings with the local securities authorities (unless otherwise required under local law), and the grant of the RSUs is not subject to the supervision of the local securities authorities.

21. <u>Addendum to Award Certificate</u>. Notwithstanding any provisions of this Award Certificate to the contrary, the Award shall be subject to any special terms and conditions for the Director's country of residence (and country where services are primarily performed, if different), as are set forth in the applicable addendum (the "Addendum") as attached to the Award Certificate. Further, if the Director transfers residence to another country reflected in an Addendum to the Award Certificate, the special terms and conditions for such country will apply to the Director to the extent the Company determines, in its sole discretion, that the application of such terms is necessary or advisable in order to comply with local laws, rules, and regulations, or to facilitate operation and administration of the Plan. Any applicable Addendum shall constitute part of this Award Certificate.

22. <u>No Advice Regarding Grant</u>. The Company is not providing any tax, legal or financial advice, nor is the Company making any recommendations regarding the Director's participation in the Plan, or his acquisition or sale of the underlying Shares. The Director acknowledges that he should consult with his own personal tax, legal and financial advisors regarding his participation in the Plan before taking any action related to the Plan.

23. <u>Entire Agreement</u>. This Award Certificate represents the entire understanding and agreement between the parties with respect to the subject matter of this Award Certificate and supersedes and replaces all previous agreements, arrangements, understandings, rights, obligations and liabilities between the parties in respect of such matters.

24. Insider Trading / Market Abuse Laws. The Director acknowledges that, depending on the Director's or the Director's broker's country of residence or where the Shares are listed, the Director may be subject to insider trading and/or market abuse laws, which may affect the Director's ability to accept, acquire, sell or otherwise dispose of Shares, rights to shares (e.g., RSUs) or rights linked to the value of shares (e.g., phantom awards, futures) during such times as the Director is considered to have "inside information" (regarding the Company as defined by the laws or regulations in the Director's country). Local insider trading laws and regulations may prohibit the cancellation or amendment or amendment of orders the Director placed before the Director possessed inside information. Furthermore, the Director could be prohibited from (i) disclosing the inside information to any third party (other than on a "need to know") and (ii) "tipping" third parties or causing them otherwise to buy or sell securities. The Director should keep in mind third parties includes fellow directors and employees of the Company. Any restrictions under these laws and regulations are separate from and in addition to any restrictions that that may be imposed under any applicable Company's insider trading policy. The Director acknowledges that it is his or her responsibility to be informed of and compliant with any such laws and such Company's policies, and is hereby advised to speak to his or her personal legal advisor on this matter.

25. <u>Waiver</u>. The Director acknowledges that a waiver by the Company of a breach of any provision of this Award Certificate shall not operate or be construed as a waiver of any other provision of this Award Certificate, or of a prior or subsequent breach by the Director or any other Director.

[Signature Page Follows]

# NASDAQ, INC.

By: Name: Bryan Smith Title: EVP, and Chief People Officer

#### Addendum

#### Terms and Conditions

This Addendum includes additional terms and conditions that govern the award of Restricted Stock Units granted to the Director under the Nasdaq, Inc. Equity Incentive Plan (as amended and restated April 24, 2018) (the "Plan") if the Director is resident and/or primarily performs services in one of the countries listed below. If the Director transfers residency and/or employment to another country reflected below following the Award Date, the additional terms and conditions for such country will apply to the Director's RSUs to the extent the Company determines, in its sole discretion, that the application of such terms and conditions is necessary or advisable in order to comply with local laws, rules, and regulations or to facilitate the operation and administration of the RSUs and the Plan (or the Company may establish alternative terms and conditions as may be necessary or advisable to accommodate the Director's transfer). Certain capitalized terms used but not defined in this Addendum have the meanings set forth in the Plan and/or the Restricted Stock Unit Award Certificate (the "Award Certificate").

#### Notifications

This Addendum also includes information regarding exchange controls and certain other issues of which the Director should be aware with respect to participation in the Plan. The information is based on the securities, exchange control and other laws in effect in the respective countries as of May 2020. Such laws are often complex and change frequently. As a result, the Company strongly recommends that the Director not rely on the information in this Addendum as the only source of information relating to the consequences of participation in the Plan because the information may be out of date at the time that the RSUs vest or the Director sells Shares acquired under the Plan.

In addition, the information contained herein is general in nature and may not apply to the Director's particular situation and the Company is not in a position to assure the Director of any particular result. Accordingly, the Director is advised to seek appropriate professional advice as to how the relevant laws in the Director's country may apply to his or her situation.

#### <u>SWEDEN</u>

There are no country-specific provisions.

#### UNITED ARAB EMIRATES

#### Notifications

1. <u>Securities Law Information</u>. This Award Certificate and the Plan are intended for distribution only to directors, employees or former employees of the Company and its Subsidiaries or affiliates for the purposes of implementing an equity compensation plan. The Emirates Securities and Commodities Authority has no responsibility for reviewing or verifying any documents in connection with this Award Certificate and the Plan. Neither the Ministry of Economy nor the Dubai Department of Economic Development have approved this Award

Certificate and/or the Plan nor taken steps to verify the information set out in it, and have no responsibility for it. The securities to which this Award Certificate and the Plan relate may be illiquid and/or subject to restrictions on their resale. Prospective purchasers of the securities offered should conduct their own due diligence on the securities. If the Director does not understand the contents of this document he is advised to consult an authorized financial adviser.

#### NASDAQ, INC.

#### THREE-YEAR PERFORMANCE SHARE UNIT AGREEMENT

#### This PERFORMANCE SHARE UNIT AGREEMENT (this "Agreement")

between Nasdaq, Inc., a Delaware corporation (the "<u>Company</u>"), and [EMPLOYEE NAME] (the "<u>Grantee</u>") memorializes the grant by the Management Compensation Committee of the Board of Directors of the Company (the "Committee") on April 1, 2020 (the "Grant Date") of performance share units (the "PSUs") to the Grantee on the terms and conditions set out below.

#### **RECITALS:**

The Company has adopted the Nasdaq, Inc. Equity Incentive Plan (as amended and restated April 24, 2018) (the "<u>Plan</u>"), which Plan is incorporated herein by reference and made a part of this Agreement. Capitalized terms not otherwise defined herein shall have the meaning ascribed to them in the Plan. The Plan in relevant part provides for the issuance of stock-based awards that are subject to the attainment of performance goals as established by the Committee.

The Committee has determined that it is in the best interests of the Company and its shareholders to grant the PSUs provided for herein to the Grantee pursuant to the Plan and under the terms set forth herein as an increased incentive for the Grantee to contribute to the Company's future success and prosperity.

Capitalized terms not otherwise defined herein shall have the meaning ascribed to them in the Plan.

NOW, THEREFORE, in consideration of the mutual covenants hereinafter set forth, the parties hereto agree as follows:

1. <u>Grant of Performance-Based Award</u>. The Company hereby grants to the Grantee **[TARGET NUMBER OF SHARES]** PSUs, which PSUs shall entitle the Grantee to receive up to **[200% OF TARGET NUMBER OF SHARES]** Shares (or a lesser number of Shares, or no Shares whatsoever), subject to the terms and conditions set forth in this Agreement and the Plan. (A complete copy of the Plan, as in effect on the Grant Date, is available to the Grantee upon request.). Shares corresponding to the PSUs granted herein are in all events to be delivered to the Grantee only after the Grantee has become vested in the PSUs pursuant to Section 4, below.

2. <u>Performance Period</u>. For purposes of this Agreement, the term "<u>Performance Period</u>" shall be the period commencing on **January 1, 2020** and ending on **December 31, 2022.** 

## 3. <u>Performance Goal</u>.

(a) Subject to the following sentence, the Performance Goal is set out in Appendix A hereto, which Appendix A is incorporated by reference herein and made a part hereof. Notwithstanding the foregoing, the provisions of Section 13 or any other provision of this Agreement to the contrary, the Committee reserves the right to unilaterally change or otherwise modify the Performance Goal in any manner whatsoever (including substituting a new Performance Goal). If the Committee exercises such discretionary authority to any extent, the Committee shall provide the Grantee with a new Appendix A in substitution for the Appendix A attached hereto, and such new Appendix A and the Performance Goal set out therein (rather than the Appendix A attached hereto and the Performance Goal set out therein) shall in all events apply for all purposes of this Agreement.

(b) Depending upon the extent, if any, to which the Performance Goal has been achieved, and subject to compliance with the requirements of Section 4, each PSU shall entitle the Grantee to receive, at such time as is determined in accordance with the provisions of Section 5, between 0 and 2.0 Shares for each PSU. The Committee shall, as soon as practicable following the last day of the Performance Period, certify (i) the extent, if any, to which, in accordance with Appendix A, the Performance Goal has been achieved with respect to the Performance Period and (ii) the number of whole and/or partial Shares, if any, which, subject to compliance with the vesting requirements of Section 4, the Grantee shall be entitled to receive with respect to each PSU (with such number of whole and/or partial Shares being hereafter referred to as the "Share Delivery Factor"). Such certification shall be final, conclusive and binding on the Grantee, and on all other persons, to the maximum extent permitted by law.

## 4. Vesting.

(a) The PSUs are subject to forfeiture to the Company until they become non-forfeitable in accordance with this Section 4. Except as provided in the following sentence, the risk of forfeiture will lapse on the PSUs, and such PSUs shall thereupon become vested, only if the Grantee remains employed by the Company (or a subsidiary) through and on **December 31, 2022** (the "Vest Date"). Notwithstanding the foregoing, if the Grantee's employment with the Company (or a subsidiary) terminates by reason of death prior to **December 31, 2022**, the risk of forfeiture shall lapse on all PSUs, and all unvested PSUs shall thereupon become vested on the date of death (or, if later, on the date, following the end of the Performance Period on which the Committee determines whether, and to what extent the PSUs are earned in accordance with Section 3(b) of this Agreement).

(b) Subject to any conflicting provisions in any employment agreement between the Company and the Grantee, which shall control in the event of a conflict with this Agreement, in the event that (i) the Company or a subsidiary terminates the Grantee's employment with the Company or a subsidiary for any reason prior to the Vest Date or (ii) the Grantee terminates employment with the Company or a subsidiary for any reason (other than death) prior to such date, all unvested PSUs shall be cancelled and forfeited, effective as of the Grantee's separation from service. Notwithstanding anything to the contrary in the Plan or this Agreement, and for purposes of clarity, any separation from service shall be effective as of the date the Grantee's active employment ends and shall not be extended by any statutory or common law notice period.

5. Delivery of Shares. As soon as practicable following the Vest Date, and compliance with all applicable tax withholding as described in Section 11 hereof, but in no event later than two and one-half months after the end of the calendar year in which the Vest Date occurs, the Company shall instruct the registrar for the Company to make an entry on its books and records evidencing that the Shares underlying such vested PSUs have been duly issued as of that date; provided, however, that the Grantee may, in the alternative, elect in writing prior thereto to receive a stock certificate representing the full number of Shares acquired, which certificate may bear a restrictive legend prohibiting the transfer of such Shares for such period as may be prescribed by the Company. The Company shall not be liable to the Grantee for damages relating to any delays in issuing the certificates. The underlying Shares may be registered in the name of the Grantee's legal representative or estate in the event of the death of the Grantee. In the event of the acceleration of the lapse of forfeiture restrictions upon the death of the Grantee as contemplated by Section 4(a) of this Agreement, this process shall occur as soon as possible following such vesting date, but in no event later than two and one-half months after the end of the calendar year in which such vesting date occurs. Notwithstanding anything in the Agreement, the Company may make delivery of Shares in settlement of PSUs by either (A) delivering certificates representing such Shares to the Grantee, registered in the name of the Grantee, or (B) by depositing such Shares into a stock brokerage account maintained for the Grantee

6. <u>Electronic Delivery/Acceptance</u>. The Company may, in its sole discretion, decide to deliver any documents related to the PSUs or future Awards granted under the Plan by electronic means or request the Grantee's consent to participate in the Plan by electronic means. By accepting this Award, the Grantee hereby consents and agrees to receive such documents by electronic delivery and agrees to participate in the Plan through an on-line or electronic system established and maintained by the Company or another third party designated by the Company.

7. <u>Transferability</u>.

(a) Except as provided below, or except to the minimal extent required by law, the PSUs are nontransferable and may not be assigned, alienated, pledged, attached, sold or otherwise transferred or encumbered by the Grantee, except by will or the laws of descent and distribution, and upon any such transfer, by will or the laws of descent and distribution (or upon such transfer required by law), the transferee shall hold such PSUs subject to all the terms and conditions that were applicable to the Grantee immediately prior to such transfer. Notwithstanding the foregoing, the Grantee may transfer any vested PSUs to members of his immediate family (defined as his spouse, children or grandchildren) or to one or more trusts for the exclusive benefit of such immediate family members or partnerships in which such immediate family members are the only partners if the transfer is approved by the Committee and the Grantee does not receive any consideration for the transfer. Any such transferred portion of the PSUs shall continue to be subject to the same terms and conditions that were applicable to such portion of the PSUs immediately prior to transfer (except that such transferred PSUs shall not be further transferable by the transferee). No transfer of a portion of the PSUs shall be effective to bind the Company unless the Company shall have been furnished with written notice thereof and a copy of such evidence as the Committee may deem necessary to establish the validity of the transfer and the acceptance by the transferee of the terms and conditions hereof.

(b) Upon any transfer by will or the laws of descent and distribution (or upon any such transfer required by law), such transferee shall take the PSUs and the Shares delivered in connection therewith (the "<u>Transferee Shares</u>") subject to all the terms and conditions that were (or would have been) applicable to the PSUs and the Transferee Shares immediately prior to such transfer.

(c) Following settlement and issuance of Shares, in the event the Company permits Grantee to arrange for sale of Shares through a broker or another designated agent of the Company, Grantee acknowledges and agrees that the Company may block any such sale and/or cancel any order to sell placed by the Grantee, in each case if the Grantee is not then permitted under the Company's insider trading policy to engage in transactions with respect to securities of the Company. If the Committee determines that the ability of the Grantee to sell or transfer shares of Common Stock is restricted, then the Company may notify the Grantee in accordance with Section 18 of this Agreement. The Grantee may only sell such Shares in compliance with such notification from the Company.

8. <u>Rights of Grantee</u>. Prior to the delivery, if any, of Shares to the Grantee pursuant to the provisions of Section 5, the Grantee shall not have any rights of a shareholder of the Company, including, but not limited to, the right to receive dividend payments, on account of the PSUs.

9. <u>Unfunded Nature of PSUs</u>. The Company will not segregate any funds representing the potential liability arising under this Agreement. The Grantee's rights in respect of this Agreement are those of an unsecured general creditor of the Company. The liability for any payment under this Agreement will be a liability of the Company and not a liability of any of its officers, directors or Affiliates.

10. <u>Securities Laws</u>. The Company may condition delivery of Shares for any vested PSUs upon the prior receipt from the Grantee of any undertakings which it may determine are required to assure that the Shares are being issued in compliance with federal and state securities laws.

11. <u>Withholding</u>. Regardless of any action the Company, any of its Subsidiaries and/or the Grantee's employer takes with respect to any or all income tax, social insurance, payroll tax, payment on account or other tax-related items related to the Grantee's participation in the Plan and legally applicable to the Grantee ("Tax-Related Items"), the Grantee acknowledges that the ultimate liability for all Tax-Related Items is and remains the Grantee's responsibility and may exceed the amount actually withheld by the Company or any of its affiliates. The Grantee further acknowledges that the Company and/or its Subsidiaries (i) make no representations or undertakings regarding the treatment of any Tax-Related Items in connection with any aspect of the PSUs, including, but not limited to, the grant, vesting or settlement of the PSUs, the issuance of Shares or cash upon settlement of the PSUs, the subsequent sale of Shares acquired pursuant to such delivery and the receipt of any dividends and/or dividend equivalents; and (ii) do not commit to and are under no obligation to structure the terms of any award to reduce or eliminate the Grantee's liability for Tax-Related Items or achieve any particular tax result. Further, if the Grantee becomes subject to tax in more than one jurisdiction between the Grant Date and the date of any relevant taxable event, the Grantee acknowledges that the Company and/or its Subsidiaries may be required to withhold or account for Tax-Related Items in more than one jurisdiction.

Prior to any relevant taxable or tax withholding event, as applicable, the Grantee will pay or make adequate arrangements satisfactory to the Company and/or its Subsidiaries to satisfy all Tax-Related Items. In this regard, the Grantee authorizes the Company and/or its Subsidiaries, or their respective agents, at their discretion, to satisfy the obligations with regard to all Tax-Related Items by one or a combination of the following:

- (a) withholding from the Grantee's wages or other cash compensation paid to the Grantee by the Company and/or its Subsidiaries; or
- (b) withholding from proceeds of the Shares acquired following settlement either through a voluntary sale or through a mandatory sale arranged by the Company (on the Grantee's behalf pursuant to this authorization); or
- (c) withholding in Shares to be delivered upon settlement.

To avoid negative accounting treatment, the Company and/or its Subsidiaries may withhold or account for Tax-Related Items by considering applicable statutory withholding amounts or other applicable withholding rates. If the obligation for Tax-Related Items is satisfied by withholding in Shares, for tax purposes, the Grantee is deemed to have been issued the full number of Shares attributable to the awarded PSUs, notwithstanding that a number of Shares are held back solely for the purpose of paying the Tax-Related Items due as a result of any aspect of the Grantee's participation in the Plan.

The Grantee shall pay to the Company and/or its Subsidiaries any amount of Tax-Related Items that the Company and/or its Subsidiaries may be required to withhold or account for as a result of the Grantee's participation in the Plan that are not satisfied by the means previously described. The Company may refuse to issue or deliver the Shares or the proceeds of the sale of Shares, if the Grantee fails to comply with the Grantee's obligations in connection with the Tax-Related Items.

By accepting this grant of PSUs, the Grantee expressly consents to the methods of withholding Tax-Related Items by the Company and/or its subsidiaries as set forth hereunder, including the withholding of Shares and the withholding from the Grantee's wages/salary or other amounts payable to the Grantee. All other Tax-Related Items related to the PSUs and any Shares delivered in satisfaction thereof are the Grantee's sole responsibility.

12. <u>Governing Law</u>. This Agreement shall be governed by and construed in accordance with the laws of the State of Delaware, without giving effect to any principle of law that could result in the application of the law of any other jurisdiction.

13. <u>Amendments</u>. This Agreement may be amended or modified at any time by an instrument in writing signed by the parties hereto, except as otherwise provided in Section 3(a) or Sections 15 or 16 of this Agreement regarding permitted unilateral action by the Committee or in Section 13(a) of the Plan related to amendments or alterations that do not adversely affect the rights of the Grantee in this Award.

14. <u>Administration</u>. This Agreement shall at all times be subject to the terms and conditions of the Plan. The Committee shall have sole and complete discretion with respect to all matters reserved to it by the Plan and decisions of the Committee with respect thereto and this Agreement shall be final and binding upon the Grantee and the Company. In the event of any conflict between the terms and conditions of this Agreement and the Plan, the provisions of this Agreement shall control. The Committee has the authority and discretion to determine any questions which arise in connection with the award of the PSUs hereunder.

15. <u>Compliance with Code Section 409A</u>. It is the intention of the Company and Grantee that this Agreement not result in an unfavorable tax consequences to Grantee under Code Section 409A. Accordingly, Grantee consents to any amendment of this Agreement as the Company may reasonably make in furtherance of such intention, and the Company shall promptly provide, or make available to, Grantee a copy of such amendment. Any such amendments shall be made in a manner that preserves to the maximum extent possible the intended benefits to Grantee. This paragraph does not create an obligation on the part of Company to modify this Agreement and does not guarantee that the amounts or benefits owed under the Agreement will not be subject to interest and penalties under Code Section 409A.

16. <u>Imposition of Other Requirements</u>. The Company reserves the right to impose other requirements on the Grantee's participation in the Plan, on the PSUs and on any Shares acquired under the Plan, to the extent the Company determines it is necessary or advisable in order to comply with local law or facilitate the administration of the Plan, and to require the Grantee to sign any additional agreements or undertakings that may be necessary to accomplish the foregoing. The Grantee agrees, upon demand of the Company or the Committee, to do all acts and execute, deliver and perform all additional documents, instruments and agreements which may be reasonably required by the Company or the Committee, as the case may be, to implement the provisions and purposes of the Plan and this Agreement.

17. <u>No Right to Continued Employment</u>. Neither the plan nor this agreement shall confer on the Grantee any right to be retained, in any position, as an employee, consultant or director of the Company, and nothing in this agreement or the Plan shall be construed to limit the discretion of the Company (or the subsidiary that employees the Grantee) to terminate the Grantee's employment at any time, with or without cause.

18. <u>Notices</u>. Any notice, request, instruction or other document given under this Agreement shall be in writing and may be delivered by such method as may be permitted by

the Company, and shall be addressed and delivered, in the case of the Company, to the Secretary of the Company at the principal office of the Company and, in the case of the Grantee, to the Grantee's address as shown in the records of the Company or to such other address as may be designated in writing (or by such other method approved by the Company) by either party.

19. <u>Award Subject to Plan.</u> This Award is subject to the Plan as approved by the shareholders of the Company. In the event of conflict between any term or provision contained herein and a term or provision of the Plan, the applicable terms and provisions of this Agreement will govern and prevail.

20. <u>Severability</u>. The invalidity or unenforceability of any provision of this Agreement shall not affect the validity or enforceability of any other provision of this Agreement and each other provision of this Agreement shall be severable and enforceable to the extent permitted by law.

21. <u>Discretionary Nature of Plan; No Vested Rights</u>. The Plan is discretionary in nature and limited in duration, and may be amended, cancelled, or terminated by the Company, in its sole discretion, at any time. The grant of the Award represented by this Agreement is exceptional, voluntary and occasional and does not create any contractual or other right to receive an award or benefit in lieu of an award in the future, even if awards have been granted repeatedly in the past. Future Awards, if any, will be at the sole discretion of the Company, including, but not limited to, the form and timing of an Award, the number of Shares subject to the Award, and the vesting provisions. Any amendment, modification or termination of the Plan shall not constitute a change or impairment of the terms and conditions of the Grantee's employment with the Company.

22. <u>Termination Indemnities</u>. The Grantee's Award and the Shares subject to the Award, and the income and value of the same, are extraordinary items of compensation outside the scope of the Grantee's employment or services contract, if any. As such, the PSUs are not part of normal or expected compensation for purposes of calculating any severance, resignation, termination, redundancy, dismissal, end of service payments, bonuses, long-service awards, pension, or retirement benefits or welfare benefits or similar payments.

23. <u>English Language</u>. The Grantee acknowledges and agrees that it is the Grantee's express intent that the Plan, this Agreement, any addendum and all other documents, notices and legal proceedings entered into, given or instituted pursuant to the Award, be drawn up in English. Unless specifically indicated, if the Grantee has received the Plan, this Agreement, any addendum or any other documents related to the Award translated into a language other than English, and if the meaning of the translated version is different than the English version, the English version shall control.

24. <u>Nature of Grant</u>. In accepting the Award, the Grantee acknowledges, understands and agrees that:

- the Plan is established voluntarily by the Company, it is discretionary in nature, and may be modified, amended, suspended or terminated by the Company at any time, to the extent permitted by the Plan;
- (ii) all decisions with respect to future Awards or other grants, if any, will be at the sole discretion of the Company;
- (iii) the grant of the PSUs and the Grantee's participation in the Plan shall not create a right to employment or be interpreted as forming an employment or service contract with the Company, the Grantee's employer or any Subsidiary, and shall not interfere with the ability of the Company, the Grantee's employer or any Subsidiary, as applicable, to terminate the Grantee's employment or service relationship (if any);
- (iv) the Grantee is voluntarily participating in the Plan;
- (v) the PSUs and any Shares issued under the Plan and the income and value of the same are not intended to replace any pension rights or compensation;
- (vi) the future value of the Shares underlying the PSUs is unknown and indeterminable;
- (vii) unless otherwise agreed with the Company, the Award and the Shares subject to the Award, and the income and value of same, are not granted as consideration for, or in connection with, the service Grantee may provide as a director of a Subsidiary of the Company;
- (viii) no claim or entitlement to compensation or damages shall arise from forfeiture of the PSUs resulting from separation from service (for any reason whatsoever, whether or not later found to be invalid or in breach of employment laws in the jurisdiction where the Grantee is employed or the terms of the Grantee's employment agreement, if any), and in consideration of the grant of the PSUs to which the Grantee is otherwise not entitled, the Grantee irrevocably agrees never to institute any claim against the Company, any of its Subsidiaries or the Grantee's employer, waives his ability, if any, to bring any such claim, and releases the Company, its Subsidiaries and the Grantee's employer from any such claim; if, notwithstanding the foregoing, any such claim is allowed by a court of competent jurisdiction, then, by participating in the Plan, the Grantee shall be deemed irrevocably to have agreed not to pursue such claim and agrees to execute any and all documents necessary to request dismissal or withdrawal of such claim; and
- (ix) the Grantee acknowledges and agrees that neither the Company, the Grantee's employer nor any Subsidiary shall be liable for any foreign exchange rate fluctuation between the Grantee's local currency and the United States Dollar that may affect the value of the PSUs or of any amounts due to the Grantee pursuant to the vesting and settlement of the PSU or the subsequent sale of any Shares issued upon settlement.

25. <u>Data Protection</u>. Except if the Grantee resides in the European Union, the European Economic Area or other jurisdiction designated by the Company, in which case the Grantee is subject to the special terms and conditions set forth in the Addendum, the Grantee explicitly and unambiguously consents to the collection, use and transfer, in electronic or other form, of the Grantee's personal data as described in the Agreement and any other PSU grant materials by and among, as applicable, the Grantee, the Company, the Grantee's employer, and the Company's Subsidiaries for the exclusive purpose of implementing, administering and managing the Grantee's participation in the Plan.

The Company and its Subsidiaries, including the Grantee's employer hold certain personal information about the Grantee, including, but not limited to, his or her name, home address, email address and telephone number, date of birth, social security number, passport number or other employee identification number, salary, nationality, job title, any Shares or directorships held in the Company, details of all Awards or any other entitlement to Shares awarded, canceled, purchased, vested, unvested or outstanding in Grantee's favor ("Data"), for the exclusive purpose of managing and administering the Plan.

The Company and its Subsidiaries, including the Grantee's employer, will transfer Data amongst themselves as necessary for the purpose of implementation, administration and management of the Grantee's participation in the Plan, and the Company and its Subsidiaries, including the Grantee's employer, may each further transfer Data to a designated Plan broker, administrative agent or such other stock plan service provider as may be selected by the Company presently or in the future (a "Plan Service Provider"), which may be assisting the Company in the implementation, administration and management of the Plan. These recipients may be located in the Grantee's country or elsewhere throughout the world, such as the United States and any recipient's country (e.g., the United States) may have different data privacy laws and protections than the Grantee's country. The Grantee understands that if he or she resides outside the United States, the Grantee may request a list with the names and addresses of any potential recipients of the Data by contacting the Grantee's local human resources representative. The Grantee hereby authorizes (where required under applicable law) the Company, any Plan Service Provider and any other possible recipients which may assist the Company (presently or in the future) to receive, possess, use, retain and transfer the Data, in electronic or other form, for the sole purpose of implementing, administering and managing the Grantee's participation in the Plan. Furthermore, the Grantee acknowledges and understands that the transfer of the Data to the Company or its Subsidiaries, including the Grantee's employer, to any Plan Service Provider, or to any third parties is necessary for the Grantee's participation in the Plan. The Grantee understands that Data will be held only as long as is necessary to implement, administer and manage the Grantee's participation in the Plan. The Grantee understands that if he or she resides outside the United States, the Grantee may, at any time, view the Data, request additional information about the storage and processing of the Data, require any necessary amendments to the Data or refuse or withdraw the consents herein by contacting the Grantee's local human resources representative in writing. The Grantee understands that he or she is providing the consents herein on a purely voluntary basis. If the Grantee does not consent, or if the Grantee later seeks to revoke his or her consent, the Grantee's employment status or service and career with the Company and its Subsidiaries will not be affected. The only consequence of refusing or withdrawing the Grantee's consent is that the Company may not be able to grant the Grantee PSUs or other awards or administer or maintain such awards. Therefore, the Grantee acknowledges that withdrawal of consent may affect the Grantee's ability to vest in or realize benefits from the PSUs, and the Grantee's ability to participate in the Plan, in which case neither the Company nor any of its Subsidiaries, including the Grantee's employer, will have any liability or obligation to the Grantee related to this Award. For more information on the consequences of refusal to consent or withdrawal of consent, the Grantee understands that he or she may contact his or her local human resources representative.

Finally, upon request of the Company or the Grantee's employer, the Grantee agrees to provide an executed data privacy consent form (or any other agreements or consents that may be required by the Company and/or the Grantee's employer) that the Company and/or the Grantee's employer may deem necessary to obtain from the Grantee for the purpose of administering the Grantee's participation in the Plan in compliance with the data privacy laws in the Grantee's country, either now or in the future. The Grantee understands and agrees that the Grantee will not be able to participate in the Plan if the Grantee fails to provide any such consent or agreement requested by the Company and/or the Grantee's employer.

26. <u>Private Placement</u>. The grant of the PSUs is not intended to be a public offering of securities in the Grantee's country of residence (and country of employment, if different). The Company has not submitted any registration statement, prospectus or other filings with the local securities authorities (unless otherwise required under local law), and the grant of the PSUs is not subject to the supervision of the local securities authorities.

27. <u>Addendum to Agreement</u>. Notwithstanding any provisions of this Agreement to the contrary, the Award shall be subject to any special terms and conditions for the Grantee's country of residence (and country of employment, if different), as are set forth in the applicable addendum (the "Addendum") as attached to the Agreement. Further, if the Grantee transfers residence and/or employment to another country reflected in an Addendum to the Agreement, the special terms and conditions for such country will apply to the Grantee to the extent the Company determines, in its sole discretion, that the application of such terms is necessary or advisable in order to comply with local laws, rules and regulations or to facilitate operation and administration of the Plan. Any applicable Addendum shall constitute part of this Agreement.

28. <u>No Advice Regarding Grant</u>. The Company is not providing any tax, legal or financial advice, nor is the Company making any recommendations regarding the Grantee's participation in the Plan, or his acquisition or sale of the underlying Shares. The Grantee acknowledges that he should consult with his own personal tax, legal and financial advisors regarding his participation in the Plan before taking any action related to the Plan.

29. <u>Entire Agreement</u>. This Agreement represents the entire understanding and agreement between the parties with respect to the subject matter of this Agreement and supersedes and replaces all previous agreements, arrangements, understandings, rights, obligations and liabilities between the parties in respect of such matters.

30. <u>Execution</u>. By electronically or otherwise accepting this Agreement, the Grantee acknowledges his or her understanding and acceptance of the terms and conditions of the Award. The Company has no obligation to issue the Grantee Shares under this Agreement if the Grantee does not accept the Award. Further, any acceptance of Shares issued pursuant to this Agreement shall constitute the Grantee's acceptance of the Award and the Grantee's agreement with all terms and conditions of the Award, as set forth in the Plan and this Agreement.

31. Insider Trading / Market Abuse Laws. The Grantee acknowledges that, depending on the Grantee's or the Grantee's broker's country of residence or where the Shares are listed, the Grantee may be subject to insider trading and/or market abuse laws, which may affect the Grantee's ability to accept, acquire, sell or otherwise dispose of Shares, rights to shares (e.g., PSUs) or rights linked to the value of shares (e.g., phantom awards, futures) during such times as the Grantee is considered to have "inside information" regarding the Company as defined by the laws or regulations in the Grantee's country. Local insider trading laws and regulations may prohibit the cancellation or amendment or amendment of orders the Grantee placed before the Grantee possessed inside information. Furthermore, the Grantee could be prohibited from (i) disclosing the inside information to any third party (other than on a "need to know") and (ii) "tipping" third parties or causing them otherwise to buy or sell securities. The Grantee should keep in mind third parties includes fellow employees. The requirements of these laws may or may not be consistent with the terms of any applicable Company's insider trading policy. The Grantee acknowledges that it is his or her responsibility to be informed of and compliant with any such laws and such Company policies, and is hereby advised to speak to his or her personal legal advisor on this matter.

32. <u>Waiver</u>. The Grantee acknowledges that a waiver by the Company of a breach of any provision of this Agreement shall not operate or be construed as a waiver of any other provision of this Agreement, or of a prior or subsequent breach by the Grantee or any other Grantee.

IN WITNESS WHEREOF, the parties hereto have executed this Agreement on the \_\_\_\_\_ day of \_\_\_\_\_, 2020. By execution of this Agreement the Grantee acknowledges receipt of a copy of the Plan, and agrees to the terms and conditions of the Plan and this Agreement.

NASDAQ, INC.

**By: Bryan Smith, Human Resources Title: EVP and Chief People Officer** 

[EMPLOYEE NAME]

## Appendix A

# Performance Goals for PSU Grant 2020-2022 Performance Period

This Appendix A to the Agreement sets forth the Performance Goals to be achieved and, depending upon the extent (if any) to which the Performance Goals are achieved, the number of whole and/or partial Shares, if any, which the Grantee shall have the right to receive with respect to each PSU. Capitalized terms not otherwise defined herein shall have the meaning ascribed to them in the Agreement and the Plan.

#### Certain Definitions

"Closing Price" means the 30-day calendar average closing price of a share of a company's stock ending on the last trading day of the Performance Period.

"Opening Price" means the 30-day calendar average closing price of a share of a company's stock ending on the trading day preceding the first day of the Performance Period. The Opening Price shall be adjusted for stock splits and reverse stock splits that occur during the Performance Period.

"Payout Governor" means that regardless of percentile ranking for either Performance Goal, if the Company's TSR is negative, the Grantee shall be entitled to receive no more than 100% of the PSUs.

"Peer Group" means a group of peer companies consisting of the following global exchanges: (i) ASX Limited, (ii) B3 S.A., (iii) Bolsa Mexicana de Valores, S.A.B. de C.V., (iv) Bolsas y Mercados Españoles, Sociedad Holding de Mercados y Sistemas Financieros, S.A., (v) Cboe Global Markets, Inc., (vi) CME Group, Inc., (vii) Deutsche Börse AG, (viii) Euronext N.V., (ix) Hong Kong Exchanges and Clearing Limited, (x) Intercontinental Exchange, Inc. (xi) Japan Exchange Group, Inc., (xii) London Stock Exchange Group plc, (xiii) NEX Group plc, (xiv) Singapore Exchange Limited and (xv) TMX Group Limited.

"Price Cap" means that regardless of the actual stock price growth over the Performance Period, the final stock price will be limited to 250% of the grant date price for purposes of calculating the final award of PSUs to the Grantee.

"S&P 500" means the companies constituting the Standard & Poor's 500 Index as of the beginning of the Performance Period. Any component company of the Standard & Poor's 500 Index that is acquired, taken private, delisted, liquidated or no longer publicly traded due to filing for bankruptcy protection at any time during the Performance Period will be eliminated from the S&P 500 for the entire Performance Period. There will be no adjustments to the S&P 500 to account for any other changes to the Standard & Poor's 500 Index during the Performance Period. "TSR" means the total shareholder return during the Performance Period, which will be calculated as the (i) Closing Price minus Opening Price plus cumulative dividends, *divided by* (ii) Opening Price. No adjustments to TSR shall be made for stock issuances or stock buybacks during the Performance Period. Each company's TSR shall be calculated in the local currency to eliminate foreign exchange fluctuations.

#### Goal 1: TSR Performance Relative to the S&P 500

The Performance Goal for 50% of the PSUs shall be the Company's three-year TSR percentile rank versus the S&P 500.

For this portion of the award, each PSU shall, subject to the vesting provisions set forth in the Agreement and the Payout Governor, entitle the Grantee to receive Shares based on the levels of achievement in the following table.

Percentile Rank of the Company's Three-	<b>Resulting Shares Earned (% of Half of</b>
Year TSR Versus the S&P 500	Target)
$\geq 85^{\text{th}}$ Percentile	200%
67.5 <sup>th</sup> Percentile	150%
50 <sup>th</sup> Percentile	100%
25 <sup>th</sup> Percentile	50%
15 <sup>th</sup> Percentile	30%
0 Percentile	0%

#### Table 1: Levels of Achievement

For levels of achievement between points, the resulting Shares earned will be calculated based on straight-line interpolation.

The resulting shares earned will be subject to the 250% Price Cap. If the Nasdaq stock price grows greater than 250% over the Performance Period, the resulting number of shares will be fewer than 200% of target shares. For example: (formulaic resulting shares earned X 250% Price Cap) / (stock price at time of delivery of shares) = resulting actual shares earned.

## Goal 2: TSR Performance Relative to a Peer Group

The Performance Goal for 50% of the PSUs shall be the Company's three-year TSR percentile rank versus the Peer Group. For this portion of the award, each PSU shall, subject to the vesting provisions set forth in the Agreement and the Payout Governor, entitle the Grantee to receive Shares based on the levels of achievement in the following table.

#### **Table 2: Levels of Achievement**

Percentile Rank of the Company's Three- Year TSR Versus the Peer Group	Resulting Shares Earned (% of Half of Target)
$\geq 85^{\text{th}}$ Percentile	200%
67.5 <sup>th</sup> Percentile	150%
50 <sup>th</sup> Percentile	100%
25 <sup>th</sup> Percentile	50%
15 <sup>th</sup> Percentile	30%
0 Percentile	0%

For levels of achievement between points, the resulting Shares earned will be calculated based on straight-line interpolation.

The resulting shares earned will be subject to the 250% Price Cap. If the Nasdaq stock price grows greater than 250% over the Performance Period, the resulting number of shares will be fewer than 200% of target shares. For example: (formulaic resulting shares earned X 250% Price Cap) / (stock price at time of delivery of shares) = resulting actual shares earned.

#### Other Terms and Conditions

To the extent consistent with the Code and the Plan, the Committee reserves the right to modify any calculation described in this Appendix A to adjust for unanticipated circumstances or situations, as it deems necessary. All actions taken by the Committee pursuant to this Appendix A shall be final, conclusive and binding upon the Grantee, and all other persons, to the maximum extent permitted by law.

#### CERTIFICATION

I, Adena T. Friedman, certify that:

1. I have reviewed this Quarterly Report on Form 10-Q of Nasdaq, Inc.;

2. Based on my knowledge, this report does not contain any untrue statement of a material fact or omit to state a material fact necessary to make the statements made, in light of the circumstances under which such statements were made, not misleading with respect to the period covered by this report;

3. Based on my knowledge, the financial statements, and other financial information included in this report, fairly present in all material respects the financial condition, results of operations and cash flows of the registrant as of, and for, the periods presented in this report;

4. The registrant's other certifying officer and I are responsible for establishing and maintaining disclosure controls and procedures (as defined in Exchange Act Rules 13a-15(e) and 15d-15(e)) and internal control over financial reporting (as defined in Exchange Act Rules 13a-15(f) and 15d-15(f)) for the registrant and have:

(a) Designed such disclosure controls and procedures, or caused such disclosure controls and procedures to be designed under our supervision, to ensure that material information relating to the registrant, including its consolidated subsidiaries, is made known to us by others within those entities, particularly during the period in which this report is being prepared;

(b) Designed such internal control over financial reporting, or caused such internal control over financial reporting to be designed under our supervision, to provide reasonable assurance regarding the reliability of financial reporting and the preparation of financial statements for external purposes in accordance with generally accepted accounting principles;

(c) Evaluated the effectiveness of the registrant's disclosure controls and procedures and presented in this report our conclusions about the effectiveness of the disclosure controls and procedures, as of the end of the period covered by this report based on such evaluation; and

(d) Disclosed in this report any change in the registrant's internal control over financial reporting that occurred during the registrant's most recent fiscal quarter (the registrant's fourth fiscal quarter in the case of an annual report) that has materially affected, or is reasonably likely to materially affect, the registrant's internal control over financial reporting; and

5. The registrant's other certifying officer and I have disclosed, based on our most recent evaluation of internal control over financial reporting, to the registrant's auditors and the audit committee of the registrant's board of directors (or persons performing the equivalent functions):

(a) All significant deficiencies and material weaknesses in the design or operation of internal control over financial reporting which are reasonably likely to adversely affect the registrant's ability to record, process, summarize and report financial information; and

(b) Any fraud, whether or not material, that involves management or other employees who have a significant role in the registrant's internal control over financial reporting.

 /s/
 Adena T. Friedman

 Name:
 Adena T. Friedman

 Title:
 President and Chief Executive Officer

Date: August 5, 2020

#### CERTIFICATION

I, Michael Ptasznik, certify that:

1. I have reviewed this Quarterly Report on Form 10-Q of Nasdaq, Inc.;

2. Based on my knowledge, this report does not contain any untrue statement of a material fact or omit to state a material fact necessary to make the statements made, in light of the circumstances under which such statements were made, not misleading with respect to the period covered by this report;

3. Based on my knowledge, the financial statements, and other financial information included in this report, fairly present in all material respects the financial condition, results of operations and cash flows of the registrant as of, and for, the periods presented in this report;

4. The registrant's other certifying officer and I are responsible for establishing and maintaining disclosure controls and procedures (as defined in Exchange Act Rules 13a-15(e) and 15d-15(e)) and internal control over financial reporting (as defined in Exchange Act Rules 13a-15(f) and 15d-15(f)) for the registrant and have:

(a) Designed such disclosure controls and procedures, or caused such disclosure controls and procedures to be designed under our supervision, to ensure that material information relating to the registrant, including its consolidated subsidiaries, is made known to us by others within those entities, particularly during the period in which this report is being prepared;

(b) Designed such internal control over financial reporting, or caused such internal control over financial reporting to be designed under our supervision, to provide reasonable assurance regarding the reliability of financial reporting and the preparation of financial statements for external purposes in accordance with generally accepted accounting principles;

(c) Evaluated the effectiveness of the registrant's disclosure controls and procedures and presented in this report our conclusions about the effectiveness of the disclosure controls and procedures, as of the end of the period covered by this report based on such evaluation; and

(d) Disclosed in this report any change in the registrant's internal control over financial reporting that occurred during the registrant's most recent fiscal quarter (the registrant's fourth fiscal quarter in the case of an annual report) that has materially affected, or is reasonably likely to materially affect, the registrant's internal control over financial reporting; and

5. The registrant's other certifying officer and I have disclosed, based on our most recent evaluation of internal control over financial reporting, to the registrant's auditors and the audit committee of the registrant's board of directors (or persons performing the equivalent functions):

(a) All significant deficiencies and material weaknesses in the design or operation of internal control over financial reporting which are reasonably likely to adversely affect the registrant's ability to record, process, summarize and report financial information; and

(b) Any fraud, whether or not material, that involves management or other employees who have a significant role in the registrant's internal control over financial reporting.

/s/ Michael Ptasznik

Name: Michael Ptasznik

Title: Executive Vice President, Corporate Strategy and Chief Financial Officer

Date: August 5, 2020

#### Certification of CEO and CFO Pursuant to 18 U.S.C. Section 1350 as Adopted Pursuant to Section 906 of the Sarbanes-Oxley Act of 2002

In connection with the Quarterly Report on Form 10-Q of Nasdaq, Inc. (the "Company") for the period ended June 30, 2020 as filed with the Securities and Exchange Commission on the date hereof (the "Report"), Adena T. Friedman, as President and Chief Executive Officer of the Company, and Michael Ptasznik, as Executive Vice President, Corporate Strategy and Chief Financial Officer of the Company, each hereby certifies, pursuant to 18 U.S.C. § 1350, as adopted pursuant to § 906 of the Sarbanes-Oxley Act of 2002, that, to the best of her or his knowledge:

(1) The Report fully complies with the requirements of Section 13(a) or 15(d) of the Securities Exchange Act of 1934; and

(2) The information contained in the Report fairly presents, in all material respects, the financial condition and results of the operations of the Company.

	/s/ Adena T. Friedman
Name:	Adena T. Friedman
Title:	President and Chief Executive Officer
Date:	August 5, 2020
	/s/ Michael Ptasznik
Name:	Michael Ptasznik
Title:	Executive Vice President, Corporate Strategy and Chief Financial Officer
Date:	August 5, 2020

This certification accompanies the Report pursuant to § 906 of the Sarbanes-Oxley Act of 2002 and shall not, except to the extent required by the Sarbanes-Oxley Act of 2002, be deemed filed by the Company for purposes of § 18 of the Securities Exchange Act of 1934, as amended.