

### Nasdaq to Acquire Verafin Creating the World's Leading Financial Crime Fighting Network Accelerating our Evolution as a SaaS Technology Provider

November 19, 2020

Nasdaq

### Agenda



#### **Executive Summary**



Verafin is a leader in combating Money Laundering & Fraud



The combination of Nasdaq with Verafin creates a **leader in Anti FinCrime** 



Meets all of Nasdaq's M&A criteria, catalyzes higher growth and raises our valuation potential

# Nasdaq VERAFîN



### Nasdaq to Acquire Verafin

#### Creating the World's Leading Financial Crime Fighting Network Accelerating our Evolution as a SaaS Technology Provider

~	Advances our strategic pivot to a SaaS-enabled technology and analytics provider	<ul> <li>Increases expected revenue contribution from the highest-growth Market Technology and Investment Intelligence segments to approximately 47% of pro forma third quarter of 2020 total net revenues<sup>1</sup></li> <li>Expands the percentage of Nasdaq's ARR<sup>2</sup> coming from SaaS products and services</li> <li>Market Technology medium-term organic revenue growth outlook<sup>3</sup> improves 500 basis points, from 8%- 11% to 13%-16%, with higher contribution from ARR and SaaS</li> </ul>
~	Leading position in attractive markets	<ul> <li>Combination with Verafin makes Nasdaq a global leader in Anti FinCrime, with strong positioning in trade surveillance, anti-money laundering and fraud prevention</li> <li>Anti FinCrime is a \$12.5B segment expected to grow at 17% through 2024<sup>4</sup></li> </ul>
~	Meets all of Nasdaq's acquisition criteria	<ul> <li>Strong strategic and cultural fit</li> <li>Increases Solutions Segments medium-term organic growth<sup>3</sup> outlook to 6-9% (from 5-7%), which, in combination with increasing SaaS contribution, raises Nasdaq's valuation potential</li> <li>Expected to deliver non-GAAP EPS<sup>3</sup> accretion beginning in 2022, achieve an attractive IRR, and generate required return on invested capital (ROIC)<sup>3</sup> objectives</li> </ul>

<sup>1</sup> Represents revenues less transaction-based expenses and excludes the impact of the purchase accounting write-down on deferred revenue.

<sup>2</sup> See supplemental information section at the end of this presentation for a discussion of ARR.

<sup>3</sup> Refer to the non-GAAP information section of this release for a discussion of this and other non-GAAP measures.
<sup>4</sup> Source: Oliver Wyman



### **Transaction Overview**

Purchase Price	<ul> <li>Purchase price of \$2.75B, subject to customary adjustments</li> <li>Valuation represents ~19.5x 2021E revenue<sup>2</sup>, in-line with other leading SaaS companies</li> </ul>
Financial Detail	<ul> <li>Verafin: In excess of \$140M<sup>2</sup> of estimated 2021 revenue, representing approximately 30% year-over-year growth</li> <li>SaaS business model with 97% recurring revenue</li> <li>Verafin's 2017-2020E projected organic revenue CAGR ~30%, projected non-GAAP<sup>1</sup> EBITDA margin of 26% in 2020E</li> <li>Increases Market Technology's medium-term organic revenue growth outlook to 13%-16% (from 8%-11%)</li> </ul>
Financing & Balance Sheet	<ul> <li>Financed through a combination of bonds, term loan, commercial paper and cash         <ul> <li>Expect leverage of approximately 3.9x at close</li> <li>Expect to de-lever over time, consistent with our current investment grade ratings</li> </ul> </li> <li>Nasdaq intends to continue to execute its existing dividend policy and share repurchase program</li> </ul>
Conditions / Timing	<ul> <li>Transaction is subject to regulatory approvals, and other customary closing conditions</li> <li>Expect closing in Q1 2021</li> </ul>

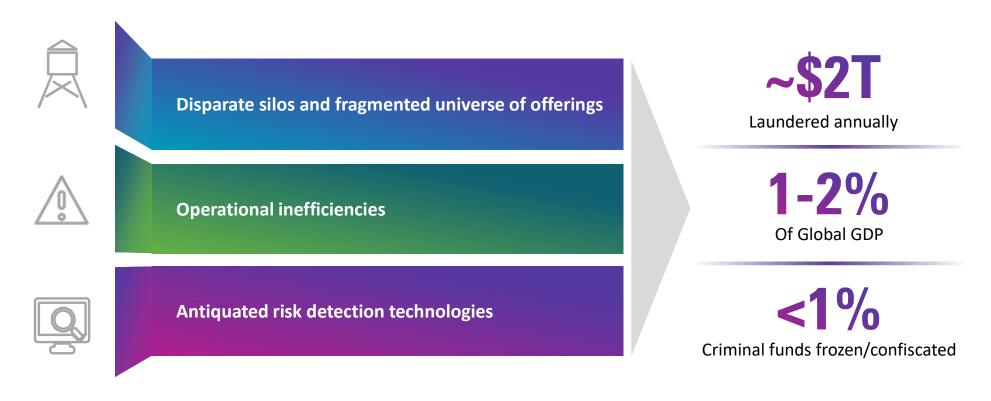


<sup>1</sup> Refer to the non-GAAP information section of this release for a discussion of this and other non-GAAP measures.
 <sup>2</sup> Excludes the impact of the purchase accounting write-down on deferred revenue.

# Verafin Is a Leader in Combating Money Laundering & Fraud



## Financial Crime is a Large and Challenging Problem Today






### Anti FinCrime Space is Large and Growing

# Anti FinCrime

#### Expected to grow at 17% CAGR through 2024'



- 1. Fraud prevalence and sophistication of players continues to rise
- 2. Regulation regulators continuously demanding improvements
- 3. Convergence firms are combining anti-financial crime teams to better share and analyze information
- Technology transformation firms are increasingly turning to outsourced solutions, which leverage disruptive technologies to deliver better insights and automate processes to maximize the impact of their finite compliance resources



Note: TAM refers to estimated total addressable market. SAM refers to estimated serviceable addressable market. Sources: MIO & Anti FinCrime – Oliver Wyman <sup>1</sup> Source: Oliver Wyman

### Verafin is a Leader with Attractive Financial Profile

Leading Fraud & AML Ecosystem



**17 Years** Of continued software, product and services innovation



**48** 

Industry Endorsements by National and State Associations

**Attractive Business Metrics** 



**>2,000** Customers



**98%** Retention Rate by # of Clients

**Exceptional Financial Metrics** 



**30%+** Organic revenue CAGR (2017A-2021E)



**97%** Recurring Revenue



### Verafin's Comprehensive Platform Delivers Critical Capabilities

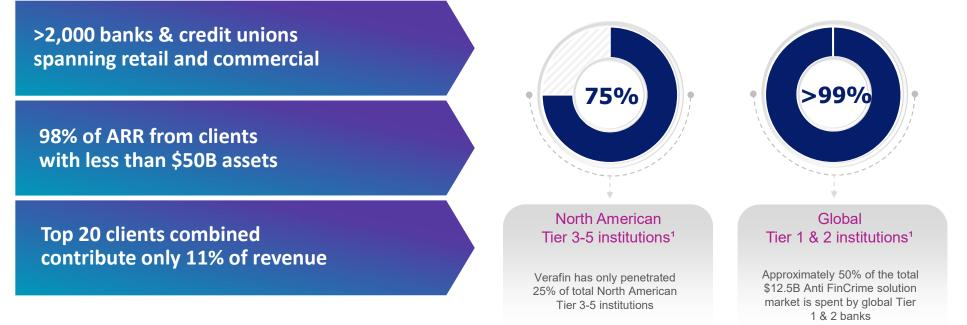


#### Verafin's Key Differentiators and Value Proposition

- Native cloud-based SaaS delivery allows instant access to massive data sets
- ✓ Increases risk alert accuracy and efficiency
- ✓ Interactive visualization and investigation tools
- Integrated case management & collaborative inter-firm investigations
- ✓ Information sharing among 314(b) institutions

### Verafin's Customers & Untapped End Markets

#### **Current Clients**





<sup>1</sup> Tier 1 refers to institutions with greater than \$200 billion in assets; Tier 2 refers to institutions with \$50 billion to \$200 billion in assets; Tier 3 through 5 are institutions with less than \$50 billion in assets. Source: MIO & Anti FinCrime – Oliver Wyman

**Sizable Untapped Opportunities** 

# Nasdaq, With Verafin, Is Now Strongly Positioned To Lead



### Nasdaq's Established Anti-Financial Crime Franchise



#### **Balanced Revenue Base by Region**

Roughly equal revenue split across U.S., Canada, APAC and EMEA

#### Expanded Product Portfolio in Anti-Financial Crime

From Trade & Market Surveillance, expansion into Data Discovery platform, move into investigations management and AML Automated Investigator

#### AML Automated Investigator

Partnership to target AML investigations in Tier 1 & 2 Retail banks



## Nasdaq and Verafin Together: The World's Leading Financial Crime Fighting Network

Nasdaq is the partner of choice for global institutions

- Global leadership in trade surveillance across Europe and APAC
- 300+ clients including 170+ Buy-Side & Sell-Side firms
- Long-standing relationships with leading Tier 1 and Tier 2 banks

Verafin delivers best in-class Anti FinCrime solutions

#### • Leading provider of AML and fraud solutions

- 2,000+ financial institutions in North America
- Cloud-deployed SaaS model
- Proven industry disruptor

Combined platform sets the stage for unparalleled growth

- Global AML provider that serves full spectrum of clients across AML, fraud and surveillance
- Combined capabilities of cloud enabled SaaS
- Agile product development, on NFF platform



### Nasdaq's Growth and Position as an Anti FinCrime Leader

#### Combined Platform Sets the Stage for Unparalleled Growth Outlook



Nasdaq and Verafin's Banks & Brokers pro forma LTM'20 revenues

#### Opportunities Unlocked by Combination

Accelerate the development of fullservice core Anti FinCrime suite to expand client relationships

Leverage Nasdaq's relationships to expand Verafin reach into Tier 1 and 2 banks

Expand Verafin into European banking and sell-side institutions

#### Market Technology's Enhanced Performance/Profile

**13–16%** Market Technology organic revenue<sup>1</sup> growth outlook (medium-term CAGR)

#### **50%**

SaaS contribution to Market Technology pro forma 3Q20 revenues (up from 35% 3Q20)

#### "Rule of 40"<sup>2</sup> by 2023

Achievement for Market Technology segment expected in 2023 versus prior outlook of 2025



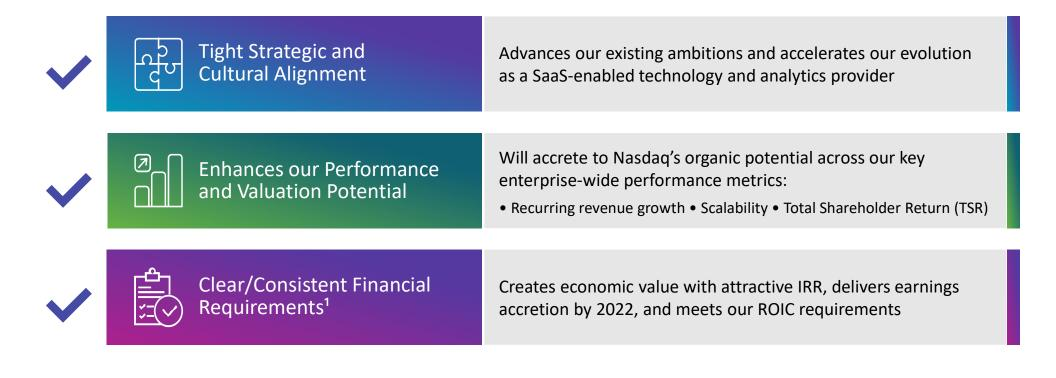
<sup>1</sup> Refer to the non-GAAP information section of this release for a discussion of this and other non-GAAP measures.
<sup>2</sup> "Rule of 40" (growth + EBITDA margin = ~40%)

9

Meets All Of Nasdaq's M&A Criteria, Catalyzes Higher Growth And Raises Our Valuation Potential



## Verafin Meets All of Nasdaq's Acquisition Criteria





<sup>1</sup> Notes: a) ROIC above WACC for tactical investments in the medium term (3-5 years) and for strategic M&A in the long-term (<10 years); b) EPS accretion in the short to medium-term.; c) Nasdaq enterprise ROIC >10% over medium to long term, with variation possible in the short term

## Improving Valuation Drivers

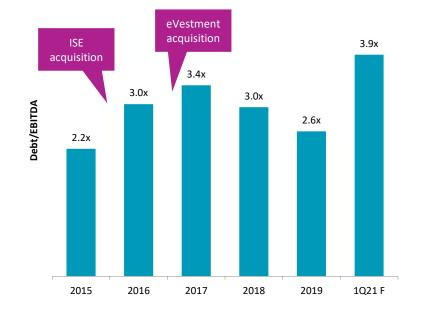
Metric	Prior <sup>1</sup>	Including Verafin	Change	Improved
Organic revenue growth outlook <sup>1</sup> (medium-term)	<b>5-7%</b> Solutions Segments	<b>6-9%</b> Solutions Segments	+100-200 basis points	$\checkmark$
Market Technology and Investment Intelligence as a % of total net revenues	<b>45%</b> 3Q20	<b>47%</b> pro forma 3Q20	+200 basis points	~
SaaS as a % of ARR <sup>1</sup>	<b>29%</b> 3Q20 annualized	<b>33%</b> pro forma 3Q20 annualized	+400 basis points	$\checkmark$
ARR as a % of total revenues <sup>1</sup>	<b>54%</b> 3Q20 annualized	<b>55%</b> pro forma 3Q20 annualized	+100 basis points	

<sup>1</sup> Refer to the non-GAAP information section of this release for a discussion of this and other non-GAAP measures. Note: Organic revenue growth outlook refers to 3-5 year time frame assuming stable market backdrop.



### **Balance Sheet Considerations**

#### Established Track Record of De-Leveraging After Acquisitions



#### Nasdaq

#### **Financing Plans**

- Plan to finance through a combination of bonds, term loan, commercial paper and cash.
- Estimate average borrowing costs approximately 2.0% to 2.5% assuming current market conditions and rates.
- Expect to de-lever over time, consistent with our current investment grade ratings

#### **Credit Considerations**

- Strong track record of deleveraging after acquisitions
- Strong business model will continue to generate meaningful sustainable cash flow
- Adds to most visible and stable SaaS and ARR revenue streams

## Conclusion - Creating the World's Leading Financial Crime Fighting Network

Verafin is a leader in combating Money Laundering & Fraud

The combination of Nasdaq with Verafin creates a leader in Anti FinCrime

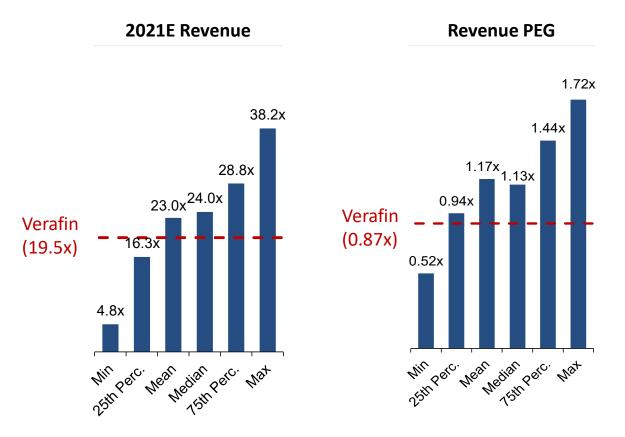
Catalyzes higher Nasdaq growth and raises our valuation potential

# Nasdaq VERAFîN





### U.S. Public Company SaaS Comparable Valuations





Note: Comparable company analysis includes CRWD, GDRX, DDOG, NET, ZS, DOCU, ZI, AVLR, COUP, NOW, DT, NCNO, PAYC, VEEV, BL, TEAM, PCTY, DCT, KXS, CSOD and QLYS. Source: FactSet as of 11/11/20.

### Disclaimers

#### **Forward-Looking Statements**

This communication contains forward-looking information related to Nasdaq, Verafin and the proposed acquisition of Verafin by Nasdaq that involves substantial risks, uncertainties and assumptions that could cause actual results to differ materially from those expressed or implied by such statements. When used in this communication, words such as "intends", "plans", "will", "believes," "expected," "projected" and similar expressions and any other statements that are not historical facts are intended to identify forward-looking statements. Forward-looking statements in this communication include, among other things, statements about the potential benefits of the proposed transaction. Nasdaq's plans, objectives, expectations and intentions, the financial condition, results of operations and business of Nasdaq or Verafin, and the expectad timing of closing of the proposed transaction. Risks and uncertainties include, among other things, risks related to the ability of Nasdaq to consummate the proposed transaction on a timely basis or at all; Nasdaq's ability to secure regulatory approvals on the terms expected, in a timely manner or at all; Nasdaq's ability to successfully integrate Verafin's operations; Nasdaq's ability to implement its plans, forecasts and other expectations with respect to Verafin's business after the completion of the transaction and realize expected synergies; the ability to realize the anticipated benefits of the proposed transaction, including the possibility that the expected benefits from the proposed transaction will not be realized or will not be realized within the expected time period; the impact of Verafin's business model on Nasdaq's ability to forecast revenue results; disruption from the transaction making it more difficult to maintain business and operational relationships; risks related to diverting management's attention from Nasdaq's ongoing business operations; the negative effects of the announcement or the consummation of the proposed transaction, future levels of Nasdaq's i

Further information on these and other risk and uncertainties relating to Nasdaq can be found in its reports filed on Forms 10-K, 10-Q and 8-K and in other filings Nasdaq makes with the SEC from time to time and available at www.sec.gov. These documents are also available under the Investor Relations section of Nasdaq's website at <u>ir.nasdaq.com</u>. The forward-looking statements included in this communication are made only as of the date hereof. Nasdaq and Verafin disclaim any obligation to update these forward-looking statements, except as required by law.



22

### Disclaimers

#### **Supplemental Information**

ARR for a given period is the annualized revenue of active contracts. ARR does not have any standardized definition and is therefore unlikely to be comparable to similarly titled measures presented by other companies. ARR should be viewed independently of revenue and deferred revenue and is not intended to be combined with or to replace either of those items. ARR is not a forecast and the active contracts at the end of a reporting period used in calculating ARR may or may not be extended or renewed by our customers.

#### **Non-GAAP Information**

This press release includes certain non-GAAP financial measures, including organic revenue growth, non-GAAP EPS, non-GAAP EBITDA and ROIC.

Nasdaq and Verafin believe that these non-GAAP measures provide useful information to management and investors regarding certain financial and business trends relating to Verafin's financial condition and results of operations. Nasdaq's and Verafin's managements use certain of these non-GAAP measures to compare Nasdaq's and Verafin's performance to that of prior periods for trend analyses and for budgeting and planning purposes. Nasdaq and Verafin believe presentation of these measures provides investors with greater transparency and supplemental data relating to financial condition and results of operations.

Nasdaq's organic growth calculation methodology normally excludes acquired businesses from the measure until they have been part of Nasdaq for a full 12-month period. For purposes of providing the pro-forma impact of the Verafin acquisition, Verafin's forecasted results are included and the impact of purchase accounting write-down on deferred revenue is excluded in these measures.

These measures are not in accordance with, or an alternative to, U.S. GAAP, and may be different from non-GAAP measures used by other companies. In addition, other companies, including companies in our industry, may calculate such measures differently, which reduces its usefulness as a comparative measure. Investors should not rely on any single financial measure when evaluating these businesses. This information should be considered as supplemental in nature and is not meant as a substitute for operating results in accordance with U.S. GAAP.

A reconciliation of non-GAAP forward looking information to their corresponding GAAP measures cannot be provided without unreasonable efforts due to the inherent difficulty in quantifying certain amounts due to a variety of factors, including the unpredictability in the movement in foreign currency rates, Nasdaq's effective tax rate as well as future charges or reversals outside of the normal course of business.

